

Monitoring, Evaluation, and Reporting Indicator Reference Guide



MER 2.0 (Version 2.5) September 2020

THIS PAGE IS INTENTIONALLY LEFT BLANK.

Table of Contents

Table of Contents	
Tables & Figures	
Abbreviations	
Acknowledgments	
Overview	
Person-Centered Monitoring	
MER Reporting Requirements	
Disaggregated Monitoring	12
Location:	
Age:	
Sex:	
Key Populations:	
Priority Populations:	
Types of PEPFAR Support:	
Disaggregation Types:	
Conditional Disaggregations:	
Optional Disaggregations:	
PEPFAR Support to Communities and Sites	
DSD:	
TA-SDI:	
Support in Centrally Supported Areas:	
Age Disaggregations:	
Host Country National Program	
Host Country Targets	
Host Country Results	
Reporting MER Results in DATIM	
Routine Data Cleaning & Completeness Checks	
Data Entry and Review Process Overview	
Implementing Partner Review Process	
Agency Review Process	
Interagency Review Process	
Data Review Completeness Tools	19
MER Data Cleaning and Completeness Review Favorites	
Auto-Population of HTS_TST Modalities:	
Auto-Sum Numerators and Denominators:	
MER Indicator Narratives	
Guiding Narrative Questions	
Implementing Mechanism (IM) Indicator Narratives	
USG Technical Area Indicator Narratives	
Host Country Indicator Targets & Results Narratives	
Justification NarrativeSource Narrative	
Initiative-Specific Narratives	
Calculated Indicators	
Data Quality	
Standardized Health Data Exchanges & Surveillance Systems	
Commitment to data transparency	
Key Updates and Changes: MER 2.4 to MER 2.5	
Indicator Trainings:	
New Indicators:	25

New Disaggregations:	25
Changes in Reporting Frequency:	
Modifications to Existing Disaggregations	25
Retired Indicators	25
Indicator Definition Clarifications	26
Language Changes	26
Central Support:	26
How to read a PEPFAR indicator reference sheet	
PREVENTION & SUPPORT INDICATORS	
AGYW_PREV	
FPINT_SITE	
GEND_GBV	
KP_MAT	
KP_PREV	
OVC_SERV	
PP_PREV	
PrEP_CURR	
PrEP_NEW	
TB_PREV	
VMMC_CIRC	
TESTING INDICATORS	
CXCA_SCRN (including CXCA_SCRN_POS) HTS INDEX	
HTS_INDEXHTS_RECENT	
HTS_SELF	
HTS_TST (including HTS_TST_POS)	
OVC HIVSTAT	
PMTCT EID	
PMTCT FO	
PMTCT HEI POS	
PMTCT_STAT (including PMTCT_STAT_POS)	
TB STAT (including TB STAT POS)	
TREATMENT INDICATORS	
CXCA_TX	
PMTCT_ART	
TB ART	
TX_CURR	142
TX_ML	146
TX_NEW	151
TX_RTT	154
TX_TB	157
VIRAL SUPPRESSION INDICATORS	160
TX_PVLS	161
HEALTH SYSTEMS INDICATORS	
EMR_SITE	
HRH_PRE	
LAB_PTCQI	
SC_ARVDISP	
SC CURR	185

HOST COUNTRY INDICATORS	
DIAGNOSED_NAT	189
TX_CURR_NAT	191
VL_SUPPRESSION_NAT	193
PMTCT_STAT_NAT	195
PMTCT_ART_NAT	197
VMMC CIRC NAT	
VMMC TOTALCIRC NAT	
HRH_STAFF_NAT	
KP_MAT_NAT	
MONITORING SPECIAL INITIATIVES	
DREAMS	
Faith and Community Initiative	
MenStar	
Key Populations Investment Fund (KPIF)	
Cervical Cancer Screening and Treatment	
APPENDICES	
Appendix A: Key Populations Classification Document	
Appendix B: Calculated Indicators Reference Table	
Appendix C: DQA of National and Partner HIV Treatment and Patient Monitoring Systems	
Appendix D: Site and SNU Attributes and Epidemiologic Estimates	
Appendix E: Illustrative eligible services for Active OVC beneficiaries (children and caregivers)	
Appendix F: Global OVC Graduation Benchmarks Matrix	
Appendix G: HRH Inventory	
Appendix G. Filt Filt Wentory	
Appendix I: Proposed HIV-Specific Short Cause of Death List	
Appendix J: Visual Representation of TX_CURR, TX_ML, TX_NEW, and TX_RTT	241
Tables & Figures	
Figure 1: PEPFAR Monitoring: Getting from Process to Impact	9
Figure 2: Patient-Centered Monitoring in PEPFAR	
Figure 3: Potential treatment client loss in one PEPFAR program from 2018-2019	
Figure 4: Indicator reporting frequency and the PEPFAR fiscal year	
Table 1: Evolution of PEPFAR Finer Age Bands for Results Reporting	
Table 2: Host Country indicators by reporting level, targets, and results	
Figure 5. MER data flow from the site to country level	
Figure 7. MER result and target review favorites in DATIM	
Figure 8. Naming convention for MER result and target review favorites in DATIM	
Figure 9: Auto-Population of HTS_TST from Associated Indicators	
Figure 10: Calculated indicator examples	
Table 3: Indicator Summary Table	
Table 4: Frequency of Reporting Table	30
Figure 11: PEPFAR MER Indicators Infographic	31

Abbreviations

ART antiretroviral therapy

ARV antiretroviral BF breastfeeding

CBS case-based surveillance

COD cause of death

COP PEPFAR Country Operational Plan
CQI continuous quality improvement
CRVS civil registration and vital statistics

CXCA cervical cancer

DATIM Data for Accountability, Transparency, and Impact

DQA data quality assessment

DREAMS Determined, Resilient, Empowered, AIDS-free, Mentored, and Safe

DSD direct service delivery

EID early infant diagnosis

EMR electronic medical record

FBO faith-based organization

FCI Faith and Community Initiative

FSW female sex worker

FY fiscal year

GAM UNAIDS Global AIDS Monitoring

GBV gender-based violence
HCW health care worker
HEI HIV-exposed infant
HIVST HIV self-testing

HRH human resources for health

HTS HIV testing services

IIT interruption in treatment

IM implementing mechanism

IP implementing partner

L&D labor and delivery
LTFU lost to follow-up
KP key populations

KPIF Key Populations Investment Fund MAT medication-assisted treatment

MER monitoring, evaluation, and reporting indicators

MMD multi-month dispensing

MOH Ministry of Health

MSM men who have sex with men
OVC orphans and vulnerable children

PEP post-exposure prophylaxis

PEPFAR United States President's Emergency Plan for AIDS Relief

PHIA Public Health Impact Assessment

PITC provider-initiated testing and counseling

PLHIV people living with HIV

PMTCT prevention of mother-to-child transmission

POART PEPFAR Oversight and Accountability Response Team

POCT point-of-care testing PP priority populations

PrEP pre-exposure prophylaxis

PT proficiency testing

PVLS patient viral load suppression

PWID people who inject drugs
SID sustainability index
SI strategic information

SIMS site improvement through monitoring systems

STI sexually transmitted infection

TA-SDI technical assistance for service delivery improvement

TB tuberculosis

TG transgender people

TX treatment

UNAIDS Joint United Nations Programme on HIV/AIDS

USG United States Government

VL viral load

VLS viral load suppression

VMMC voluntary medical male circumcision

WHO World Health Organization

Acknowledgments

MER Indicator Refresh Headquarters Team: Pooja Vinayak (S/GAC), Maria Au (USAID), Laura Foradori (HRSA), Heather Iufer (DOD), Anuli Nwaohiri (CDC), Kimi Sato (Peace Corps), Nadia Solehdin (CDC), Eileen Wong (S/GAC)

MER Indicator Refresh Field Committee: Abdulmalik Abubakar (USAID: Nigeria), Patrick Amanzi (USAID: Zambia), Brittney Baack (CDC: Malawi), Mavis Boateng (USAID: South Africa), Martine Chase (CDC: Western Hemisphere), Ramadhani Gongo (CDC: Tanzania), Todd Koppenhaver (USAID: Tanzania), Anthony Muganza (Peace Corps: Namibia), Ghislain Mumbari (DOD: Cameroon), Mduduzi Ndlovu (CDC: South Africa), Joseph Nondi (DOD: Tanzania), Ifeanyi Okoye (DOD: Nigeria), Leigh Tally (CDC: Zambia), Trung Vu Dang (USAID: Vietnam)

Indicator Leads and Training Content Development Team: Shabeen Ally, Teeb Al-Samarrai, Gretchen Bachman, Joseph Sean Cavanaugh, Jennifer Cole, Caroline Cooney, Sarah Dominis, Meaghan Douglas, Erin Eckstein, Katy Godfrey, Sara Klucking, Lenny Kosicki, Ashley Lima, Erin Rottinghaus, Ed Vallejo, Vamsi Vasireddy, Heather Watts, Gabrielle White

Headquarters Subject Matter Experts: Thank you to the many SMEs that contributed their time and expertise into developing and refining the MER indicators.

Overview

PEPFAR's focus on optimizing impact is a driving force behind global efforts to reach HIV epidemic control. PEPFAR is partnering with the international community to accelerate towards the UNAIDS 95-95-95 global goals: 95 percent of people living with HIV know their HIV status, 95 percent of people who know their HIV status are accessing treatment, and 95 percent of people on treatment have suppressed viral loads. Progress towards epidemic control will be successfully measured, in part, through an effective strategic information framework that not only monitors program outputs, but also key outcomes and programmatic impact.

Figure 1: PEPFAR Monitoring: Getting from Process to Impact



Given the global HIV progress over the past decade, planning, monitoring and resource allocation must occur at the subnational, community, and site levels in order to achieve the greatest impact. Collection and use of disaggregated data that characterizes the populations (e.g., age, sex, key or priority populations, etc.) served in the lowest geographic areas where HIV services are being provided is critical in understanding current program performance and planning for future performance. Overlaying that data with the partners that are supporting the implementation of HIV services can also help us to understand the fidelity with which programmatic interventions are being taken to scale within those specific populations and geographic regions.

The objectives of the MER guidance document are to streamline and prioritize indicators for PEPFAR programs; however, MER indicators are not an exhaustive list of all metrics that should be monitored by PEPFAR programs and host country government. PEPFAR programs should continually monitor and assess any acute programmatic issues and collect additional data to inform program improvement.

PEPFAR reviews MER indicators on an annual basis to ensure:

- indicators align with the programs planned for implementation and the expectations for both program monitoring and partner management practices;
- indicators reflect any new PEPFAR initiatives and/or emerging programmatic areas;
- indicators align with multilaterals and partner governments to avoid duplication of data collection, where possible;
- continuous alignment within PEPFAR data streams (e.g., SIMS, expenditure reporting, SID etc.).;
- that redundancies are reduced between indicators; and
- that the MER guidance and training materials reinforce the relationships within and between indicators;

PERSON-CENTERED MONITORING

The MER strives to drive program monitoring to a more patient-centered approach. Per the 2017 <u>WHO</u> <u>Consolidated Guidelines on Person-Centered HIV Patient Monitoring and Case Surveillance</u>, person-centered monitoring refers to a shift from monitoring measuring services (e.g., the number of HIV tests or people on

treatment) to monitoring people at the center of their access to linked HIV and health services. In essence, this marks a shift to better support the clients accessing services by focusing more on their individual health outcomes.

PEPFAR's commitment to person-centered monitoring is evidenced throughout this guidance document through:

- Indicators (i.e., HTS_RECENT) that allow programs to better understand clusters of recently-infected patients and spur programmatic action in order to intervene to stop active infections (i.e., through interventions such as index testing services and test & start).
- Outcome-focused cascade analyses (e.g., index testing, prevention).
- Further modernizations to treatment indicators to continue to understand ART patient outcomes and continuity of treatment in the era of differentiated care (i.e., TX ML, TX RTT).
- A continued commitment to ensure data disaggregation by standard five-year age bands in order to further enhance programmatic focus on strengthening patient-level monitoring systems.
- Ensuring COP-funding for health information systems projects is impactful and supports: (1) interoperability between systems; (2) the adoption of standardized disaggregations; (3) shifts away from paper-based to electronic reporting; and (4) the adoption or expansion of HIV surveillance systems for public health response.

Person-centered monitoring and care is best practice in serving both the needs of the patient and the goals of reaching epidemic control program more broadly. To reach epidemic control, all people living with HIV (PLHIV) must be identified, linked immediately to treatment, and have continuity of treatment to achieve viral suppression. If PLHIV do not have continuity of treatment, they are at risk of continued transmission and costly interventions are needed to track them.

Both the PEPFAR MER Guidance and the 2020 WHO Consolidated HIV Strategic Information Guidelines underscore the importance of tracing patients whose treatment has been interrupted. PEPFAR defines interruption in treatment (IIT) as no clinical contact for 28 days after the last scheduled appointment or expected clinical contact. This is equivalent to the WHO concept of loss to follow up (LTFU). The use of the 28-day standard for IIT and LTFU is critical to promote timely identification of patient outcomes among patients known to have missed clinical visits or drug pickups. Serious and repeated attempts should be made to reengage any such patients and return them to treatment. Interruptions in antiretroviral treatment can cause viral load to rebound in as little as one to two weeks in HIV+ patients that were previously suppressed on ART therapy. The longer a patient remains off treatment, the greater the likelihood that their viral load will rebound to a point of no longer being undetectable.

Because undetectable viral load means that patients cannot onward transmit HIV (U=U), it is important to get patients back on treatment not only for their own health, but for the health of others in the community. Expeditious action in defaulter tracing to bring clients back to treatment well before their viral load has the opportunity to rebound is a key example of how patient centered monitoring ensures the best outcome for both the patient and towards our shared goal of epidemic control. However, some countries are struggling to maintain gains towards epidemic control because of the inability to provide continuity on treatment for patients. Providing services in a manner that keeps people on life-long ART is fundamentally the way HIV services should be planned for and delivered.

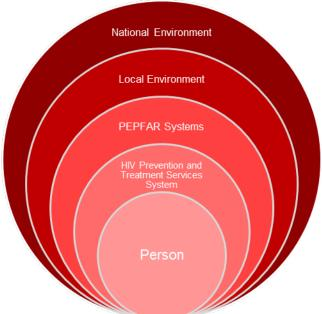
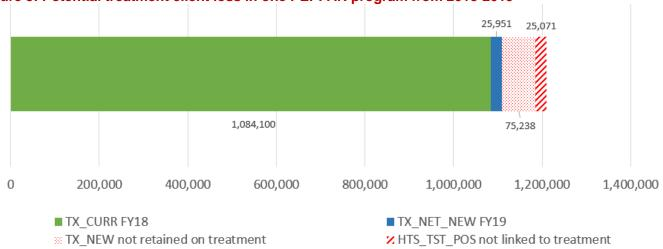


Figure 2: Patient-Centered Monitoring in PEPFAR

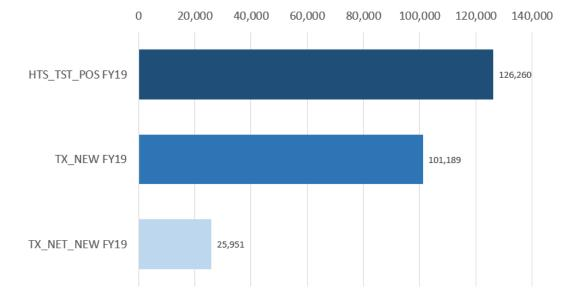
Figure 3 below is an illustrative example of client loss in one PEPFAR program from FY 2018 Q4 to FY 2019 Q3. While the program reports an annual TX_NEW result of 101,189 and an annual TX_CURR result of 1,110,051, there is only a reported net new on treatment of 25,951. This means that roughly 75,238 patients from the total treatment cohort did not remain on treatment due to continuity of treatment issues, data quality issues, etc.

Furthermore, 25,071 patients tested positive for HIV and were not linked to treatment. Even with the understanding that this analysis is based on aggregate data, these numbers symbolize programmatic failures in linkage and continuity of treatment that require immediate programmatic action.

Figure 3: Potential treatment client loss in one PEPFAR program from 2018-2019



Name	Calculation	Value
TX_CURR FY18	TX_CURR FY18 Q4	1,084,100
TX_NET_NEW FY19	TX_CURR FY19 Q3 - TX_CURR FY18 Q4	25,951
TX_NEW with no continuity of treatment	TX_NEW FY19 - TX_NET_NEW	75,238
HTS_TST_POS not linked to treatment	HTS_TST_POS FY19 - TX_NEW FY19	25,071



Name	Value
HTS_TST_POS FY19	126,260
TX_NEW FY19	101,189
TX_NET_NEW FY19	25,951

MER REPORTING REQUIREMENTS

Quarterly program results document site-level achievements realized in each quarter of the U.S. government fiscal year (October 1 – September 30). MER data is due on a standard cycle approximately 45 days after each reporting period ends. Refer to the <u>PEPFAR Data Calendar</u> for key deadlines and data cleaning dates.

PEPFAR MER indicators vary in periodicity of reporting. Different indicators reflect different time periods for services being provided. Quarterly indicators are those indicators focused primarily on the clinical cascade: HIV case finding, diagnosis, linkage, treatment, continuity of treatment, and viral load suppression. Semi-annual indicators are those focused primarily on HIV prevention and supply chain monitoring. Annual indicators are those focused primarily on health systems and host country reporting.

Figure 4: Indicator reporting frequency and the PEPFAR fiscal year







Based on programmatic gaps in case finding, linkages, index testing scale-up, and continuity of treatment some indicators such as HTS_TST, HTS_TST_POS, HTS_RECENT, HTS_INDEX, TX_ML, TX_RTT, TX_NEW, and linkages should be monitored by PEPFAR programs more frequently (e.g., weekly) than what is required in the MER. Moving to real-time (or near real-time) monitoring of key indicators helps to ensure that rapid actions are taken to course correct areas of underperformance well before the next POART.

Please contact SGAC_SI@state.gov with any additional questions about the MER-related reporting requirements.

DISAGGREGATED MONITORING

Disaggregation of data is key to understanding if PEPFAR-supported services are reaching the intended beneficiaries and locations. Triangulation of routine program data with underlying geographic, demographic, and epidemiologic data is fundamental to PEPFAR planning, monitoring, and reporting processes. To ensure that no one in need of services is being left behind, PEPFAR requires the routine disaggregation of data by the following categories, where applicable:

Location: PEPFAR clinical indicators are disaggregated to the facility-level. Where services are provided in the community, data are reported at an intermediate community-level (e.g., ward, sub-district, or district). PEPFAR analyses for planning and support focus on the subnational level (e.g., district).

Age: In order to advance the standardization of patient monitoring and routine health information systems, PEPFAR requires standardized reporting by five-year age bands. PEPFAR programs are required to report on the following standard age groups: <1, 1-4, 5-9, 10-14, 15-19, 20-24, 25-29, 30-34, 35-39, 40-44, 45-49, and 50+. It is recommended that country teams review data on life expectancy and new infections to determine if it makes sense for your country to extend in-country and/or national reporting systems beyond the 50+ age band threshold.

Sex: PEPFAR Indicators are disaggregated by biological sex (male or female), where applicable.

Key Populations: Reporting of key population disaggregations will be required beginning in FY 2020 for settings where it is safe to collect this data. Both clinical and key population-specific partners should complete these disaggregations, but only if it is safe to maintain these files and report. The first priority of data collection and reporting of program data for key populations must be to DO NO HARM! These data must be managed confidentially to ensure the identities of individuals are protected and to prevent further stigma and discrimination of key populations.

The key populations disaggregations for clinical indicators are as follows: people who inject drugs, men who have sex with men, transgender people, female sex workers, and people in prison and other closed settings.

Key populations disaggregations are included for the following indicators: KP_PREV, HTS_TST, HTS_RECENT, HTS_SELF, PrEP_NEW, PrEP_CURR, TX_NEW, TX_CURR, TX_RTT, and TX_PVLS. However, it is important to note that an individual's inclusion in some key populations is subject to change over time (e.g., an individual may engage in sex work or inject drugs for specific periods in their life) and should be assessed at each clinical encounter to ensure accurate reporting of these disaggregations on indicators such as TX_CURR.

The PEPFAR key populations reporting guidance is designed to avoid double-counting and ensure that the KP data reported can be meaningfully interpreted. Despite persons potentially falling into more than one KP disaggregate (e.g., an FSW who injects drugs, MSM that is currently incarcerated), implementing partners should be instructed to **report an individual in only one KP category** with which s/he is most identified. This guidance applies to all key populations-associated indicators. Refer to the key populations classification document found in Appendix A for additional information on how to assess the needs of key populations client.

Priority Populations: PP_PREV includes a series of optional priority population types for reporting. Please note that although reporting of the priority populations disaggregation is optional – it is highly recommended.

Types of PEPFAR Support: To understand the level of support and the type of investments being provided, data are disaggregated by either direct service delivery (DSD) or technical assistance for service delivery improvement (TA-SDI). More information on these categories is provided in the section below.

DISAGGREGATION TYPES:

There are three categories of MER indicator disaggregations, which can be seen in the indicator reference sheets and the DATIM data entry screens.

Required Disaggregations: Required indicates that this indicator disaggregate is required for all countries that have programming for this area. This means that if the country supports a program area, defined by budget and targets set during the COP process, then it is required to report results.

Conditional Disaggregations: Conditional disaggregates include those for which some additional condition must be fulfilled. There are two main types of conditional indicator disaggregations:

- a. Disaggregations for those programs that have received initiative-specific funds for special programming such as DREAMS. There is also one full indicator, AGYW_PREV, that is conditional and based on DREAMS funding.
- b. Disaggregations for which field teams have received permission or a waiver from their PEPFAR Program Manager to report on, such as reporting on the coarse age disaggregations instead of the finer age disaggregations. In this case reporting is considered conditional based on written approval from OGAC.

Optional Disaggregations: Optional disaggregates should be completed by those for which the indicator is useful to determine the success of their program (e.g., priority population disaggregations in PP_PREV).

PEPFAR SUPPORT TO COMMUNITIES AND SITES

Completing the fourth full year of quarterly site-level monitoring by all PEPFAR implementing agencies and partners has provided granular data that demonstrate important differences in patient outcomes and site performance. These results should be used to prioritize resources, staff, and interventions among sites to determine the appropriate extent of support and monitoring needed based on site-level outputs and quality outcomes.

There are three categories of PEPFAR support that correspond to attained, scale-up, sustained and centrally supported areas. In areas where PEPFAR is supporting attained, scale-up, and sustained services the type of support should be categorized as Direct Service Delivery (DSD) or Technical Assistance-Service Delivery Improvement (TA-SDI).

In areas where PEPFAR is not providing support at the site level but is providing financial support at the national or subnational levels, then this support should be characterized as Central Support (CS). DSD and TA-SDI include all sites receiving one or more PEPFAR-supported visits during the year. Importantly, site-level quarterly results and SIMS data should be analyzed and used to determine the number of program support visits needed each year to optimize the quality of HIV/AIDS services and impact. PEPFAR teams should work with implementing partners to ensure that programmatic data (including MER and SIMS results) are being used in this way. The key is to ensure that PEPFAR-supported sites receive the appropriate number of technical assistance visits based on their performance. Refer to the "PEPFAR-support definition" section within each indicator reference sheet for indicator-specific DSD and TA-SDI descriptions.

DSD: Individuals will be counted as receiving direct service delivery support from PEPFAR when BOTH of the conditions below are met: **Provision of key staff or commodities AND support to improve the quality of services through site visits** as often as deemed necessary by the partner and country team.

TA-SDI: Individuals will be counted as supported through TA-SDI when the point of service delivery receives support from PEPFAR that meets **the second criterion ONLY: support to improve the quality of services through site visits** as often as deemed necessary by the partner and country team.

1. PEPFAR is directly interacting with the patient or beneficiary in response to their health (physical, psychological, etc.) care needs by providing key staff and/or essential commodities for routine service delivery. Staff who are responsible for the completeness and quality of routine patient records (paper or electronic) can be counted here; however, staff who exclusively fulfill MOH and donor reporting requirements cannot be counted. Each indicator reference sheet includes a list of key staff and/or essential commodities that meet this condition.

AND/OR

 PEPFAR provides an established presence at and/or routinized support for those services at the point of service delivery. Each indicator reference sheet includes a list of activities that count toward support for service delivery improvement.

SUPPORT IN CENTRALLY SUPPORTED AREAS: In areas where PEPFAR is solely providing financial support at the national, regional or district level, site level support will be through annual visits. However, to support the host country government with quality monitoring, it is recommended that results reported through national health information systems should be jointly monitored with the government on a quarterly basis. SIMS visits may also be conducted at these sites if quality issues are identified.

Due to the financial investments PEPFAR provides at the above-service delivery area in centrally supported sites and SNUs, it is important that results be provided to ensure that quality assurance initiatives are having the intended impact. PEPFAR programs should be focused on supporting the national program in their respective country to achieve 90% ART coverage (i.e., 95-95-95) for PLHIV; therefore, it is extremely important to understand the services provided to PLHIV across the entire country.

While patient and beneficiary-support activities have transitioned to government or other support, PEPFAR continues to provide support for overarching activities, such as quality assurance and quality improvement (QA/QI) to ensure that patients continue to receive quality services. As such, PEPFAR will continue monitoring activities in centrally supported sites annually via the following indicators: HTS_TST, TX_CURR, TX_NEW, PMTCT_STAT, and PMTCT_ART. In FY21, PEPFAR will add TX_PVLS to the list of indicators used to monitor centrally supported sites.

Results in centrally supported areas should be reported once annually at Q4 each year. Site-level data in centrally-supported areas should be reported on the Central Support (CS) tab of the DATIM data entry screen for each of the six indicators required for centrally supported reporting: HTS_TST, TX_CURR, TX_NEW, TX_PVLS, PMTCT_STAT, and PMTCT_ART.

AGE DISAGGREGATIONS:

Required reporting on the five-year age bands was introduced in Q1 of FY 2019. Reporting on these age bands will continue in FY 2021. **Methods of extrapolating or estimating age disaggregated results data are not permitted.** If you have questions, contact your PEPFAR Program Manager and <u>SGAC_Sl@state.gov</u>. The table below describes the evolution of the standard, required age bands for PEPFAR reporting from FY 2015 through FY 2021. Note that there are some indicator-specific variations to these requirements.

Table 1: Evolution of PEPFAR Finer Age Bands for Results Reporting

Evolution of PEPFAR Finer Age Bands for Results Reporting								
FY 2015 -	- FY 2016	FY 2	2017	FY 2	FY 2018		FY 2019 – FY 2021	
Age Band	Sex	Age Band	Sex	Age Band	Sex	Age Band	Sex	
<1	M/F	<1	None	<1	None	<1	M/F	
1-4	M/F	1.0	None	1.0	None	1-4	M/F	
5-9	M/F	1-9	None 1	1-9	None	5-9	M/F	
10-14	M/F	10-14	M/F	10-14	M/F	10-14	M/F	
15-19	M/F	15-19	M/F	15-19	M/F	15-19	M/F	
20-24	M/F	20-24	M/F	20-24	M/F	20-24	M/F	
				25-29	M/F	25-29	M/F	
				30-34	M/F	30-34	M/F	
25-49	M/F	25-49 M/F	25-49	M/F	35-39	M/F	35-39	M/F
				40-49	M/F	40-44	M/F	
						45-49	M/F	
50+	M/F	50+	M/F	50+	M/F	50+	M/F	

HOST COUNTRY NATIONAL PROGRAM

PEPFAR works closely with host countries, particularly with Ministries of Health, to jointly monitor the HIV response. Monitoring the host country HIV response is critical to understanding both the achievements and the gaps at the subnational level and within specific populations. Host country data are used to inform PEPFAR programs and guide how PEPFAR resources are allocated. The key program areas for monitoring host country targets and results are: prevention of mother to child transmission programs, key populations, voluntary male medical circumcision and HIV diagnosis and treatment, including viral suppression.

Host country data are needed from both the national and subnational level. The subnational level is considered the organizational level in which the country team has prioritized their program (PSNU). Data on the host country national program is reported to PEPFAR for all subnational units, regardless of PEPFAR funding supporting these geographical areas; so that the total of the subnational results or targets should equal the total number of national results and targets.

Increasingly, individual-level surveillance data are critical to implement and used in conjunction with the MOH to capture data from recent infections to deaths.

At the host country national level, to sufficiently monitor its national response, the host country government's national set of indicators should include the minimum set of harmonized global indicators (UNAIDS Global AIDS Monitoring) and additional indicators that represent the needs of the country's program. The PEPFAR Country team should collaborate with the host country government and other stakeholders to make sure that PEPFAR reporting requirements are taken into consideration in the host country's national set. In constructing its own comprehensive set of requirements for monitoring the USG response in support of the host country national program, each PEPFAR country team will review all of the PEPFAR essential host country national indicators for applicability to the PEPFAR activities being conducted in the host country.

PEPFAR host country national and subnational level indicators represent results obtained within the entire host country regardless of PEPFAR support. All PEPFAR countries should report host country results at Q4 each fiscal year.

Host country results are also reported at the site-level for a subset of indicators. The majority of these facility-level indicators will be reported through the PEPFAR-MOH data alignment process. In FY21, all PEPFAR operating units are expected to report through the PEPFAR-MOH data alignment on an annual basis for the following indicators: HTS_TST, TX_CURR, TX_NEW, PMTCT_STAT, PMTCT_ART, and TB_PREV.

HOST COUNTRY TARGETS

Targets for the host country national and subnational indicators should be reported into DATIM during COP. Developing targets for the next year at the national and subnational levels is an important step in understanding the national program and determining geographic investments (including host country, The Global Fund and other donors). When PEPFAR better understands the target setting process of the national program, then it is better placed to support the program and to fill necessary impactful programmatic gaps. Please describe the target setting process that the host country employs in the narratives and partnering donors. The national targets should cover the next calendar or fiscal year; the timeframe should be indicated in the narratives.

HOST COUNTRY RESULTS

At Q4 of the USG fiscal year, results from the host country systems should be reported up until the most recent month of collection and include 12 months of data. These may not align with the USG fiscal year end results. These data should be collected continuously at the subnational level. Data should be in line with GARPR and UNAIDS reported data, where available, although they may differ due to different reporting periods. In the narratives, please indicate what months the data include (e.g., October 2018-September 2019; or July 2018 to June 2019). Results should be consistently reported on the same time period to be able to monitor trends over time.

Table 2: Host Country indicators by reporting level, targets, and results

Host Country indicators by reporting level, targets, and results					
Host Country Indicator	·	Reporting Level Results vs. Targets Requirements			
Indicator Name	National	National Subnational Facility Targets Resu			Results
DIAGNOSED	Х	Х			Х
HTS_TST			X		
TX_NEW			X		
TX_CURR	Х	X	X	X	X
TB_PREV			X		
VL_SUPPRESSION	Х	X		Х	X
PMTCT_STAT	X	X	X	X	X
PMTCT_ART	X	X	X	X	X
VMMC_CIRC	X	X		X	X
VMMC_TOTALCIRC	X X X X			X	
HRH_STAFF			X		Х
KP_MAT	X	X			X

Red X: Designates those indicators collected through the annual MOH data alignment process

REPORTING MER RESULTS IN DATIM

MER program results are reported in DATIM (Data for Accountability, Transparency, and Impact). Data are reported into DATIM by both implementing partners (IP) and USG staff in country depending on the type of indicator. Please refer to the indicator-specific requirements in the MER for more details.

If you are an implementing partner or USG agency or HQ staff member that needs to access DATIM, visit the following link to request an account: https://register.datim.org/.

Results in DATIM are entered at the facility and community-levels in DATIM and aggregate up to the district, regional and national levels as shown in the data flow diagram below.

Figure 5. MER data flow from the site to country level

ROUTINE DATA CLEANING & COMPLETENESS CHECKS

PEPFAR programs are expected to have reviewed, cleaned, analyzed, and interpreted their program results data prior to submission of their results to headquarters. Country teams are expected to conduct routine data cleaning and completeness checks using the <u>Data Review Tool</u> before submitting results in DATIM.

There are several levels for data quality checks to be initiated by the responsible person at the site, implementing partner, PEPFAR country agency and interagency, and the headquarters levels. The data quality checks and review include both completeness and logic checks. Completeness checks begin at the site level with routine review of patient level data at the source of collection such as registers, EMRs or patient charts. These patient monitoring tools should be reviewed for entry completeness at each reporting period.

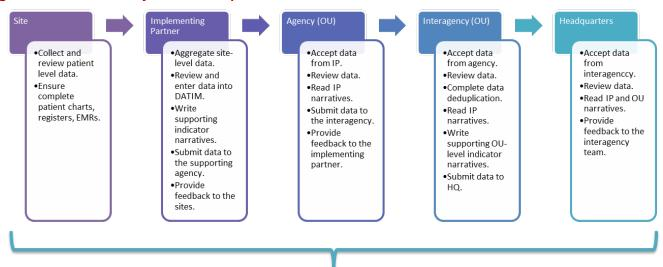
Once implementing partner staff have completed data entry for the reporting period, the IP should confirm the overall completeness of data by reviewing a set of DATIM "Favorites" that display MER indicators' "numerator" value and "denominator" values by disaggregation totals (e.g., total by age/sex, total by service delivery point/test result, total by age/sex/service type, etc.). An overview of DATIM completeness favorites and instructions on how to use them can be found below.

When USG agency staff "Accept" MER results data from IPs within DATIM, these same DATIM Favorites should be reviewed to verify data completeness; if any issues are identified, these should be flagged by the AOR/COR, Activity Manager, or SI point of contact and returned to the IP for corrections or revisions. A set of data validation and logic checks should also be carried out between indicators before data is submitted to Interagency.

DATA ENTRY AND REVIEW PROCESS OVERVIEW

The in-country review of data completeness is a shared responsibility across all stakeholders, including data entry and review by implementing partners, review by agency, and further review and de-duplication data at the Interagency level.

Figure 6. MER data entry and review process



Responsibility to ensure high quality, accurate data at every level!

Implementing Partner Review Process

- 1. Enter results data.
- 2. Review data for completeness and accuracy.
- 3. If data is complete and accurate, "Submit" data to agency via Data Approvals App.
- 4. If data is <u>incomplete</u>, but can be <u>justified</u>, "Submit" data to agency via Data Approvals App and explain any data completeness issues in indicator narrative.
- 5. If data is incomplete and not justified, return to Step 1

Once implementing partner staff have completed data entry for the reporting period, they should confirm the overall completeness of data by reviewing the DATIM favorites provided by the "MER Result & Target Review" DATIM dashboard that display MER indicators' "Numerator" value and "Denominator" value by disaggregation totals (e.g., total by age/sex, total by service delivery point/test result, total by age/sex/service type, etc.). If there are data completeness issues, the IP should work to address these problems or acknowledge data completeness limitations within the implementing mechanism indicator performance narrative.

Agency Review Process

- 1. "Accept" data from implementing partner via Data Approvals App.
- 2. Review data for completeness and accuracy.
- 3. If data is complete and accurate, "Submit" data to Interagency via Data Approvals App.
- 4. If data is <u>incomplete</u> but can be <u>justified</u>, "Submit" data to Interagency via Data Approvals App and refer to any data completeness issues identified by partners in the OU-level indicator narrative.
- 5. If data is <u>incomplete</u> and <u>not justified</u>, "Return" data to IP via Data Approvals App and email IP point of contact explaining any issues identified.

Interagency Review Process

- 1. "Accept" data from implementing agency via Data Approvals App.
- 2. Review data for completeness and accuracy.
- 3. Conduct data de-duplication as required across all IMs via the Data De-Duplication App
- 4. If data is complete, "Submit" data to Global via Data Approvals App

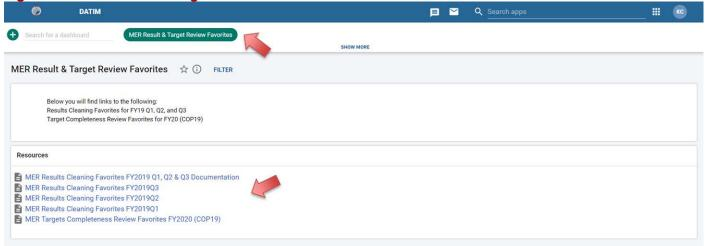
- 5. If data is <u>incomplete</u> but can be <u>justified</u>, "Submit" data to Global via Data Approvals App and refer to any data completeness issues in indicator narrative
- 6. If data is <u>incomplete</u> and <u>not justified</u>, "Return" data to agency via Data Approvals App and email agency point of contact explaining any issues identified

USG Interagency staff should review all submitted data using the DATIM Data Completeness Favorites prior to submission to headquarters; with three levels of accountability (IP, agency, interagency), it is expected that data completeness challenges should be identified, addressed, and/or explained as part of the USG technical area indicator narratives. If any data inconsistencies are identified and have not already been documented in the narrative, data must be sent back down to the agency and then to the IP level for the inconsistency to be either reconciled or, if irreconcilable, documented in the narrative.

DATA REVIEW COMPLETENESS TOOLS

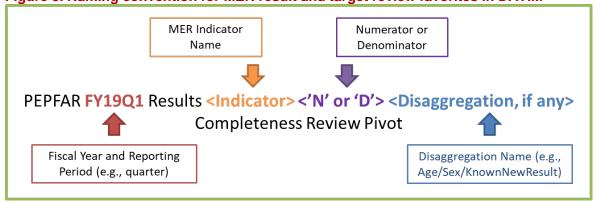
MER Data Cleaning and Completeness Review Favorites (or "Favorites") are saved data query outputs generated from live data within DATIM as submitted by implementing partners. S/GAC has created and shared a list of standard "favorites" globally to help DATIM users validate data for completeness and consistency of entry across their program. These reports emulate the MER data entry screens and allow all DATIM users to review the totals of MER indicators. If the totals are not equal to the users' expected result, users can look at the disaggregated data to see where a data error is present. These favorites are tagged to the "MER Result & Target Review Favorites" dashboard that is accessible to all DATIM users on the main landing page when a user logs into the system as seen in the screenshot below.

Figure 7. MER result and target review favorites in DATIM



In addition to their availability on the dashboard, the data cleaning favorites can also be found in DATIM's pivot table app. Each canned cleaning favorite uses the following naming convention:

Figure 8. Naming convention for MER result and target review favorites in DATIM



If an indicator is calculated by auto-summing other indicators and/or disaggregates, AUTO-SUM" will be present in the favorite's name (as seen underlined in the example for HTS_SELF found below). Also, for testing indicators, "Facility" or "Community" will appear after the fiscal year and reporting section of the favorite name to easily discern testing modalities.

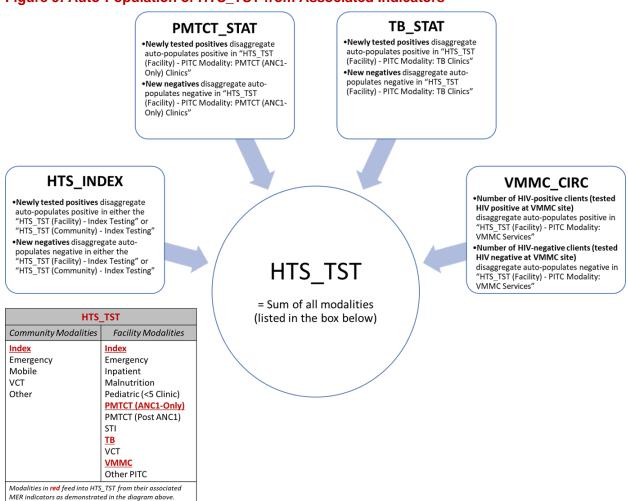
For example, the DATIM favorite to review the results for the distribution of HIV self-test kits (i.e., HTS_SELF) by age, sex, and test kit distribution method is named:

PEPFAR FY19Q1 Results HTS_SELF N <u>AUTO-SUM</u> Age/Sex/HIVSelfTest Directly Assisted/Unassisted Completeness Review Pivot

AUTO-POPULATION OF HTS TST MODALITIES:

The definitions for the PMTCT (ANC1), TB, VMMC, and index HIV testing services modalities have been aligned with their respective parent status indicators (i.e., PMTCT_STAT, TB_STAT, VMMC_CIRC, and HTS_INDEX). Results are no longer entered for these modalities through the HTS_TST indicator directly but are instead entered into the parent indicator and then auto-populated into HTS_TST in an effort to reduce data entry redundancy and reinforce the relationships between indicators. For example, results entered for TB_STAT newly tested positives will auto-populate into the TB modality for HTS_TST within DATIM. DATIM users will still see these modalities on the data entry screen but will no longer be able to enter data directly into the modalities. Once data is entered for the parent indicator, it will be copied into the relevant data entry form for the corresponding HTS modality. For further details, see the diagram below and review the HTS_TST reference sheet.

Figure 9: Auto-Population of HTS TST from Associated Indicators



AUTO-SUM NUMERATORS AND DENOMINATORS:

To reinforce data quality and reduce data entry, PEPFAR began auto-summing the top-level numerators and denominators for most indicators in FY 2019. This will continue in FY 2021. For example, the age/sex disaggregations for TX_CURR is summed to obtain the total numerator for TX_CURR. Implementing partners do not need to enter both a numerator and the age/sex disaggregations into DATIM as entering the age/sex disaggregations will auto-sum the numerator. In order to ensure completeness of reporting where age-related data is not collected fully, an option of 'unknown age' is included in all indicators. Note that an 'unknown sex' option is not available. Data must be collected by sex, at a minimum, in order to be reported in DATIM. If you have questions about this requirement, contact SGAC_SI@state.gov.

In each indicator reference sheet, within the disaggregations section, the disaggregate group that will be used to auto-sum the numerator or denominator is highlighted in **BOLD** text. Not all indicators will auto-sum.

MER INDICATOR NARRATIVES

Four types of narratives are required as part of quarterly data submissions: (1) IM level narratives, (2) technical area level narratives (3) host country results narratives, and (4) initiative-specific narratives. Specific requirements are defined for each type of narrative. In addition, guiding narrative questions were introduced for FY 2018 reporting to provide additional technical detail and continuity within the narratives submitted across PEPFAR countries.

GUIDING NARRATIVE QUESTIONS

Guiding narratives questions have been developed for each PEPFAR indicator to ensure that there is continuity in the technical information reported through the narratives and that this information will be most relevant to subject matter experts in triangulating the narrative data with the quantitative results.

Each indicator has 3-5 questions or prompts included within the indicator reference sheet that should guide **both implementing partners and USG technical area experts** in the development and framing of both the IM and technical area narratives – in addition to the narrative requirements provided in the paragraphs below.

IMPLEMENTING MECHANISM (IM) INDICATOR NARRATIVES

Narratives are required each quarter. These narratives are an opportunity to convey additional context to accompany the quantitative results. IM level narratives are required for each reported indicator and should:

- Respond to the guiding narrative questions defined in the indicator reference sheet, as applicable.
- Provide additional information related to specific data quality concerns or programmatic issues that may
 impact the assessment of partner performance. Indicate whether data quality assessments were
 conducted during the reporting period and the impact the assessment had on the results and program.
- If appropriate, reference specific site-level issues that were encountered during the reporting period that may prevent achievement of the IM target.
- Provide additional information that is useful for the interpretation of the results on an indicator-specific basis.
- Describe the nature of support the partner is providing that qualifies the results to be categorized as Direct Service Delivery (DSD) or Technical Assistance for Service Delivery Improvement (TA-SDI) in accordance with PEPFAR guidance.

USG TECHNICAL AREA INDICATOR NARRATIVES

Technical area level narratives summarize the PEPFAR OU's de-duplicated achievements against targets. These narratives should:

• Respond to the guiding narrative questions defined in the indicator reference sheet, as applicable.

- Provide additional information that would be useful for the interpretation of the results, including specific data quality concerns or programmatic issues that may impact the assessment of overall performance.
- Describe the nature of support the partners are providing that qualifies the results to be categorized as Direct Service Delivery (DSD) or Technical Assistance for Service Delivery Improvement (TA-SDI) in accordance with PEPFAR MER guidance.
- Describe the achievements in light of expected trajectories for the technical area.
- Provide information on data quality assessment (DQA) completion in the last 12 months.
- Address achievements by prioritization level and DSD and TA-SDI support. For example, is there an overlap between PEPFAR and the Global Fund in support for ART services?

HOST COUNTRY INDICATOR TARGETS & RESULTS NARRATIVES

National level indicator narratives provide an opportunity for teams to discuss the host country response beyond PEPFAR supported activities. For national indicators, both a justification and a source narrative are required for each indicator. Also take note that narratives for both National (_NAT) and Subnational (_SUBNAT) should be recorded in the NAT narrative section in DATIM.

Justification Narrative

- How does the national number relate to the PEPFAR number?
- What proportion of results does PEPFAR contribute to the national response?
- If the PEPFAR result is larger than the national number, this should be described in detail.
- Note the actual reporting time frame for entered data.

Source Narrative

- What is the source of these data?
- When were these data collected/calculated?

INITIATIVE-SPECIFIC NARRATIVES

Initiative-specific narratives provide an opportunity to better understand key investments and interventions as they relate to PEPFAR's special initiatives (e.g., DREAMS, Faith and Community Initiative, etc.). These narratives are collected in DATIM and country teams should respond to the initiative-specific prompts and guidance listed in the "Monitoring Special Initiatives" chapter.

CALCULATED INDICATORS

A calculated indicator is a MER indicator that is generated using values that were entered manually via DATIM. Calculated indicators facilitate analysis of MER data and reduce the chance for error introduced by manual calculations. **Three** types of calculated indicators are shown below. Please refer to Appendix B for a detailed list of calculated indicators and their corresponding calculations.

Type 1: Sum of disaggregates to Total Numerator

The "Total Numerator" value for each indicator is calculated from the sum of specific disaggregates within the indicator. This prevents discrepancies resulting from entering the total numerator and disaggregates separately.

Example:

TB STAT Total Numerator =

TB STAT Known Positives by age/sex

- + TB_STAT Newly Tested Positives by age/sex
- + TB_STAT New Negatives by age/sex

Type 2: Sum of disaggregates to new disaggregate

Often, there are specific groups of disaggregates that are reviewed on a routine basis. Rather than summing the disaggregates during each analysis, a calculated disaggregate is generated to facilitate the review. In this example, TB_STAT_POS is calculated to generate the total number of HIV-positive individuals documented as part of TB_STAT.

Example:

TB_STAT_POS =

- TB_STAT Known Positives by age/sex
- + TB_STAT Newly Tested Positives by age/sex

Type 3: Copying of data to new indicator

In many cases, data that is collected as part of one indicator is useful for analysis in another indicator. Rather than require that the same data be entered in multiple places, the data can be entered once and copied to other system-generated indicators. In this example, the number of HIV-positive TB cases is collected as part of TB_STAT, and used as the denominator for TB_ART. TB_ART (D) is not entered directly – it is generated automatically using values that were originally entered under TB_STAT.

Example:

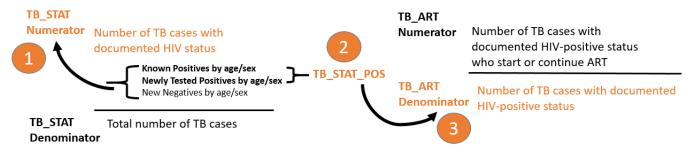
TB_ART Denominator = TB_STAT_POS =

TB_STAT Known Positives by age/sex

+ TB_STAT Newly Tested Positives by age/sex

Figure 10: Calculated indicator examples

Calculated indicators are shown in orange.



DATA QUALITY

Reliable data is the key to reaching the 95-95-95 goals. Measuring the success of PEPFAR's initiatives requires strong monitoring and evaluation (M&E) systems that can routinely produce high quality data. Efforts to ensure data quality, therefore, are not singular events occurring randomly. Rather, these processes need to become institutionalized as part of the entire data management cycle. Once achieved, data quality helps to ensure that limited resources are used effectively, progress toward established goals is accurately monitored, measured and reported, and decisions are based on strong evidence.

Over the past five years, efforts to ensure a data-driven approach to decision making has allowed global HIV programs to dramatically expand their results and impact in a budget-neutral environment. The combination of strengthened monitoring indicators, information regarding site and service delivery quality, site-specific program results, and a more detailed understanding of the geographic distribution of the burden of disease has allowed HIV programs to identify exactly where the HIV epidemic is occurring and where programs can maximize their impact in response.

Data quality has always been a focus of global HIV monitoring and reporting efforts. Specifically, all countries conducting programming supported by PEPFAR are expected to have a data quality strategy in place. For example, data quality assessments (DQAs) should be routinely conducted and action should be taken because of these DQAs. If errors are identified in data, these should be remediated at the point of service delivery as well as in the PEPFAR and host-country reporting systems as soon as possible.

More specifically, as many countries are approaching the UNAIDS 95-95-95 goals, it is more important than ever to understand exactly how many people living with HIV are receiving treatment. Furthermore, it is imperative that countries understand the treatment gaps remaining by location and population to ensure that all PLHIV have equitable access to treatment and are virally suppressed and that scarce resources are allocated

appropriately to areas with the greatest unmet need. As such, we are at a very important moment in the HIV response where accuracy of the data is essential in ensuring that programmatic decisions are made effectively. PEPFAR is committed to ensuring that the data collected through the MER is accurate and timely. It is essential to not only capture high-quality data, but to also continuously use and analyze the data to achieve maximum program impact. The only way to improve the data is to use the data.

Understanding the treatment gaps by location and populations means conducting DQAs by age and sex to correct discrepancies by population that exist in the TX_CURR numbers. Significant shifts in age and sex coverage levels can be observed when TX_CURR numbers are reset based on DQAs. For more information on data quality, please refer to "Data Quality Assessment of National and Partner HIV Treatment and Patient Monitoring Systems." The approved DQA protocol from this guidance can also be found in Appendix C.

STANDARDIZED HEALTH DATA EXCHANGES & SURVEILLANCE SYSTEMS

At present, the majority of PEPFAR countries are limited to programmatic aggregate data and periodic surveys to describe the HIV care continuum. With greater emphasis on patient-centered monitoring comes a need to understand patient-level data beyond the aggregate indicators.

HIV programmatic aggregate data are not fully de-duplicated (though within antiretroviral treatment programs many are) and do not provide data on the number of people living with HIV or accurate data for total persons diagnosed. Periodic surveys offer individual de-duplicated data, denominators, and the 95-95-95 cascade, but are cross-sectional (one point in time) and are expensive to conduct.

Standardized health data surveillance systems offer countries a mechanism to complement aggregate reporting systems and surveys with quality HIV data that emphasizes individual de-duplicated data to more accurately report the 95-95-95 cascade.

These surveillance systems, when comprehensive, emphasize case finding and case reporting of new diagnoses (including recent infections), identify if the newly diagnosed are linked to treatment, and provide disaggregation by age, sex, geography, and risk. This in turn can trigger a public health response to effectively intervene and make the necessary adjustments from a surveillance and programmatic perspective to prevent new cases as countries strive to achieve and sustain epidemic control. There are several paths countries can take to obtain standardized health data exchanges and surveillance systems that track individual patients with the removal of duplicates by key HIV sentinel events [first HIV positive diagnoses (by new and chronic infection), first CD4 count (after diagnosis), antiretroviral treatment (ART) initiation, first viral load test, viral suppression (follow up viral load tests), and death]. We describe two paths: (1) case-based surveillance (CBS) and (2) linkage of routine program data. Both approaches allow countries to monitor HIV cases longitudinally, providing real-time estimates of new diagnosis, treatment, and viral suppression by age, sex, and sub-national unit.

Many countries see the need and importance of standardized health data exchanges and surveillance systems but are not sure where to begin, what is needed, or do not have the requisite system attributes. For example, countries lack interoperability within their health systems infrastructure for data linkage between services to occur, methods to uniquely identify patients, and the important endpoint of mortality due to inadequate vital registration systems.

COMMITMENT TO DATA TRANSPARENCY

PEPFAR is committed to data transparency. Site (de-identified) and SNU-level results are posted each quarter for the public to view, download, and analyze through Panorama Spotlight.

For more in-depth analyses, partners and stakeholders external to PEPFAR may <u>request access</u> to data for additional PEPFAR data elements. For more specific information around data sharing in PEPFAR, please consult the PEPFAR Data Governance policy.

Key Updates and Changes: MER 2.4 to MER 2.5

Through the past several years of quarterly, site-level monitoring, PEPFAR programs have used data to improve implementation. Changes to the MER guidance highlight key program areas (e.g., index testing services) that should be taken to scale. Tables 3 and 4 and Figure 11 on the following pages highlight the key details for the MER indicators.

This guidance goes into effect with FY 2021 reporting with the first reporting on these indicators taking place in Q1 of FY 2021 for results that occurred from October 1 – December 31, 2020.

For changes prior to version 2.4, refer to the MER guidance from previous years.

INDICATOR TRAININGS:

Indicator training videos and content have been created by PEPFAR HQ technical area experts and uploaded on the <u>MER DATIM support page</u>. There is a training available for each technical area (e.g., TB, Treatment, HTS, etc.). Please note that the MER training videos are available to **both USG and implementing partner staff with access to DATIM**.

Data entry screens reflecting the changes outlined in this guidance document are under development. Once finalized, screenshots will be captured on the DATIM support site at the following link: https://datim.zendesk.com/hc/en-us/articles/360001143166-DATIM-Data-Entry-Form-Screen-Shot-Repository.

NEW INDICATORS:

There are no new indicators for MER 2.5.

NEW DISAGGREGATIONS:

OVC_SERV: OVC_SERV has been restructured to distinguish between beneficiaries in the three OVC_SERV program models: OVC Comprehensive, DREAMS, and OVC Preventive. The OVC Comprehensive disaggregate is reported by program participation status, age/sex, Exited or Transferred, and a new disaggregate to distinguish between OVC child beneficiaries aged 18-20 years and caregivers aged 18+. The DREAMS and OVC Preventive disaggregates are reported by age/sex.

CHANGES IN REPORTING FREQUENCY:

See Table 4 for more details on indicator reporting frequency.

PrEP_NEW: The reporting frequency moves from semi-annually to quarterly in FY21.

PrEP CURR: The reporting frequency moves from semi-annually to quarterly in FY21.

GEND_GBV: The reporting frequency moves from annually to semi-annually in FY21.

MODIFICATIONS TO EXISTING DISAGGREGATIONS

KP_PREV: In order to standardize KP disaggregations across the clinical cascade indicators, KP_PREV disaggregations were updated to: FSW, MSM, PWID, TG, and People in prisons and other closed settings. The disaggregations of TG SW, TG non-SW, MSM SW, MSM non-SW, PWID male, and PWID female were retired.

RETIRED INDICATORS

HRH_CURR: Starting in FY21, HRH_CURR will be retired. HRH Data will be collected via the HRH Inventory. Data collection through the HRH Inventory, along with more robust analysis and programmatic action, will allow PEPFAR to better capture the scope and nature of its staffing investments in order to optimize health worker utilization to advance epidemic control and inform sustainability planning once epidemic control is achieved. See Appendix G for additional information.

INDICATOR DEFINITION CLARIFICATIONS

OVC_HIVSTAT: Clarifying language was added to state that the denominator of OVC_HIVSTAT will be auto-calculated from the OVC_SERV "OVC Comprehensive" disaggregate. Only beneficiaries enrolled in the OVC Comprehensive program should be reported in OVC HIVSTAT.

TX_RTT: Language was added to TX_RTT to state that patients reported in TX_RTT must have been experienced an interruption in treatment during any previous reporting period, successfully restarted ARVs within the current reporting period, and remained on treatment until the end of the reporting period.

TX_ML: Clarifying language was added to outline the relationship between TX_ML and TX_RTT.

LANGUAGE CHANGES

The following changes were made in order use patient-centered language:

Retention was changed to "continuity of treatment".

Lost to Follow-Up (LTFU) was changed to "interruption in treatment". Interruption in treatment (IIT) is defined as no clinical contact or ARV drug pickup for greater than 28 days since the last expected contact.

CENTRAL SUPPORT:

Financial support at the national or subnational level in areas where PEPFAR is not providing support at the site level is characterized as Central Support. Starting in FY21, PEPFAR Central Support will be collected as third support type, separate from DSD and TA. TX_PVLS will be added to the list of Central Support indicators. Central Support data will continue to be reported annually. For additional information, please refer to the section on PEPFAR Support to Communities and Sites.

Table 3: Indicator Summary Table

Indicator Code	Indicator Group	Indicator Description	Reporting	Changes
			Frequency	for FY21
<u>AGYW_PREV</u>	Prevention	Percentage of adolescent girls and young women (AGYW) that completed at least the DREAMS primary package of evidence-based services/interventions.	Semi-Annual	
CXCA_SCRN	Testing	Percentage of HIV-positive women on ART screened for cervical cancer	Semi-Annual	
CXCA_TX	Treatment	Percentage of cervical cancer screen-positive women who are HIV-positive and on ART eligible for cryotherapy, thermocoagulation or LEEP who received cryotherapy, thermocoagulation or LEEP	Semi-Annual	
EMR_SITE	Health Systems	Number of PEPFAR-supported facilities that have an electronic medical record (EMR) system within the following service delivery areas: HIV Testing Services, Care & Treatment, Antenatal or Maternity Services, Early Infant Diagnosis or Under Five Clinic, or TB/HIV Services	Annual	
FPINT_SITE	Prevention	Number of HIV service delivery points (SDP) at a site supported by PEPFAR that are providing integrated voluntary family planning (FP) services	Annual	
GEND GBV	Prevention	Number of people receiving post-gender-based violence (GBV) clinical care based on the minimum package	Semi-Annual	Х
<u>HRH_PRE</u>	Health Systems	Number of new health workers who graduated from a pre-service training institution or program as a result of PEPFAR-supported strengthening efforts, within the reporting period, by select cadre	Annual	
HTS_INDEX	Testing	Number of individuals who were identified and tested using Index testing services and received their results	Quarterly	
HTS RECENT	Testing	Number of newly diagnosed HIV-positive persons who received testing for recent infection with a documented result during the reporting period	Quarterly	
HTS_SELF	Testing	Number of individual HIV self-test kits distributed	Quarterly	
HTS_TST	Testing	Number of individuals who received HIV Testing Services (HTS) and received their test results	Quarterly	
KP MAT	Prevention	Number of people who inject drugs (PWID) on medication-assisted therapy (MAT) for at least 6 months	Annual	
KP PREV	Prevention	Number of key populations reached with individual and/or small group-level HIV prevention interventions designed for the target population	Semi-Annual	Х

LAB_PTCQI	Health Systems	Number of PEPFAR-supported laboratory-based testing and/or Point-of-Care Testing (POCT) sites engaged in continuous quality Improvement (CQI) and proficiency testing (PT) activities.	Annual	
OVC_HIVSTAT	Testing	Percentage of orphans and vulnerable children (<18 years old) enrolled in the OVC Comprehensive program with HIV status reported to implementing partner.	Semi-Annual	X
OVC SERV	Prevention	Number of beneficiaries served by PEPFAR OVC programs for children and families affected by HIV	Semi-Annual	Х
PMTCT_ART	Treatment	Percentage of HIV-positive pregnant women who received ART to reduce the risk of mother-to-child-transmission (MTCT) during pregnancy	Quarterly	
PMTCT_EID	Testing	Percentage of infants born to HIV-positive women who received a first virologic HIV test (sample collected) by 12 months of age	Quarterly	
PMTCT_FO	Testing	Percentage of final outcomes among HIV exposed infants registered in a birth cohort	Annual	
PMTCT_HEI_POS	Testing	Number of HIV-infected infants identified in the reporting period, whose diagnostic sample was collected by 12 months of age.	Quarterly	
PMTCT_STAT	Testing	Percentage of pregnant women with known HIV status at antenatal care (includes those who already knew their HIV status prior to ANC)	Quarterly	
PP_PREV	Prevention	Number of priority populations (PP) reached with the standardized, evidence-based intervention(s) required that are designed to promote the adoption of HIV prevention behaviors and service uptake	Semi-Annual	
PrEP_CURR	Prevention	Number of individuals, inclusive of those newly enrolled, that received oral antiretroviral pre-exposure prophylaxis (PrEP) to prevent HIV during the reporting period	Quarterly	Х
PrEP NEW	Prevention	Number of individuals who were newly enrolled on oral antiretroviral pre-exposure prophylaxis (PrEP) to prevent HIV infection in the reporting period	Quarterly	Х
SC_ARVDISP	Health Systems	The number of adult and pediatric ARV bottles (units) dispensed by ARV drug category at the end of the reporting period	Semi-Annual	
SC_CURR	Health Systems	The current number of ARV drug units (bottles) at the end of the reporting period by ARV drug category	Semi-Annual	
TB_ART	Treatment	Proportion of HIV-positive new and relapsed TB cases on ART during TB treatment	Quarterly	
TB_PREV	Prevention	Proportion of ART patients who started on a standard course of TB Preventive Treatment (TPT) in the previous reporting period who completed therapy	Semi-Annual	
TB_STAT	Testing	Percentage of new and relapse TB cases with documented HIV status	Quarterly	

TX CURR	Treatment	Number of adults and children currently receiving antiretroviral therapy (ART)	Quarterly	
TX_ML	Treatment	Number of ART patients (who were on ART at the beginning of the quarterly reporting period or initiated treatment during the reporting period) and then had no clinical contact since their last expected contact	Quarterly	Х
TX_NEW	Treatment	Number of adults and children newly enrolled on antiretroviral therapy (ART)	Quarterly	
TX PVLS	Viral Suppression	Percentage of ART patients with a suppressed viral load (VL) result (<1000 copies/ml) documented in the medical or laboratory records/laboratory information systems (LIS) within the past 12 months	Quarterly	
TX RTT	Treatment	Number of ART patients who experienced IIT during any previous reporting period, who successfully restarted ARVs within the reporting period and remained on treatment until the end of the reporting period.	Quarterly	Х
TX TB	Treatment	Proportion of ART patients screened for TB in the semiannual reporting period who start TB treatment.	Semi-Annual	
VMMC_CIRC	Prevention	Number of males circumcised as part of the voluntary medical male circumcision (VMMC) for HIV prevention program within the reporting period	Quarterly	



PEPFAR MER 2.5 Indicator Frequency Table

QUARTERLY

HTS_TST (F) (C) HTS_INDEX F C HTS_RECENT F C HTS_SELF F C PMTCT_ART (F) PMTCT_EID (F) PMTCT_HEI_POS (F) PMTCT_STAT (F) PrEP_CURR (F) PrEP_NEW ① TB_ART (F) TB_STAT (F) TX_CURR (F) TX_ML 🕞 TX_NEW (F) TX_PVLS (F) TX_RTT (F) VMMC_CIRC (F)

SEMI-ANNUAL

AGYW_PREV ©
CXCA_SCRN ©
CXCA_TX ©
GEND_GBV © ©
KP_PREV © ©
OVC_HIVSTAT © ©
OVC_SERV © ©
PP_PREV © ©
SC_ARVDISP ©
SC_CURR ©
TB_PREV ©
TX_TB ©

ANNUAL

EMR_SITE (P)
FPINT_SITE (P)
HRH_PRE (A)
KP_MAT (F)
LAB_PTCQI (F)
PMTCT_FO (F)

HOST COUNTRY

DIAGNOSED (N) (S)
HRH_STAFF (F)
KP_MAT (N) (S)
PMTCT_ART (N) (S)
PMTCT_STAT (N) (S)
TX_CURR (N) (S)
VL_SUPPRESSION (N) (S)
VMMC_CIRC (N) (S)
VMMC_TOTALCIRC (N) (S)

	Indicator Frequency & Type				
Quarterly	Report 3 months of results for these indicators, as instructed in the indicator reference sheet, at each quarterly reporting cycle.				
Semi-Annual	Report 6 months of results for these indicators, as instructed in the indicator reference sheet, at the Q2 and Q4 reporting cycles.				
Annual	Report 12 months of results for these indicators, as instructed in the indicator reference sheet, at the Q4 reporting cycle.				
Host Country	Host country indicators (both targets and results) are reported annually. Host country targets are provided during COP and host country results are provided during Q4 reporting. Data for host country indicators should reflect both PEPFAR and other stakeholder achievements.				

	MER Reporting Levels				
	Standard MER Indicator Reporting Levels	Host Country Indicator Reporting Levels			
A	Above-site-level. Indicators collected at this level are reported at the OU (country)-level by implementing mechanism.	\bigcirc	National-level. Host Country indicators collected at this level are reported at the at the OU (country)-level in DATIM by USG		
©	Community-level. Indicators collected at this level are reported at a larger geographic location, not a single structure. Each		staff. These data should encompass results for the entire host country, both PEPFAR and non-PEPFAR support.		
	PEPFAR country team has defined its own community site area. These areas overlap with districts or other geographic entities (e.g., ward, county).		Subnational-level. Host Country indicators collected at this level are reported at the PEPFAR priority subnational unit-level by USG staff. These data should encompass results for the		
Ē	Facility-level. Indicators collected at this level are reported at fixed geographic points (sites) providing HIV-related services.		entire host country, both PEPFAR and non-PEPFAR support.		
P	Point of service delivery-level. Indicators collected at this level are still reported at facilities, but focus even more granularly on service delivery points within a site where specific services are being provided (e.g., testing, treatment, PMTCT, VMMC, etc.).	(E)	Facility-level. Host Country indicators collected at this level are reported at fixed geographic locations (sites) providing HIV-related services. These data should be reported at PEPFAR-supported sites, but should encompass both PEPFAR and non-PEPFAR support at PEPFAR-supported sites.		

Figure 11: PEPFAR MER Indicators Infographic



PEPFAR Monitoring, Evaluation, and Reporting (MER) Indicators

Prevention



- 1. AGYW PREV
- 2. FPINT_SITE
- 3. GEND GBV
- 4. KP MAT
- 5. KP PREV
- 6. OVC SERV

- 7. PP PREV
- 8. PrEP CURR
- 9. PrEP NEW
- 10. TB PREV
- 11. VMMC CIRC

Testing



- 12. CXCA SCRN
- 13. HTS INDEX
- 14. HTS RECENT
- 15. HTS SELF
- 16. HTS TST
- 17. OVC HIVSTAT

- 18. PMTCT_EID
- 19. PMTCT FO
- 20. PMTCT HEI POS
- 21. PMTCT_STAT
- 22. TB_STAT

Treatment



- 23. CXCA TX
- 24. PMTCT ART
- 25. TB ART
- 26. TX CURR
- 27. TX ML

- 28. TX NEW
- 29. TX TB
- 30. TX RTT

Viral Suppression



31. TX PVLS

Health Systems



- 32. EMR SITE
- 33. HRH PRE
- 34. LAB PTCQI
- 35. SC ARVDISP
- 36. SC_CURR

UPDATED SEPTEMBER 2020

How to read a PEPFAR indicator reference sheet

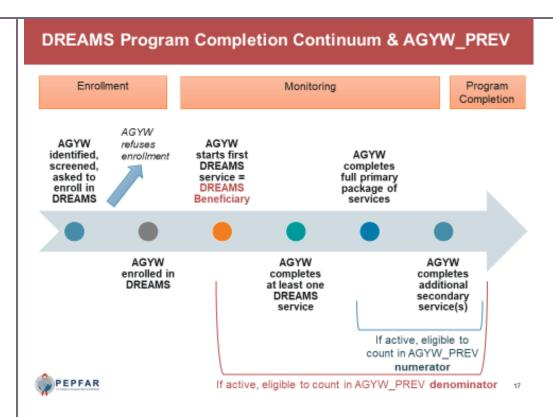
All indicators in this guidance are provided in a specific format to allow the reader to easily understand the specific requirements of each indicator. Please use this layout as a guide to understand how to read the reference sheets.

Indicator C	ode			
Description:	Name of the indicator			
Numerator:	Name of the numerator		Descriptive information about the numerator	
Denominator:	Name of the denominator		Descriptive information about the denominator	
Indicator changes (MER 2.0 v2.4 to v2.5):	Highlights any changes that have occurred between MER 2.0 (versions 2.4 and 2.5). For changes prior to version 2.4, refer to the guidance from previous years.			
Reporting level:	Defines the level at which the indicator is reported: facility, community, and/or above-site			
Reporting frequency:	Defines the period at which the indicator is reported: quarterly, semi-annually, or annually			
How to use:	Defines how the data is used to monitor PEPFAR program activities			
How to collect:	Defines how the data is collected (highlighting data source, issues with double counting/deduplication, and important components of data collection that ensure data quality)			
How to review for data quality:	Outlines specific data quality considerations for the indicator			
How to calculate annual total:	Defines how annual totals are calculated for the indicator at the end of the fiscal year			
Disaggregations:	Numerator Disaggregations:			
In each indicator reference sheet, within the disaggregations section, the disaggregate group that will be used to auto-sum to the numerator or denominator total is	Disaggregate Groups	Disaggregate Groups Disaggregates		
	Name of Numerator Disaggregate Group(s) [Disaggregate Requirements: (e.g., Required, Optional]	Disaggrega	ations	
highlighted in BOLD	Denominator Disaggregations:			
text. Not all indicators will auto-calculate.	Disaggregate Groups		Disaggregates	
	Name of Denominator Disaggregate Group(s) [Disaggregate Requirements: (e.g., Required, Optional]	Disaggrega	ations	
Disaggregate descriptions & definitions:	Describes and defines the disaggregates relevant to the indicator in greater detail			
PEPFAR-support definition:	Lists the indicator-specific definition for DSD vs. TA-SDI support that differ from the standard definitions outlined in the introduction section of the guidance			
Guiding narrative questions:	Lists the indicator-specific questions that implementing partners and USG country teams should address in the implementing mechanism and technical area summary narratives			
Data Visualization & Use Examples:	This section is included on the reference sheet for a highlighted subset of indicators and depicts example analyses or visualizations of the indicator's data. Examples are not exhaustive but are intended to be illustrative and informative. PEPFAR field teams and implementing partners are encouraged to continually innovate and improve upon any data visualizations provided here.			

PREVENTION & SUPPORT INDICATORS



Description:	Percentage of active DREAMS beneficiaries that completed at least the DREAMS primary package of evidence-based services/interventions.		
Numerator:	Number of active DREAMS beneficiaries that have completed at least the DREAMS primary package of services/interventions as of the end of the reporting period	The numerator is the sum of the following age/sex/layering disaggregates: 1. Number of active DREAMS beneficiaries that have fully completed the DREAMS primary package of services/interventions but no additional services/interventions 2. Number of active DREAMS beneficiaries that have fully completed the DREAMS primary package of services/interventions AND at least one secondary service/intervention	
Denominator:	Number of active DREAMS beneficiaries that have started or completed any DREAMS service/intervention as of the end of the reporting period	The denominator is the sum of the following age/sex/layering disaggregates: 1. Number of active DREAMS beneficiaries that have fully completed the DREAMS primary package of services/interventions but no additional services/interventions 2. Number of active DREAMS beneficiaries that have fully completed the DREAMS primary package of services/interventions AND at least one secondary service/intervention 3. Number of active DREAMS beneficiaries that have completed at least one DREAMS service/intervention but not the full primary package 4. Number of active DREAMS beneficiaries that have started a DREAMS service/intervention but have not yet completed it	
Indicator changes (MER 2.0 v2.4 to v2.5):	 Clarifying language made throughout the reference sheet, including changing "AGYW" to "active DREAMS beneficiaries", updating the names of programs, and additional clarifications on data reporting. 		
Reporting level:	Community (Reported by USG team, not implementing partners)		
Reporting frequency:	Semi-Annually		
How to use:	This indicator reflects program data on how many AGYW are being served in DREAMS and how many active DREAMS beneficiaries have received the intended layered services/interventions to ensure that they remain HIV-free. Specifically, this indicator will measure how many active DREAMS beneficiaries have completed the DREAMS primary package of services/interventions, the primary package plus any secondary services/interventions, and how many have not yet completed the primary package. Who is Captured Under AGYW_PREV: AGYW should only be counted under AGYW_PREV if they are an active DREAMS beneficiary (see below for definition of active beneficiary). The graphic and definitions below outline the client flow for this indicator in more detail, as aligned with the DREAMS program completion continuum:		



<u>Enrolled</u>: AGYW identified based on country-specific eligibility criteria/assessment for HIV risk and accepts enrollment into the DREAMS program.

While a vulnerability assessment and/or enrollment screening may be a prerequisite to receiving a DREAMS service, the enrollment or screening by itself is not considered a qualifying DREAMS service under this indicator. AGYW and female OVC who are within the 10-24 age band but do not meet DREAMS criteria and have not been enrolled in DREAMS should not be counted in this indicator. They should instead be counted under other MER indicators such as OVC_SERV or PP_PREV as relevant to the definition of these indicators and the services that they receive.

<u>DREAMS Beneficiary</u>: AGYW is enrolled in DREAMS and has started or completed at least one DREAMS service/intervention.

Active DREAMS Beneficiary: AGYW is enrolled in DREAMS and has started or completed at least one DREAMS service/intervention in the past 6 months (at Q2) or 12 months (at Q4). Only active DREAMS beneficiaries are counted under AGYW_PREV.

<u>Inactive DREAMS Beneficiary</u>: AGYW is enrolled in DREAMS and at one time had started or completed at least one DREAMS service/intervention but has not started or completed a service/intervention within the past 6 months (at Q2) or 12 months (at Q4). Reasons for being inactive include AGYW that are lost-to-follow-up, or AGYW who have fully completed the DREAMS program in a previous reporting period (please see DREAMS program completion definition below).

Defining the Country-Specific DREAMS Package:

Each country is responsible for designating its own primary package of services/interventions for each DREAMS AGYW age band (10-14, 15-19 and 20-24) based on the <u>DREAMS Guidance</u>. All 15 DREAMS countries will be required to submit a DREAMS

Layering Table detailing their primary/secondary/contextual interventions for each age band to S/GAC and their AGYW ISMEs on an annual basis.

- Primary services/interventions are defined as interventions that ALL AGYW in an age group should receive if they are enrolled in DREAMS in an OU.
- Secondary services/interventions are needs-based interventions that are part of an OU's DREAMS core package but may not be received by all AGYW in that age group (i.e., only AGYW who experience violence should receive post-violence care).
- Contextual interventions are those that are part of an OU's DREAMS core package but cannot be linked to an individual AGYW (i.e., community mobilization). Note that these interventions should be included in your layering table but are not tracked as part of the AGYW_PREV indicator as, by definition, they are not linked to individual AGYW.

Only services provided by PEPFAR count under AGYW_PREV. However, if PEPFAR implementing partners are making active referrals to a service provided by a non-PEPFAR entity, the active referral may be counted as a DREAMS service under AGYW_PREV. If this is the case, your OU-specific Layering Table should specify this (e.g., "facilitating access to government education subsidies" instead of just "education subsidies").

DREAMS programs are expected to reach 9-14-year-olds with approved primary prevention of HIV & sexual violence interventions. These interventions should be part of the primary package of interventions for 9-14-year-old active DREAMS beneficiaries and should count towards an active DREAMS beneficiary's layering status once the service is completed. Completion of the approved primary prevention intervention can also be reported under OVC_SERV under the "OVC Preventive" disaggregate in addition to AGYW_PREV. Additionally, active DREAMS beneficiaries that receive eligible OVC service(s) and who are not otherwise enrolled in the OVC Comprehensive program can be counted under the "DREAMS" disaggregate under OVC_SERV (see OVC_SERV guidance). As AGYW_PREV does not include the 5-9 age band, nine-year-olds will not be included in the indicator numerator. Teams should use the AGYW_PREV narrative to report the number of nine-year-olds that are active DREAMS beneficiaries within the reporting period.

Approved primary prevention of sexual violence and HIV interventions are as follows: Families Matter Program, Parenting for Lifelong Health (also known as Sinovuyo), Coaching Boys into Men, IMpower (also known as No Means No Worldwide), and Stepping Stones (editions or adaptations which are developmentally appropriate and include adequate citations). Countries are strongly encouraged to implement one of these five pre-approved curricula. All other curricula used for 9-14 primary prevention must be approved by S/GAC and the relevant agency HQ and must include the three S/GAC evidence-informed modules on healthy and unhealthy relationships, healthy choices about sex, and understanding consent.

Counting Service and Package Completion:

Services/interventions should only be counted towards primary package completion if the AGYW has completed that particular service/intervention. Countries should define service/intervention completion as part of their country-specific DREAMS Layering Table. Completion definitions should be based on normative guidance and instructions from program developers where available (e.g., country may count a multi-session intervention as complete after beneficiary has attended 80% of the sessions if that is what the instructions from the program developer indicate as completion). Do not count an intervention towards primary/secondary package completion for an individual AGYW until it has been completed per the country's service completion definition. Please note that "primary package completion" as tracked in AGYW_PREV and "DREAMS program completion" as defined in the DREAMS Program Completion and Saturation Document are not the same thing. DREAMS program completion requires that an individual AGYW has completed both the primary package for her age group, as well as all secondary interventions that are appropriate based on her needs.

An AGYW must have completed at least one service in the past 6 months at Q2 or the past 12 months at Q4 to be counted in any of the following disaggregates: "completed the full

primary package and no additional services", "completed the primary package and at least one additional service", or "completed at least one service but not the full primary package." At Q2 and Q4 reporting, AGYW should be reported under the disaggregate that reflects the snapshot of her current layering status since beginning the DREAMS program. For example, if an AGYW completed her last service in the primary package in the last 6 months (at Q2) or 12 months (at Q4) then she may be counted in the corresponding numerator disaggregate for the current time period, even if she enrolled and began receiving services in DREAMS beginning in a previous year or reporting period. For AGYW reported in the disaggregate of "completed at least one service but not the fully primary package", any DREAMS service (from the primary or secondary package) may be counted.

An AGYW that is enrolled and has started a DREAMS service but has not yet completed it as of the end of the reporting period is still considered an active DREAMS beneficiary (see above). She would be reported in the corresponding disaggregate. If an AGYW has already completed a DREAMS service/intervention while in DREAMS, she should be reported under one of the layering disaggregates indicating service completion. For example, if an AGYW has completed HTS but is in process of completing a multi-session prevention curriculum at Q2 (and has not yet completed the primary package), she should be counted in the "completed at least one DREAMS service but not the full primary package" disaggregate.

Using AGYW_PREV Results to Ensure Programmatic Layering:

The focus of this indicator is to track the layering of the country-specific DREAMS primary package of services/interventions, rather than tracking individual services/interventions themselves. Specific services received by AGYW will continue to be counted under PP_PREV, OVC_SERV, HTS_TST, PREP_NEW, PREP_CURR, PMTCT_STAT, GEND_GBV, KP_PREV, etc. as appropriate. Furthermore, AGYW enrolled in DREAMS and receiving DREAMS services should be counted under this indicator regardless of the budget code(s) funding the services that they received. For example, if an AGYW is enrolled in DREAMS and receives HIV testing, education support, and PrEP in the reporting period, she would be counted under HTS_TST, PREP_NEW, PREP_CURR, and OVC_SERV if she meets the definition of each respective indicator. She would also be counted under AGYW_PREV under the appropriate layering and time in DREAMS disaggregates to track if she has received the age-appropriate primary package of DREAMS services/interventions.

AGYW_PREV was not created to measure or show the impact of DREAMS, it was created to monitor fidelity to layering and to assess DREAMS implementation on the ground. DREAMS country teams should review multiple data sources (i.e., ongoing analyses per the DREAMS Program Completion and Saturation Document) along with AGYW_PREV to evaluate overall DREAMS program performance and coverage.

Results from this indicator will be used to ensure that layering of DREAMS services is happening across agencies and partners within DREAMS districts and will be used to make programmatic decisions to ensure comprehensive, patient-centered prevention programming for AGYW_AGYW_PREV results will help field teams and HQ answer several essential questions related to DREAMS programming, quality, and reach, including:

- 1. How many active DREAMS beneficiaries are in the DREAMS program?
- 2. Is layering happening as intended for all AGYW receiving DREAMS services? Are there specific services/interventions that are not reaching AGYW as intended? Are there specific SNUs where layering is stronger or weaker? Are there specific age bands where layering is stronger or weaker?
- 3. How does layering change over the time a girl is enrolled in DREAMS?
 - a. Benchmark: Have 90% of active DREAMS beneficiaries completed at least the primary package after being in DREAMS for 13+ months?
 - b. How long is it taking for AGYW (by age band) to complete the primary package? (e.g. we would not expect AGYW in the younger age bands to complete the primary package in <6 months)

4. Where are active DREAMS beneficiaries along the DREAMS program completion continuum?

Please refer to the "Data Visualization & Use" section below for example visualizations of AGYW_PREV. Each OU's DREAMS service package and completion definitions differ, as do their program cycles for enrollment and DREAMS program completion. Therefore, direct comparisons between OUs should not be made without understanding the contextual components of their DREAMS programs.

How to collect:

This indicator should be reported only in SNUs where approved, DREAMS-funded activities are occurring. All SNUs receiving DREAMS funds are expected to have AGYW PREV results in FY21.

This indicator will be inputted in DATIM by the USG team, not individual IPs since this indicator involves data from multiple implementing partners over time. It is recommended that one coordinating partner track layering data within an OU; however, since layering occurs between multiple implementing partners and across time and mechanisms the USG team (DREAMS Coordinator or DREAMS POC(s)) is best placed to input the data for AGYW PREV.

Data collection requires reliable tracking systems that are designed to count the number of one-on-one encounters or participation in group interventions and that reduce double-counting of individuals in a reporting period. A unique identifier should be assigned to AGYW enrolled in DREAMS to track individual-level completion of DREAMS services across partners providing DREAMS services, where applicable. Data should be collected at every encounter/point of service and aggregated in time for PEPFAR reporting cycles.

Examples of successful DREAMS layering data collection include the use of unique IDs, DREAMS passports or ID cards, and DHIS2 databases. It is a best practice to have one implementing partner that is responsible for the coordination of layering data systems; this partner then works across agencies and partners to ensure that all DREAMS services/interventions available to AGYW are captured within the system. Since layering occurs across partners, agencies, and over time, this indicator will be inputted by USG personnel (e.g., DREAMS coordinator or interagency DREAMS POCs).

How to review for data quality:

Data should be reviewed regularly for the purposes of program management, to monitor progress of layering, and to identify and correct any data quality issues. Potential data quality issues for AGYW_PREV:

Numerator is less than or equal to the denominator. The total number of AGYW that have started or completed any DREAMS service in the reporting period must be larger than the number of AGYW that have completed at least the primary package as of the end of the reporting period.

If total number of AGYW changes over time, they should be accounted for in the narrative as inactive (either lost or completed DREAMS program).

How to calculate annual total:

This is a <u>snapshot</u> indicator. Results should reflect a snapshot of each active DREAMS beneficiary's layering status since they initially became a DREAMS beneficiary until the end of the Q4 reporting period.

Q4 numerator = Number of active DREAMS beneficiaries that have fully completed the DREAMS primary package of services/intervention but no additional services as of Q4 + Number of active DREAMS beneficiaries that have fully completed the DREAMS primary package of services/interventions and at least one secondary service/intervention as of Q4

Q4 denominator = Number of active DREAMS beneficiaries that have started or completed any DREAMS service within the past 12 months (i.e., the sum of all 4 AGYW_PREV disaggregates).

Disaggregations:		Numerator Disaggregations:
	Disaggregate Groups	Disaggregates
	Layering and Time in DREAMS by Age/Sex [Required]	 Number of active DREAMS beneficiaries that have fully completed the DREAMS primary package of services/interventions but no additional services/interventions as of the past 6 months at Q2 or the past 12 months at Q4. Enrolled in DREAMS for: 0-6 month(s) by: 10-14 F, 15-19 F, 20-24 F, 25-29 F 7-12 months by: 10-14 F, 15-19 F, 20-24 F, 25-29 F 13-24 months by: 10-14 F, 15-19 F, 20-24 F, 25-29 F 25+ months by: 10-14 F, 15-19 F, 20-24 F, 25-29 F Number of active DREAMS beneficiaries that have fully completed the primary package of services/interventions AND at least one secondary service/intervention as of the past 6 months at Q2 or the past 12 months at Q4. Enrolled in DREAMS for: 0-6 month(s) by: 10-14 F, 15-19 F, 20-24 F, 25-29 F 7-12 months by: 10-14 F, 15-19 F, 20-24 F, 25-29 F 13-24 months by: 10-14 F, 15-19 F, 20-24 F, 25-29 F 25+ months by: 10-14 F, 15-19 F, 20-24 F, 25-29 F
		Denominator Disaggregations:
	Disaggregate Groups	Disaggregates
	Layering and Time in DREAMS by Age/Sex [Required]	 Number of active DREAMS beneficiaries that have fully completed the DREAMS primary package of services/interventions but no additional services/interventions as of the past 6 months at Q2 or the past 12 months at Q4 [already captured in the numerator] Number of active DREAMS beneficiaries that have fully completed the primary package of services/interventions AND at least one secondary service/intervention as of the past 6 months at Q2 or the past 12 months at Q4. [already captured in the numerator] Number of active DREAMS beneficiaries that have fully completed at least one DREAMS service/intervention but NOT the full primary package of services/interventions as of the past 6 months at Q2 or the past 12 months at Q4. Enrolled in DREAMS for: 0-6 month(s) by: 10-14 F, 15-19 F, 20-24 F, 25-29 F 7-12 months by: 10-14 F, 15-19 F, 20-24 F, 25-29 F 25+ months by: 10-14 F, 15-19 F, 20-24 F, 25-29 F Number of active DREAMS beneficiaries that have started a DREAMS service/intervention but have not yet completed it in the past 6 months at Q2 or 12 months at Q4. Enrolled in DREAMS for: 0-6 month(s) by: 10-14 F, 15-19 F, 20-24 F, 25-29 F 7-12 months by: 10-14 F, 15-19 F, 20-24 F, 25-29 F 13-24 months by: 10-14 F, 15-19 F, 20-24 F, 25-29 F 25+ months by: 10-14 F, 15-19 F, 20-24 F, 25-29 F 25+ months by: 10-14 F, 15-19 F, 20-24 F, 25-29 F 25+ months by: 10-14 F, 15-19 F, 20-24 F, 25-29 F 25+ months by: 10-14 F, 15-19 F, 20-24 F, 25-29 F 25+ months by: 10-14 F, 15-19 F, 20-24 F, 25-29 F 25+ months by: 10-14 F, 15-19 F, 20-24 F, 25-29 F 25+ months by: 10-14 F, 15-19 F, 20-24 F, 25-29 F 25+ months by: 10-14 F, 15-19 F, 20-24 F, 25-29 F 25+ months by: 10-14 F, 15-19 F, 20-24 F, 25-29 F 25+ months by: 10-14 F, 15-19 F, 20-24 F, 25-29 F Violence Prevention
	[Required]	 Violence Prevention Education Support

Disaggregate descriptions & definitions:

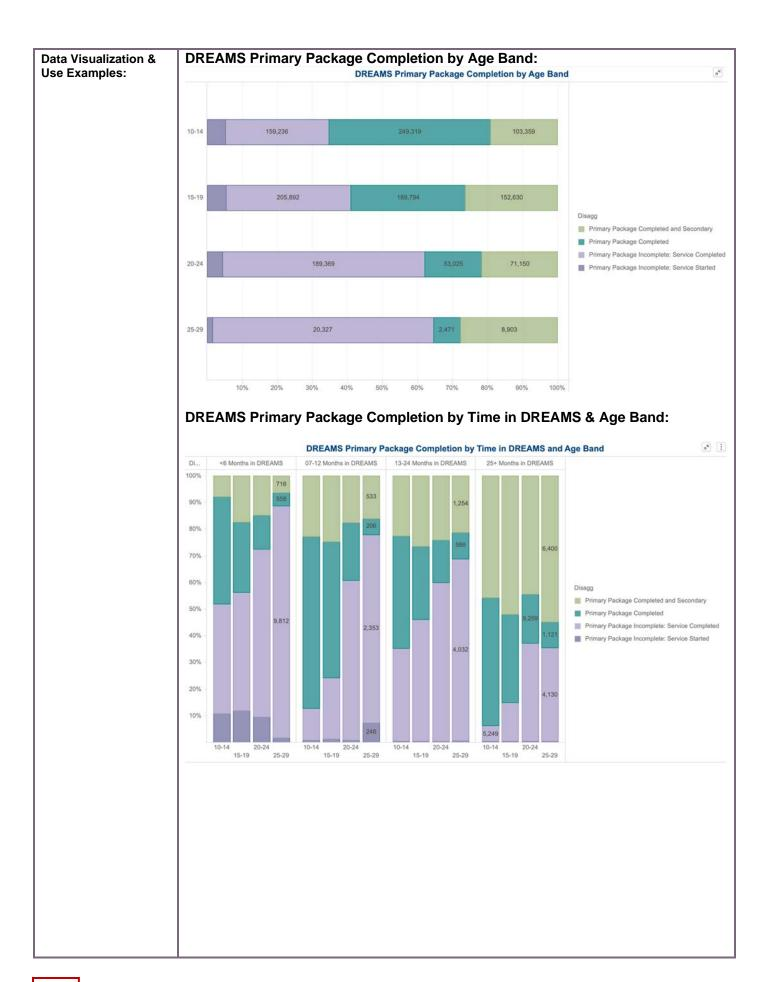
Numerator Disaggregates:

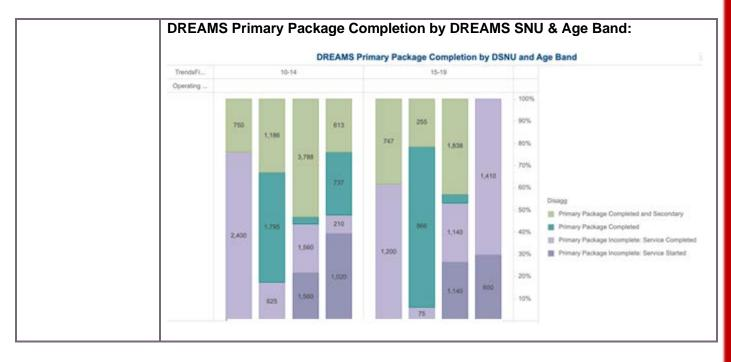
- Age/Sex/Layering/Time disaggregates [required]:
 - Age/Sex disaggregate: This should represent the current age of the AGYW at the end of the current reporting period. For example, if a girl is enrolled when she is 14 but turns 15 during the reporting period, she should be reported in the 15-19 age band and receive the corresponding primary services. She does not need to re-complete any duplicative services/interventions that are in the primary package for both the 10-14 and 15-19 age band.
 - While the DREAMS Layering Table focuses on the DREAMS target age groups of 10-24-year-old AGYW, the 25-29 age band is included here to account for AGYW who have aged over 24 years since initial DREAMS enrollment.
 DREAMS programming should not target 25-29-year-old AGYW unless explicitly approved in your COP.
 - <u>Layering of services/interventions disaggregate</u>: Countries should use their approved DREAMS Layering Tables to determine the makeup of the primary package of services/interventions reported in this indicator. A service should not be counted towards package completion until it is fully completed by the individual AGYW (see above).
 - <u>Time in DREAMS disaggregate</u>: Represents the time since each AGYW became a DREAMS beneficiary (i.e., since the AGYW was enrolled and started or completed at least one DREAMS service/intervention).

Denominator Disaggregates:

- Age/Sex/Layering/Time disaggregates [required]:
 - Age/Sex disaggregate: This should represent the current age of the AGYW at the end of the current reporting period. For example, if a girl is enrolled when she is 14 but turns 15 during the reporting period, she should be reported in the 15-19 age band and receive the corresponding primary services. She does not need to re-complete any duplicative services/interventions that are in the primary package for both the 10-14 and 15-19 age band.
 - While the DREAMS Layering Table focuses on the DREAMS target age groups of 10-24-year-old AGYW, the 25-29 age band is included here to account for AGYW who have aged over 24 years since initial DREAMS enrollment. DREAMS programming should not target 25-29-year-old AGYW unless explicitly approved in your COP.
 - <u>Layering of services/interventions disaggregate</u>: Countries should use their approved DREAMS Layering Tables to determine the makeup of the primary package of services/interventions reported in this indicator. A service should not be counted towards package completion until it is fully completed by the individual AGYW (see above).
 - <u>Time in DREAMS disaggregate</u>: Represents the time since each AGYW became a DREAMS beneficiary (i.e., since the AGYW was enrolled and started or completed at least one DREAMS service/intervention)
- <u>Service disaggregates [required]:</u> Service disaggregates should only be reported for active DREAMS beneficiaries (i.e., AGYW enrolled in DREAMS that have started or completed at least one DREAMS service in the past 6 months at Q2 or past 12 months at Q4). The AGYW's first service in DREAMS could be a violence prevention intervention or education support.
 - Violence Prevention: Report the number of AGYW enrolled in DREAMS that completed an evidence-based intervention focused on preventing violence within the past 6 months (at Q2) or past 12 months (at Q4). Interventions include: combination socioeconomic interventions; curriculum-based programs in schools, sports programs, or other community venues to change knowledge, skills and norms; parenting/caregiver programs that address violence prevention with parents, but also involve the AGYW. AGYW should be counted under this disaggregate only when they have completed the intervention.
 - Education Support: Report the number of AGYW enrolled in DREAMS who have received educational support to remain in, advance, and/or rematriculate

1 · · · · · · · · · · · · · · · · · · ·
in school within the past 6 months (at Q2) or past 12 months (at Q4). Interventions include: school block grants, individual bursaries, tuition, school fees, or fee exemption, support for uniforms and scholastic materials.
Standard definition of DSD and TA-SDI used.
Provision of key staff or commodities for AGYW receiving HIV prevention services includes: ongoing procurement of critical commodities such as condoms, teaching materials, or community promotion materials; funding for salaries of personnel delivering the individual, small group, or community-level intervention; stipends or incentives for volunteers; or paying for transportation of those staff to the point of Service delivery. Staff responsible for the completeness and quality of routine patient records (paper or electronic) can be counted here; however, staff who exclusively fulfill MOH and donor reporting requirements cannot be counted.
For AGYW receiving HIV prevention, ongoing support services service delivery improvement includes: site supervision; training or assistance with monitoring and
evaluation; QI/QC; and development of materials and protocols.
Each OU should submit one narrative response, based on input from all agencies and
 implementing partners. Describe your OU's approach to measuring layering and reporting on this indicator (e.g., unique identifiers, tracking individuals, analysis of coverage in small geographic areas). What challenges and/or data quality issues did you face in reporting on AGYW_PREV? Describe your OU's approach to ensuring that partners are layering services and interventions for AGYW enrolled in DREAMS, including ensuring effective referral mechanisms and linkages have been established between clinical and community-based platforms? How have you used the data for this indicator to inform your programming? What are the challenges with implementing layering (i.e., AGYW subgroups who have difficulty participating in services/interventions, partners that have trouble with linking to services, etc.)? If there are gaps in DREAMS layering, which particular services (by age group) are the most challenging for AGYW to complete? AGYW_PREV only captures active DREAMS beneficiaries. Does your OU have a large number of inactive DREAMS beneficiaries (i.e., AGYW who are enrolled in DREAMS and at one point completed or started a service, but not within the reporting period)? What are the reasons why AGYW are not active in DREAMS? What is being done to reengage these AGYW into the DREAMS program? Please report the number of nine-year-olds that are active DREAMS beneficiaries in your OU at the time of reporting (if any)?
 Each OU should submit one narrative response, based on input from all agencies and implementing partners. These questions refer to the DREAMS Program Completion and Saturation Document. Describe your process for determining the DREAMS program completion status of each DREAMS beneficiary. How many DREAMS beneficiaries have reached program completion (cumulatively and in the reporting period)? How often are AGYW monitored to record program completion progress? Describe your process for determining saturation within each DREAMS SNU. What data sources are you using to estimate the DREAMS saturation denominator for each age group? What is the saturation status of each current DREAMS SNU?





FPINT_SIT	E			
Description:	Number of HIV service delivery points (SDP) a providing integrated voluntary family planning			
Numerator:	Number of service delivery points supported by PEPFAR that are providing fully integrated voluntary family planning services Note: a service delivery point is NOT the same as a site. There can be numerous service delivery points within one site.			
Denominator:	Number of total service delivery points at a site supported by PEPFAR Not collected through the data entry screens, determined by number of sites reporting service delivery area.			
Indicator changes (MER 2.0 v2.4 to v2.5):	None			
Reporting level:	Facility by Service Delivery Point			
Reporting frequency:	Annually			
How to use:	in PEPFAR-supported service delivery po	It captures information about whether FP delivery points within PEPFAR supported is service delivery points within each site. For pport for both the HIV treatment department ITE total for that one site is 2 service delivery ers to: g of whether FP services are being integrated		
	Inherent within this indicator is the principle the respect a client's right to make informed decisions means that clients should have access to an accontraceptive options; and/or to safer concept their fertility desire and intentions. Judgments a clinic setting. This indicator will be used to monitor coverage Therefore, detailed information on complet of contraceptive methods offered on site, a programs will not be captured through this site or programmatic level.	sions about his or her reproductive life. This appropriate and comprehensive range of tion/pregnancy counseling depending upon and personal opinions are not appropriate in the of HIV/FP integration at a global level. Stion of referrals, FP service uptake, types and other critical components of integrated		
How to collect:	Definition: Voluntary Family Planning Serv To be considered as a PEPFAR-supported se integrated voluntary FP services, all 3 criteria provides fewer than 3 of the services noted be indicator. The PEPFAR-supported HIV service delivery including partners in HIV discordant couples (procedures, guidelines, protocols, manuals ar 1. Assessment of voluntary FP needs throug 2. Provision of voluntary FP counseling (incli wishing to become pregnant, or those who 3. Provision or referral of a broad range of m with the National FP policy guidelines, for prevent pregnancy. It is very much prefer	ervice delivery point that directly provides fully below must be met. If a service delivery point below, it should not be counted under this point must provide for all relevant clients, as documented by standard operating ad/or intake documents, etc.): The point must provide for all relevant clients, as documented by standard operating and/or intake documents, etc.): The point must provide for all relevant clients, as documented by standard operating and/or intake documents, etc.): The point must provide for all relevant clients, as documents, etc.): The point must provide for all relevant clients, as documents, etc.): The point must provide for all relevant clients, as documents, etc.): The point must provide for all relevant clients, as documents, etc.): The point must provide for all relevant clients, as documents, etc.):		

referrals are given, they must include detailed information (e.g., facility location, hours of operation, etc.) about where methods can be accessed.

Assess Voluntary Family Planning Needs Through Screening (Number 1 above): In assessing FP needs, all clients as part of their routine care visit should be asked about their FP needs and practices. Depending upon the individual client and his or her needs, these can include: reproductive goals; prior pregnancies; living and family situation; FP knowledge; previously used FP methods and satisfaction with use; and any FP-related concerns. These needs should be assessed without expressing any personal biases about a client's preference.

Provide Voluntary Family Planning Counseling (including Safe Pregnancy Counseling) (Number 2 above): Quality voluntary FP counseling should cover a wide range of topics that are client and context specific, and that include both safe pregnancy counseling for individuals who wish to become pregnant as well as contraception for individuals who wish to avoid, space or delay pregnancy. "FP counseling" is not the same as "FP education". Depending upon the type of FP services that are offered at PEPFAR supported site; health providers or community mobilizers may provide EDUCATION and/or COUNSELING on FP.

Education activities may include distribution of printed materials, group health education and community outreach efforts among other interventions. Education helps to increase general knowledge on the benefits and importance of FP and increase support for FP use, as well as to link women and their partners to other FP services, including contraceptive method provision.

FP counseling is an interpersonal communication between the health provider and client where topics specific to the clients' needs are discussed to help them determine if they want to use FP and if so; to help them choose and use the FP method of their choice. HIV service providers or all levels can be trained and supported to develop or improve their skills at FP counseling. A wide array of FP counseling materials exist that can be used in PEPFAR settings; including national FP flipcharts, counseling cards and informational handouts

Provision or Referral of a Broad Range of Modern Contraceptive Methods (Number 3 above): Per U.S. Government legislation, and in line with national FP policies, a broad range of methods should be provided to clients, allowing them to choose the method most appropriate for them, either directly or through referral. For an SDP to be counted towards this indicator, at least three modern contraceptive methods should be available either on site or through referral. Emergency contraception is an important FP method that should be available in all HIV settings as part of FP and gender-based violence (GBV) services. Information on modern contraceptive methods can be found in the references listed at the end of this sheet. All referrals should include detailed information about where methods can be accessed (e.g., facility location, operating hours, etc.).

Special Considerations:

USG-supported FP and HIV/AIDS programs must adhere to the following principles:

- People living with HIV (PLHIV) and their partners should be provided with information on and be able to exercise voluntary choices about their health, including their reproductive health.
- The USG, including PEPFAR, supports a person's right to choose, as a matter of principle, the number, timing, and spacing of their children, as well as use of FP methods, regardless of HIV/AIDS status.
- FP use should always be a choice, made freely and voluntarily, independent of the person's HIV status.
- The decision to use or not to use FP should be free of any discrimination, judgment, stigma, coercion, duress, or deceit and informed by accurate, comprehensible information and access to a variety of methods.

How to review for data quality:	should never be conditioned service, such as family platuse of antiretroviral treatment. PLHIV who wish to have or pregnancy counseling services. It does not	the health services, including antiretroviral treatment, for PLHIV ed on that person's choice to accept or reject any other anning (other than what may be necessary to ensure the safe ent and other drug interactions). In this indicator, ck would require triangulation with other drug interactions. The total number of PEPFAR- The total number of PEPFAR- The total number of equal to the corted service delivery points that have integrated Family the this denominator is not collected through this indicator, ck would require triangulation with other indicators and
How to calculate annual total:	N/A. Data is reported only onc	e annually at Q4.
Disaggregations:		Numerator Disaggregations:
	Disaggregate Groups	Disaggregates
	Number of Service Delivery Points by Service Delivery Area [Required]	 HIV Testing Services service delivery points Care & Treatment (includes pediatric and adolescent care and treatment) service delivery points Antenatal Care and/or Maternity service delivery points Priority Population Prevention service delivery points Key Populations Service Delivery Points
		Denominator Disaggregations:
	Disaggregate Groups	Disaggregates
	N/A	N/A
Disaggregate descriptions & definitions:	related services. It offers one of testing and counseling; prever retroviral treatment (ART); scribealth services for people livin (PHDP), nutrition support, etc. populations and adolescent gimbile operations offering rour different HIV services within clorganizations (government, preconsidered to be individual set they are affiliated are consider PEPFAR service delivery poin 1. HIV Testing services - inclease to support quality can be made available with adolescent girls and young FP integration is targeting should be documented un 2. Care and Treatment (incluent this includes services with a spacing messages in the Arman services with a service services with a service services with a service service with a service service services with a service service service services with a service services with a service	delivery point uses PEPFAR funds to directly provide HIV- or more HIV-related services including but not limited to: HIV ntion of mother-to-child transmission of HIV (PMTCT); anti- eening and prophylaxis for opportunistic infections (OI); other g with HIV (e.g., positive health, dignity and prevention), and prevention activities for priority populations (key rls and young women). It can include fixed locations and/or tine and/or regularly scheduled services. Examples include inics, hospitals, health facilities and community-based ivate or NGO). Individual community health workers are not rvice delivery points. Rather, the organizations with which ed to be the service delivery point(s). Its for FP/HIV integration include the following: udes counselling (pre-test information and post-test propriate HIV services; and coordination with laboratory assurance and the delivery of correct results. FP services th HIV testing services, especially for key populations and g women as well as for HIV serodiscordant couples (even if key or priority populations, if occurring in HTS the integration

- Priority Population Prevention services this includes priority population programming, such as drop in centers and prevention sites focused on adolescent girls and young women (i.e., DREAMS). FP integration can also take place across the clinical cascade for priority populations, including care and treatment which would be recorded under care and treatment service delivery point.
 Key Population Prevention services this includes programming for Men who have sex
 - 5. Key Population Prevention services this includes programming for Men who have sex with men, Transgender people, Sex workers, and People who inject drugs, such as drop in centers. FP integration can also take place across the clinical cascade for key populations, including care and treatment which would be recorded under care and treatment service delivery point.

PEPFAR-support definition:

The PEPFAR support categories of DSD and TA-SDI do not apply. To report results for this indicator, it is expected that PEPFAR provides support to the HIV service delivery area

Definition: For this indicator, a "PEPFAR supported site" should include any facility site in the PEPFAR master facility list in DATIM which also reported any programmatic target or result during the same reporting period.

Definition: For this indicator, a "PEPFAR-Supported Service Delivery Point" at a site is a service delivery point that uses PEPFAR funds to provide HIV-related services. It offers one or more HIV-related services including but not limited to: HIV testing and counseling; prevention of mother-to-child transmission of HIV (PMTCT); anti-retroviral treatment (ART) and TB/HIV services. Examples include different HIV services within clinics, hospitals, health facilities and community-based organizations (government, private or NGO). These can also include fixed locations and/or mobile operations offering routine and/or regularly scheduled services.

- 1. Which service delivery points within supported facilities are providing integrated family planning services to people living with HIV or those at risk of acquiring HIV? (e.g., HIV prevention, HTS, C&T, PMTCT, KP, etc.)
- 2. What contraceptive services or methods are provided on site, and which contraceptive methods are provided through referral? Is there a tracking mechanism to ensure referrals are completed (e.g., that the client received the service)?
- 3. How do you ensure the quality of FP services offered at the site?

Description:	Number of people receiving post-gender-base	ed violence (GBV) clinical care based on the
Numerator:	minimum package Number of people receiving post-gender-based violence (GBV) clinical care based on the minimum package	This indicator DOES NOT include GBV prevention activities or non-clinical community-based GBV response.
Denominator:	N/A	N/A
Indicator changes (MER 2.0 v2.4 to v2.5):	Reporting frequency changed from annual	ıl to semi-annual
Reporting level:	Facility & Community	
Reporting frequency:	Semi-annual	
How to use:	PEP and EC) as a result of any GBV i.e. not li delivery activities. NOTE: This indicator DOES non-clinical community-based GBV response This indicator will enable PEPFAR to:	(e.g., shelter programs, case management).
	To determine the number of individuals the clinical partners.	at are suffering from GBV and reporting to
	To assess whether post-GBV clinical serv	
	 Gain an understanding of the uptake of poper PEPFAR countries. 	ost-GBV clinical services offered across
	 Provide important information to key stake mitigate women and girls' and other margi Support efforts to assess the impact of po 	inalized populations' vulnerability to HIV/AIDS. st-GBV clinical services by correlating the nese services over time with outcomes related
	 Identify programmatic gaps by analyzing t services, as well as the reach of services 	
How to collect:	Data sources are standard program monitorin spreadsheets and databases that national prouse.	
	Data should be collected continuously at the part ART, etc.) and aggregated in time for PEPFA	
	The indicator can be generated by counting the clinical care, disaggregated by the age group well as the type of service (sexual violence or provision (see below for disaggregation inform	and sex of the client receiving the service, as emotional/physical violence) and PEP
	To adequately capture the provision of these to be used wherever the services are offered. outcome of the initial assessment and the prospecifically, registries should collect both the completion and the patient's adherence.	These forms will need to track both the vision of referrals or services. For PEP
	Special considerations: As outlined in the P and Response in PEPFAR Programs all programs to protect the dignity, rights, and well-b GBV. There are four fundamental principles for programs and specific actions for putting thes as follows:	rams seeking to address GBV must first and eing of those at risk for, and survivors of,

	 Do no harm Privacy, confidentiality, and Meaningful engagement of Accountability and M&E 	d informed consent f people living with HIV (PLHIV) and GBV survivors
How to review for data quality:		of the disaggregations: The number of people receiving post- reater or equal to the sum of each individual disaggregate
	Total sexual violence numerat period.	or ≥ PEP age/sex disaggregates for the same reporting
How to calculate annual total:	Sum across both reporting per reported in Q1-Q2 of the same	riods; de-duplicating unique individuals already reached and e fiscal year in Q4 reporting.
Disaggregations:		Numerator Disaggregations:
	Disaggregate Groups	Disaggregates
	Violence Service Type by Age/Sex [Required]	 Sexual Violence by: <10 F/M, 10-14 F/M, 15-19 F/M, 20-24 F/M, 25-29 F/M, 30-34 F/M, 35-39 F/M, 40-44 F/M, 45-49 F/M, 50+ F/M, Unknown Age F/M Physical and/or Emotional Violence by: <10 F/M, 10-14 F/M, 15-19 F/M, 20-24 F/M, 25-29 F/M, 30-34 F/M, 35-39 F/M, 40-44 F/M, 45-49 F/M, 50+ F/M, Unknown Age F/M
	Number of People Receiving Post-Exposure Prophylaxis (PEP) Services by Age/Sex (Disaggregate of the Sexual Violence Service Type) [Required]	 Received PEP by: <10 F/M, 10-14 F/M, 15-19 F/M, 20-24 F/M, 25-29 F/M, 30-34 F/M, 35-39 F/M, 40-44 F/M, 45-49 F/M, 50+ F/M, Unknown Age F/M
		Denominator Disaggregations:
	Disaggregate Groups	Disaggregates
	N/A	N/A
Disaggregate descriptions & definitions:	country to country, in addition (e.g., lacerations, broken bone the minimum package of post-of the client's specific needs. To care services that must be in post-of the client's specific needs. To care services that must be in post-of the client's specific needs. To care services that must be in post-of the provision of Clinical Service (commodities, and ability to the specific service) Rapid HIV testing with reference needs and services and services of the provision of Clinical Needs (counted under the sexual vice needs. The minimum provision of the minimum provi	care): Although guidelines for post-rape care will vary from to treatment of serious or life-threatening medical issues as) and the necessary forensic interviews and examinations, rape care services should always begin with an assessment The following represents the Minimum Package for post-rape place to count under this indicator: The see: (all of the following must be in place, including relevant to count individuals—independent of whether individuals use erral to care and treatment as appropriate (PEP) for HIV if person reached within the first 72 hours

always begin with an assessment of the client's specific needs and include, as appropriate. The following represents the Minimum Package for other post-GBV care services that must be in place to count under this indicator:

- Provision of Clinical Services: (all the following must be in place and available to count persons—independent of whether people use the specific service)
- Rapid HIV testing with referral to care and treatment as appropriate (Please note that
 individuals should also be counted under the MER HIV testing and counseling indicator
 (i.e., # of individuals who received HIV testing and counseling services and received
 their results).
- STI screening/testing and treatment
- Counseling (other than for HIV counseling and testing)

For both Sexual violence and Physical and/or emotional violence: These cannot be counted for the indicator alone, however where applicable should be offered:

- Longer-term psycho-social support (e.g., peer support groups)
- Legal counsel
- Police
- Child protection services
- Economic empowerment

Number of People Receiving Post-exposure prophylaxis (PEP) Services Description:

PEP service provision should only be counted under this indicator if the individual receives PEP treatment (i.e., drugs) in accordance with international and/or national protocols, guidelines, etc., and if the individual **completes** the full course of treatment. If an individual is provided with PEP, completes the full course of treatment (and meets the other criteria detailed within this indicator reference sheet) the individual should be counted under this GBV care indicator. The individual should not be additionally counted under other MER treatment indicators (e.g., # of individuals new on ART; # of individuals ever on ART, etc.) PEP is intended to prevent HIV infection, while other MER treatment indicators monitor ARV provision to those who are HIV positive.

PEPFAR-support definition:

Standard definition of DSD and TA-SDI used.

<u>Provision of key staff or commodities for GEND_GBV includes</u>: ongoing procurement of commodities (e.g., ARVs, rapid HIV test kits, STI testing or treatment commodities) or funding of salaries (partial or full) for HCW actively delivering the components of GBV care in accordance with international or national protocols or guidelines [i.e., physicians, nurses, and other health care workers who can assess GBV and provide treatment and appropriate referrals.

Ongoing support for GEND_GBV service delivery improvement includes: mentoring and supportive supervision, training, guidance development, site level QA/QI, regular assistance with monitoring and evaluation functions and data quality assessments, or commodity consumption forecasting and supply management.

- How are GBV cases identified in the community and/or at the facility? If cases are identified at the community, how are they referred to a facility for post-GBV clinical care?
- 2. Of those coming in for services who are screened and disclose sexual violence, what proportion receive PEP? What proportion of those who disclose sexual violence refuse PEP?
- 3. Is site level data on the type of violence disclosed collected? If so, please provide available data in the narratives on the proportion that disclose physical and/or emotional violence, and of those choose to receive services.
- 4. What proportion of clients experienced both sexual and physical/emotional violence?
 - a. Note: If clients experience both sexual and physical/emotional violence, they should only be counted under sexual violence to ensure that there is no duplication.

Description:	Number of people who inject of least 6 months	lrugs (PWID) on	medication-assisted therapy (MAT) for at	
Numerator:	Number of people who inject drugs (PWID) on medication-assisted therapy (MAT) for at least 6 months within the reporting period This indicator provides information on the total number of individuals who have been on treatment for at least 6 months within the reporting period.			
Denominator:	N/A			
Indicator changes (MER 2.0 v2. to v2.4):	None			
Reporting level:	Facility			
Reporting frequency:	Annually			
How to use:	highly effective in reducing opi people at risk for HIV. In additi who are on ART. Therefore, al have access to this service. The enhance access to HIV-specifito ARV treatment programs, Pharm reduction services. Implementing partners provided metals are reducted to the services being provided metals.	oid use and the on, MAT can he I people who ar ne implementation of services for PMTCT for femal of MAT referralseet the KP_MAT is erefer to the "	tered, medication-assisted therapy (MAT) is injecting behaviors that put opioid-dependent elp improve continuity of treatment for those e dependent on opioids should be offered and on of MAT programs should facilitate and WID including HIV testing services, linkages le PWID, and a range of other prevention and s-only should not use this indicator unless it T_TA requirement outlined in the PEPFAR-'KP_PREV" indicator to see if the services tor as well.	
How to collect:	medication-assisted therapy (eto treat drug dependency) for a data for this indicator can be gourrently receiving MAT or recaccordance with the nationally the end of the reporting period Count all individuals who have die, or experience interruption MAT within the reporting period	e.g., methadone at least six mont enerated by cou eived at least 6 approved treate completed at le in t, as long as d. Do not count	I number of individuals who have been on by, buprenorphine, or buprenorphine/naloxone ths within the reporting period. Consequently, unting the number of individuals who are months of MAT in the reporting period in ment protocol (or WHO/UNAIDS standards) at east 6 months of MAT even if they drop-out, they completed the minimum of 6 months individuals who initiate treatment too late in mum of 6 months by the time of reporting.	
How to review for data quality:	This indicator makes use of program data as part of an on-going cohort. The MAT register and/or patient-level data can be used to determine the number of people starting MAT in the defined period, as a cohort, and the number of those who are still in treatment 6 month and who were on MAT for at least six months during the reporting period. Data should be reviewed regularly for the purposes of program management, to monitor progress towards achieving targets, and to identify and correct any data quality issues.			
How to calculate annual total:	N/A. Data is reported only onc	•		
Disaggregations:		Numerator Dis	saggregations:	
	Disaggregate Groups		Disaggregates	
	Sex	MaleFemale		

	Denominator Disaggregations:	
	Disaggregate Groups Disaggregates	
	N/A	N/A
Disaggregate descriptions & definitions:	N/A	
PEPFAR-support definition:	methadone or any other medic dependence, or funding for sa managers). Staff who are resprecords (paper or electronic) of MOH and donor reporting requirementoring support for MAT service mentoring and supportive supportiv	nodities for PWID on MAT includes: procurement of cation assisted options for the treatment of opioid laries of personnel delivering the service (i.e., HCW, program consible for the completeness and quality of routine patient can be counted here; however, staff who exclusively fulfill
Guiding narrative questions:	· ·	nitiated MAT too late in this reporting period (at least 6

Number of key populations reached with individual interventions designed for the target population Number of key populations reached with individual and/or small group-level HIV prevention interventions designed for the target population N/A In order to streamline KP disaggregates across disaggregations were updated to: FSW, MSM, closed settings. The disaggregations of TG SW PWID male, and PWID female were retired. Clarifying language was added to the KP by Te Facility & Community	The numerator can be generated by counting the number of unique individuals from an activity who are reached with prevention interventions designed for the intended key population. s the clinical cascade, KP_PREV PWID, TG, and People in prisons and other
Number of key populations reached with individual and/or small group-level HIV prevention interventions designed for the target population N/A In order to streamline KP disaggregates across disaggregations were updated to: FSW, MSM, closed settings. The disaggregations of TG SW PWID male, and PWID female were retired. Clarifying language was added to the KP by Te	counting the number of unique individuals from an activity who are reached with prevention interventions designed for the intended key population. s the clinical cascade, KP_PREV PWID, TG, and People in prisons and other
 In order to streamline KP disaggregates across disaggregations were updated to: FSW, MSM, closed settings. The disaggregations of TG SW PWID male, and PWID female were retired. Clarifying language was added to the KP by Temporary 	PWID, TG, and People in prisons and other
disaggregations were updated to: FSW, MSM, closed settings. The disaggregations of TG SW PWID male, and PWID female were retired. Clarifying language was added to the KP by Te	PWID, TG, and People in prisons and other
Facility & Community	esting Type disaggregate.
Semi-Annually	
This indicator provides information on the total numindividual-level and/or small-group level intervention reach of key populations and may help understand PEPFAR-supported KP prevention programs when available. Small-group intervention is defined as less than or setting. HIV testing services (HTS) or referring an individual once during the reporting period and/or in accordar individual had previously been tested positive for H positive, then HTS provision or referral to HTS will. A partner may count an individual (with unknown H negative) as having received a prevention activity in HTS AND at least one additional listed prevention are porting period. If an individual is already known to she should receive at least one of the interventions as being counted under this indicator.	n(s). This indicator will help determine the the relative saturation (coverage) of reliable population size estimates are equal to 25 individual attendees in one all to HTS is required to be offered (at least note with WHO/national guidance) unless the lIV. If the individual is self-identified as HIV not be a required element of this indicator. IIV serostatus or self-identified as HIV fi they have provided, offered, or referred to activities below (outside of HTS) during the be HIV positive at the time of the outreach, is listed in the table (outside of HTS) to qualify
Prevention Interventions Offer or refer to HTS* (Reconstruction) Targeted information, education (IEC) Outreach/Empowerment Condoms	for Key Populations quired)
S Foil F	HIV testing services (HTS) or referring an individual once during the reporting period and/or in accordance during the reporting period and/or in accordance during the reporting period and/or in accordance during the reporting period and previously been tested positive for Hoositive, then HTS provision or referral to HTS will apartner may count an individual (with unknown Honegative) as having received a prevention activity in HTS AND at least one additional listed prevention are porting period. If an individual is already known to solve should receive at least one of the interventions as being counted under this indicator. The table below lists the prevention interventions the HTS referral). Prevention Interventions Offer or refer to HTS* (Reconstructions) Targeted information, education of the interventions of the intervention of the interventio

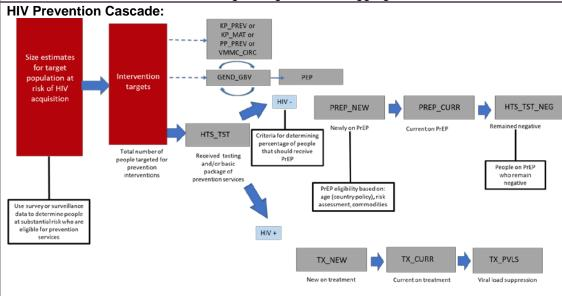
Offer or refer to screening and vaccination for viral hepatitis Offer or refer to Reproductive Health (Family Planning: PMTCT), if applicable Refer to medication-assisted therapy (MAT), if applicable Offer or refer to needle syringe program (NSP), if applicable *Partner should also report the number of individuals tested under the indicator "HTS TST" if HTS was conducted (and results were given) as part of the outreach activity. If it was a documented complete HTS referral to the facility, it can be counted as HTS TST TA. Please refer to the HTS TST indicator definition sheet for details. Tracking systems must be able to reduce double-counting of individuals in a reporting period. How to collect: The numerator can be generated by counting the number of de-duplicated individuals who were reached and had completed the appropriate prevention intervention(s) designed for the intended key population. For example, this means that when a unique individual receives HTS referral plus condoms and lubricant at more than one occasion during the reporting period, the person **is counted only once** for being reached for this indicator. Furthermore, de-duplication of all returning beneficiaries within the Q3-Q4 reporting period (April 1 - September 30) will also need to take place in Q4 reporting if they had already been counted under KP PREV in Q1-Q2 of the same fiscal year. For example, if an individual had received prevention interventions under KP_PREV through PEPFAR-supported program in January 2020 and was counted as being reached in FY20 Q2 reporting cycle, and this same individual was later reached with prevention services again by PEPFAR-supported program in June 2020, that individual should NOT be reported again in the FY20 Q4 reporting period. This de-duplication is critical to accurately track the ANNUAL number of unique individuals reached by PEPFAR within a given fiscal year. Trend analysis of past performance of KP_PREV data will be adversely affected with the change in frequency of KP_PREV reporting from annually to semi-annually if this de-duplication is ignored (i.e., annual number of KP_PREV reported within the same fiscal year would be inflated as the same individual would be counted twice if this de-duplication does not occur at Q4 reporting). If possible, a unique identifier can be assigned. The use of a unique identifier can help programs monitor the frequency of contact/outreach of a single individual over time (i.e., Beneficiary A with unique identifier AW0901 had four documented outreach visits in FY20 but was only counted once under KP_PREV in FY20). Data should be reviewed regularly for the purposes of program management, to monitor How to review for data quality: progress towards achieving targets, and to identify and correct any data quality issues. Potential data quality issues with KP_PREV are: Numerator The Numerator is = to the sum of the disaggregation: The number of KP reached with individual and/or small-group level preventive interventions should be equal to the sum of KP disaggregates. o Despite persons potentially falling into more than one KP disaggregate (e.g., FSW who injects drugs), implementing partners should be instructed to report an individual in only one KP category with which s/he is most identified. How to calculate Sum across both reporting periods; de-duplicating unique individuals already reached and annual total: reported in Q1-Q2 of the same fiscal year in Q4 reporting. **Numerator Disaggregations:** Disaggregations: **Disaggregate Groups Disaggregates KP Type** MSM [Required] TG Female SW **PWID**

People in prisons and other closed settings

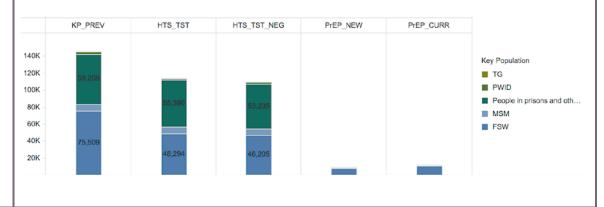
	KP Type by Testing Services [Required]	 KP known positive by MSM, TG, FSW, PWID, people in prisons and other closed settings; KP was newly tested and/or referred for testing by MSM, TG, FSW, PWID, people in prisons and other closed settings; KP declined testing and/or referral by MSM, TG, FSW, PWID, people in prisons and other closed settings ominator Disaggregations:
	Disaggregate Groups	Disaggregates
	N/A	N/A
Disaggregate	KP Type by Testing Services Disage	gregates Definitions:
descriptions & definitions:	indicated because they are known verified, if possible, for all person period. Implementing partners sometimes information) on whether the HIV positive in previous reporting period. Newly Tested and/or Referred whom HIV testing is indicated between the provious reporting periods.	n each key population type for whom HIV testing is not wn to be HIV-positive. HIV-positive test results should be ns accessing HIV prevention services during the reporting hould maintain records (without personally identifiable r-positive client is linked to treatment. Patients tested riods should be counted as Known Positives. for Testing: Persons within each key population type for ecause they do not know their HIV status or their last HIV-smonths ago (or more/less frequently as indicated by
	National Guidelines) should eith where and when they can access be made to ensure the client is I where possible the completed retesting). Note: Persons who access in the reporting period should all additional prevention services depend on the complete of the complete o	er be offered an HIV test on site or given information about as an HIV test at another nearby clinic. Every attempt should inked with HIV testing services that are KP-friendly, and eferral should be documented (i.e., the client accessed HIV test testing and whose results are newly tested HIV-positive so be counted under "newly tested" even if they return for uring that reporting period. **ral: Persons who, after explaining the benefits of HIV
	National Guidelines), decline to offered. Although every attempt as part of the package of HIV pr friendly sites, programs should a Clients who decline testing and/as the benefits of HIV testing we offered.	g every 3-6 months (or more/less frequently as indicated by be tested on-site or referred to a site where HIV testing is should be made to support key populations with HIV testing evention services and to provide HIV testing on site or KP-also respect the autonomy of clients to decline this service. For referral can still receive other prevention services, as long ere explained and testing or a referral for testing was
PEPFAR-support definition:	Standard definition of DSD and TA-	SDI used.
deminion.	procurement of critical commodities salaries of personnel providing any navigators, outreach workers, prograquality of routine patient records (pa	s for KP receiving HIV prevention services include: ongoing such as test-kits, condoms, lubricants, or funding for of the prevention package components (i.e., peer am managers). Staff responsible for the completeness and per or electronic) can be counted here; however, staff who corting requirements cannot be counted.
	supervision; training; organizational training curricula, prevention guidan and follow-up to ensure fidelity to the evaluation functions and data quality management.	among KP improvement includes: mentoring and supportive strengthening; QA/QI; program design like development of ce development, or standard operating procedures (SOPs) e program design; regular assistance with monitoring and y assessments; or condom forecasting and supply
Guiding narrative questions:	Did the IMs de-duplicate all retu counted in Q1-Q2 of this fiscal y	rning beneficiaries in Q3-Q4 who have already been ear? If not, why not?

- 2. Are there mechanisms in place (i.e., unique identifier) in which IMs can de-duplicate multiple outreach encounters within a fiscal year? What are these mechanisms? If mechanisms are not in place, how does the IM report individuals and not encounters within the fiscal year?
- 3. Do the testing service disaggregations equal the total number of KP_PREV reported? If not, why not?
- 4. What were the barriers in collecting testing service disaggregations for this indicator?

Data Visualization & Use Examples:



KP Prevention Cascade:



OVC_SER\					
Description:	Number of beneficiaries servaffected by HIV	ved by PEPFAR C			
Numerator:	Number of beneficiaries serv OVC programs for children a affected by HIV		Program I 1. OVC Gradu careg 2. DREA	erator is the sum of the follow Participation Status disaggre Comprehensive Active and Juated beneficiaries (children Ivers) AMS beneficiaries Preventive beneficiaries	gates:
Denominator:	N/A				
Indicator changes (MER 2.0 v2.4 to v2.5):	 program models: OVC 0 Added new disaggregate years who are completing intervention and caregiv Revised guiding narrativ 	Comprehensive, De to distinguish being secondary educers aged 18+. Te questions.	REAMS, O tween OVC cation or an	neficiaries in the three OVC_ VC Preventive. C child beneficiaries aged 18 approved economic strengt ance and new disaggregates	-20 hening
Reporting level:	Facility & Community				
Reporting frequency:	Semi-Annually				
How to use:	One of PEPFAR's mandates who are otherwise directly a prevalence and may be vuln authorization). To meet this programming serves the dua and adolescents and their famortality. COP20 Guidance details an responds to the current stag implement this framework, the children's vulnerabilities and OVC Preventive, and DREA number of individuals receiv affected by HIV/AIDS across	ffected by the dise- erable to the dise- mandate, PEPFAl al purposes of miti- milies, as well as approach to risk a e of the HIV/AIDS hree distinct but co provide appropria MS (Figure 1). OV ing PEPFAR OVO is these three mode	ease, or who ase or its so R's Orphan gating the i preventing and resilien pandemic pandemic omplements ate support /C_SERV is 5 program sels.	o live in areas of high HIV ocioeconomic effects" (PEPF s and Vulnerable Children (Compact of HIV/AIDS on childred HIV/AIDS-related morbidity and the child's needs. To ary models are required to a services: OVC Comprehens a direct (output) measure coervices for children and family	FAR DVC) en and ddress ive, of the
	OVC Comprehensive	OVC Prevent	ive	DREAMS	
		Group-based Boys & girls aged 9-14 burden SNUs Single evidence-based ammatically be in multiple novC_SERV categories are	intervention		
	served by the OVC ComUnderstand the program	of OVC beneficiarion oprehensive Progr oparticipation stat	am. us (i.e. activ	sex and program status) that ve, graduated) or Comprehensive Program.	t were

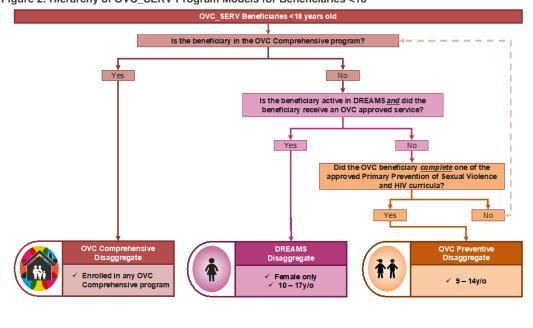
- Assess the ratio of caregivers to children or adolescent beneficiaries within the OVC Comprehensive Program.
- Identify the number of children aged 9-14 years that exclusively received an approved primary prevention of HIV and sexual violence intervention (i.e. primary prevention of both HIV and sexual violence) through the OVC Preventive Program.
- Gain an understanding of the number of AGYW enrolled in DREAMS that received one
 or more eligible OVC services as part of their DREAMS core package of
 services/interventions.
- Ensure that the program implementation is matching the needs of the community needs.

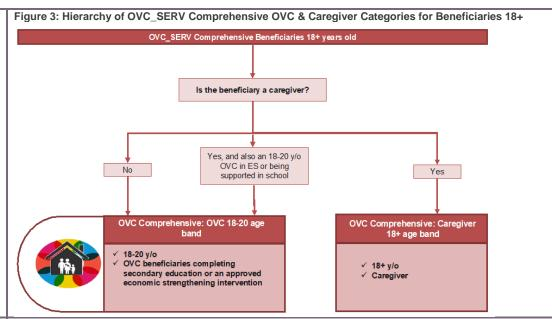
Determining Which Model(s) to Report Under

To ensure that individual children and adolescents are not double-counted under this indicator, the following hierarchy of the OVC_SERV program models must be followed when reporting on OVC_SERV (Figures 2 & 3). Example scenarios are below:

- A 14-year-old girl is enrolled in the OVC Comprehensive Program, is an active DREAMS beneficiary, and has completed an approved primary prevention of HIV and sexual violence intervention. She should be reported exclusively in the "OVC Comprehensive" disaggregate.
- A 10-year-old boy is enrolled in the OVC Comprehensive Program and also completes an approved primary prevention of HIV and sexual violence intervention. He should be reported exclusively under the "OVC Comprehensive" disaggregate.
- A 13-year-old girl is an active DREAMS beneficiary, completes an approved primary prevention of HIV and sexual violence intervention, and is NOT enrolled in the OVC Comprehensive Program. She should be reported exclusively under the "DREAMS" disaggregate.
- A 12-year-old boy completes an approved primary prevention of HIV and sexual violence intervention and is not enrolled in the OVC Comprehensive program. He should be reported exclusively under the "OVC Preventive" disaggregate.
- A 19-year-old female is completing secondary education with OVC program support and is the caregiver of a child in the OVC Comprehensive program. Both her and her child should be reported as "OVC" under the "OVC Comprehensive" disaggregate.







How to collect:

Data sources include PEPFAR OVC program registers and other records of program data generated by implementing partners (IPs). Implementing partners' registers need to record sex and ages of children and caregivers who meet the criteria for the disaggregates included in this indicator (e.g. participation status, program model). Use of a unique ID system is recommended. All agencies and IPs receiving HKID funding are required to report on this indicator. Additionally, agencies and IPs implementing approved primary prevention of HIV and sexual violence interventions (e.g. OVC Preventive) are required to report on this indicator regardless of funding source.

Each individual should be counted only once under OVC_SERV in the reporting period. Please follow the hierarchy detailed in Figures 2 & 3 to ensure that each individual is reported under only one program model (i.e. OVC Comprehensive, DREAMS, or OVC Preventive). Efforts will need to be made to de-duplicate OVC_SERV data in SNUs with multiple IPs implementing the various program models.

For those reported under OVC Comprehensive, IPs must record the participation status of children and caregivers (i.e. active or graduated) or if they are transferred out to a PEPFAR-supported partner, transferred out to a non-PEPFAR supported partner, or exited without graduation. The program participation status and transfer/exit disaggregate categories are mutually exclusive.

How to review for data quality:

Review PEPFAR OVC implementing partners' results to ensure that there is no double counting between program models (e.g. OVC Comprehensive, DREAMS, OVC Preventive) and between program participation status and transfer/exit disaggregate categories within OVC Comprehensive.

Review IP and site results for deviations from one period to the next which may indicate rapid exit and entry of beneficiaries or high sudden graduation rate in one, versus another period.

How to calculate annual total:

This is a <u>snapshot</u> indicator. Individuals should only be counted once by each partner at Q4 reporting. Individuals should only be counted under one OVC program model at Q4 reporting (see Figures 2 & 3).

Q4 OVC_SERV = (OVC Comprehensive Active Q4 + Graduated Q4) + (DREAMS Q4) + (OVC Preventive Q4)

All disaggregates except for "active" under OVC Comprehensive are a snapshot for the entire fiscal year at the time of reporting. This includes graduated, exited, and transferred disaggregates under OVC Comprehensive; DREAMS; and OVC Preventive.

	precedence for where to coun without graduation at Q2 but h	orogram participation status at the end of Q4 should take t an individual (i.e., if a beneficiary was counted as exited and met the criteria to be counted as active at Q4, then they under the active category and not in the total reported for
Disaggregations:		Numerator Disaggregations:
	Disaggregate Groups	Disaggregates
	OVC Comprehensive	Program Participation Status
	[Required]	○ Active ■ OVC by: Unknown age F/M <1 F/M 1-
		■ OVC , by: Unknown age F/M, <1 F/M, 1- 4 F/M, 5-9 F/M, 10-14 F/M, 15-17 F/M,
		18-20 F/M
		■ Caregiver, by: 18+ F/M ○ Graduated
		■ OVC, by: Unknown age F/M, <1 F/M, 1-
		4 F/M, 5-9 F/M, 10-14 F/M, 15-17 F/M, 18-20 F/M
		■ Caregiver, by: 18+ F/M
		• • •
	OVC Exited or Transferred [Required]	 Transferred out to a PEPFAR-supported partner Transferred out to a non-PEPFAR supported partner
	[[reduired]	Exited without graduation
	DREAMS [Required]	Age/Sex: Unknown age F/M, 10-14 F/M, 15-17 F/M
	OVC Preventive [Required]	Age/Sex: Unknown age F/M, 5-9 F/M, 10-14 F/M
		Denominator Disaggregations:
	D: 1 0	
	Disaggregate Groups	Disaggregates
	N/A	N/A
Disaggregate descriptions & definitions:	N/A Please see Figures 2 & 3 to he beneficiaries under. Remember categories are mutually exclusive.	N/A elp determine which disaggregate category to report individual er that for the purposes of OVC_SERV reporting these
descriptions &	N/A Please see Figures 2 & 3 to he beneficiaries under. Remembe categories are mutually exclusive OVC COMPREHENSIVE	N/A elp determine which disaggregate category to report individual er that for the purposes of OVC_SERV reporting these usive.
descriptions &	N/A Please see Figures 2 & 3 to he beneficiaries under. Remember categories are mutually exclusive OVC COMPREHENSIVE Active: A child or caregiver with the second	N/A elp determine which disaggregate category to report individual er that for the purposes of OVC_SERV reporting these
descriptions &	N/A Please see Figures 2 & 3 to he beneficiaries under. Remembe categories are mutually exclusion. OVC COMPREHENSIVE Active: A child or caregiver wis service in each of the precedir reporting period can be counted.	N/A elp determine which disaggregate category to report individual er that for the purposes of OVC_SERV reporting these usive. ho has received at least one eligible PEPFAR OVC program
descriptions &	N/A Please see Figures 2 & 3 to he beneficiaries under. Remember categories are mutually exclusive: OVC COMPREHENSIVE Active: A child or caregiver we service in each of the precedir reporting period can be counted the preceding quarter. • Child beneficiaries ("OV")	N/A elp determine which disaggregate category to report individual er that for the purposes of OVC_SERV reporting these usive. ho has received at least one eligible PEPFAR OVC programing two quarters. New beneficiaries enrolled during the ed as active only if they have received at least one service in C") are defined as children and adolescents aged 0-17 years.
descriptions &	N/A Please see Figures 2 & 3 to he beneficiaries under. Remember categories are mutually exclusive: OVC COMPREHENSIVE Active: A child or caregiver we service in each of the precedir reporting period can be counted the preceding quarter. • Child beneficiaries ("OV Individuals aged 18-20 ye	N/A elp determine which disaggregate category to report individual er that for the purposes of OVC_SERV reporting these usive. ho has received at least one eligible PEPFAR OVC programing two quarters. New beneficiaries enrolled during the ed as active only if they have received at least one service in C") are defined as children and adolescents aged 0-17 years. ars are also included as "OVC" if they are completing
descriptions &	N/A Please see Figures 2 & 3 to he beneficiaries under. Remember categories are mutually exclusive: OVC COMPREHENSIVE Active: A child or caregiver was service in each of the precedir reporting period can be counted the preceding quarter. • Child beneficiaries ("OV Individuals aged 18-20 ye secondary education or arm or OVC aged 18-20 contents."	N/A elp determine which disaggregate category to report individual er that for the purposes of OVC_SERV reporting these usive. The has received at least one eligible PEPFAR OVC programing two quarters. New beneficiaries enrolled during the ed as active only if they have received at least one service in are also included as "OVC" if they are completing in approved economic strengthening intervention. Should be counted in the OVC 18-20 age/sex disaggregate,
descriptions &	N/A Please see Figures 2 & 3 to he beneficiaries under. Remembe categories are mutually exclusive: A child or caregiver we service in each of the precedir reporting period can be counted the preceding quarter. • Child beneficiaries ("OV Individuals aged 18-20 ye secondary education or an o OVC aged 18-20 rather than the Caregivers."	N/A elp determine which disaggregate category to report individual er that for the purposes of OVC_SERV reporting these usive. The has received at least one eligible PEPFAR OVC programing two quarters. New beneficiaries enrolled during the ed as active only if they have received at least one service in the ed as children and adolescents aged 0-17 years. The area also included as "OVC" if they are completing approved economic strengthening intervention. Should be counted in the OVC 18-20 age/sex disaggregate, aregiver 18+ age/sex disaggregate, even if they are caregivers
descriptions &	N/A Please see Figures 2 & 3 to he beneficiaries under. Remember categories are mutually exclusive. OVC COMPREHENSIVE Active: A child or caregiver wis service in each of the precedir reporting period can be counted the preceding quarter. • Child beneficiaries ("OV Individuals aged 18-20 ye secondary education or are conditions of the precedir reporting that the categories (see Figure 18-20). Caregivers fulfill the role of the secondary education.	N/A elp determine which disaggregate category to report individual er that for the purposes of OVC_SERV reporting these usive. The has received at least one eligible PEPFAR OVC programing two quarters. New beneficiaries enrolled during the end as active only if they have received at least one service in the end as children and adolescents aged 0-17 years. The area are also included as "OVC" if they are completing approved economic strengthening intervention. Should be counted in the OVC 18-20 age/sex disaggregate, are giver 18+ age/sex disaggregate, even if they are caregivers rigure 3). To parent or guardian to a child beneficiary. For OVC_SERV,
descriptions &	N/A Please see Figures 2 & 3 to he beneficiaries under. Remembe categories are mutually exclusive. OVC COMPREHENSIVE Active: A child or caregiver wiservice in each of the precedir reporting period can be counted the preceding quarter. • Child beneficiaries ("OV Individuals aged 18-20 ye secondary education or are counted to the precedir reporting from the counter than the Category education or are countered to the counter than the Category education or are countered to the	elp determine which disaggregate category to report individual er that for the purposes of OVC_SERV reporting these usive. The hot has received at least one eligible PEPFAR OVC programing two quarters. New beneficiaries enrolled during the end as active only if they have received at least one service in the end as children and adolescents aged 0-17 years. Ears are also included as "OVC" if they are completing in approved economic strengthening intervention. Should be counted in the OVC 18-20 age/sex disaggregate, are giver 18+ age/sex disaggregate, even if they are caregivers Figure 3). In parent or guardian to a child beneficiary. For OVC_SERV, than two primary caregivers per household. In most cases,
descriptions &	N/A Please see Figures 2 & 3 to he beneficiaries under. Remembe categories are mutually exclusive. OVC COMPREHENSIVE Active: A child or caregiver who service in each of the precedir reporting period can be counted the preceding quarter. • Child beneficiaries ("OV Individuals aged 18-20 yes econdary education or an over the over a counted themselves (see Figure 18-20). • Caregivers fulfill the role of the should be no more to given the vulnerability states.	N/A elp determine which disaggregate category to report individual er that for the purposes of OVC_SERV reporting these usive. The has received at least one eligible PEPFAR OVC programing two quarters. New beneficiaries enrolled during the end as active only if they have received at least one service in the end as children and adolescents aged 0-17 years. The area are also included as "OVC" if they are completing approved economic strengthening intervention. Should be counted in the OVC 18-20 age/sex disaggregate, are giver 18+ age/sex disaggregate, even if they are caregivers rigure 3). To parent or guardian to a child beneficiary. For OVC_SERV,
descriptions &	N/A Please see Figures 2 & 3 to he beneficiaries under. Remember categories are mutually exclusive. OVC COMPREHENSIVE Active: A child or caregiver we service in each of the precedir reporting period can be counted the preceding quarter. • Child beneficiaries ("OV Individuals aged 18-20 ye secondary education or are condition of the precedir of	elp determine which disaggregate category to report individual er that for the purposes of OVC_SERV reporting these estive. The has received at least one eligible PEPFAR OVC programing two quarters. New beneficiaries enrolled during the ed as active only if they have received at least one service in each as active only if they have received at least one service in each as are also included as "OVC" if they are completing in approved economic strengthening intervention. Should be counted in the OVC 18-20 age/sex disaggregate, aregiver 18+ age/sex disaggregate, even if they are caregivers rigure 3). In parent or guardian to a child beneficiary. For OVC_SERV, than two primary caregivers per household. In most cases, us of the households PEPFAR serves, there is likely to be r. While adults or household members who are not caregivers or guardian may indirectly benefit from program support or
descriptions &	N/A Please see Figures 2 & 3 to he beneficiaries under. Remember categories are mutually exclusive. OVC COMPREHENSIVE Active: A child or caregiver was service in each of the precedir reporting period can be counted the preceding quarter. • Child beneficiaries ("OV Individuals aged 18-20 yes econdary education or an OVC aged 18-20 yes rather than the Cathemselves (see Figure 18 there should be no more to given the vulnerability state only one primary caregive fulfilling the role of parent access a one-time service.	elp determine which disaggregate category to report individual er that for the purposes of OVC_SERV reporting these usive. The ho has received at least one eligible PEPFAR OVC programing two quarters. New beneficiaries enrolled during the ed as active only if they have received at least one service in the ed as active only if they have received at least one service in ears are also included as "OVC" if they are completing approved economic strengthening intervention. Should be counted in the OVC 18-20 age/sex disaggregate, aregiver 18+ age/sex disaggregate, even if they are caregivers rigure 3). To parent or guardian to a child beneficiary. For OVC_SERV, than two primary caregivers per household. In most cases, us of the households PEPFAR serves, there is likely to be r. While adults or household members who are not caregivers or guardian may indirectly benefit from program support or to they should not be counted, as that does not meet the
descriptions &	N/A Please see Figures 2 & 3 to he beneficiaries under. Remember categories are mutually exclusions are mutually exclusions. OVC COMPREHENSIVE Active: A child or caregiver wiservice in each of the precedir reporting period can be counted the preceding quarter. • Child beneficiaries ("OV Individuals aged 18-20 yes secondary education or are one of the overall overall overall of the overall of the overall overal	elp determine which disaggregate category to report individual er that for the purposes of OVC_SERV reporting these usive. The ho has received at least one eligible PEPFAR OVC programing two quarters. New beneficiaries enrolled during the ed as active only if they have received at least one service in the ed as active only if they have received at least one service in the ed as active only if they have received at least one service in they are also included as "OVC" if they are completing approved economic strengthening intervention. Should be counted in the OVC 18-20 age/sex disaggregate, aregiver 18+ age/sex disaggregate, even if they are caregivers regiver 3). To parent or guardian to a child beneficiary. For OVC_SERV, than two primary caregivers per household. In most cases, us of the households PEPFAR serves, there is likely to be r. While adults or household members who are not caregivers or guardian may indirectly benefit from program support or they should not be counted, as that does not meet the mary caregivers' access to critical services and support.
descriptions &	N/A Please see Figures 2 & 3 to he beneficiaries under. Remember categories are mutually exclusional exclusions. Provided the procedure of the preceding period can be counted the preceding quarter. • Child beneficiaries ("OV Individuals aged 18-20 yes secondary education or an OVC aged 18-20 rather than the Cathemselves (see Figure 18 there should be no more to given the vulnerability stated only one primary caregive fulfilling the role of parent access a one-time service intention of increasing primers. • All active OVC Comprehese are mutually exclusive primers.	elp determine which disaggregate category to report individual er that for the purposes of OVC_SERV reporting these usive. The ho has received at least one eligible PEPFAR OVC programing two quarters. New beneficiaries enrolled during the end as active only if they have received at least one service in the end as active only if they have received at least one service in the end as children and adolescents aged 0-17 years. The area also included as "OVC" if they are completing in approved economic strengthening intervention. Should be counted in the OVC 18-20 age/sex disaggregate, aregiver 18+ age/sex disaggregate, even if they are caregivers figure 3). To parent or guardian to a child beneficiary. For OVC_SERV, than two primary caregivers per household. In most cases, us of the households PEPFAR serves, there is likely to be r. While adults or household members who are not caregivers or guardian may indirectly benefit from program support or they should not be counted, as that does not meet the mary caregivers' access to critical services and support. The ensive beneficiaries (both children and caregivers) must: that has been developed or updated in the last 12 months is progress towards the graduation benchmarks (see details on

- Have received directly from the project, was facilitated to obtain, or has a completed referral for at least one intervention in each of the preceding two quarters (see <u>Appendix E</u> for illustrative eligible interventions; if a service is not included on this list, the partner must seek and receive approval from local USG funding agency and note this in the OVC_SERV narrative).
 - Intake assessment, enrollment, subsequent assessments including HIV risk assessment, case plan development, and case plan monitoring are considered critical administrative processes rather than services, but remain critical to ensuring provision of needs-based services in a timely manner.
- In addition, child beneficiaries ("OVC") aged 0-17 years and OVC aged 18-20 years completing secondary education or an approved economic strengthening intervention must:
 - Be monitored at least quarterly, but as often as is necessary according to the child's safety, schooling, stability, and health status. Monitoring includes establishing contact in person, or virtually where needed, to ensure that the case plan is progressing, and documentation of this contact is recorded in the case plan.

Graduated: The point at which a household enrolled in a PEPFAR OVC Comprehensive Program is deemed to have become more resilient and is no longer in need of PEPFAR OVC project-provided services. For caregivers and child beneficiaries to be counted as an individual graduated in DATIM, all child and all caregiver beneficiaries in a household must meet all applicable (age and HIV status specific) graduation benchmarks established by PEPFAR for improving resiliency in the household.

- At Q2: Report the number of children and caregivers that graduated from the OVC program in previous two quarters. At Q4: Report the number of children and caregivers that graduated from the OVC program in the past four quarters.
- For the purposes of graduation, a household is defined as all children in the household/family unit less than age 18 years who based on risk assessment are enrolled in the OVC project and their caregiver(s) (not to exceed two people fulfilling the role of parent or quardian per household/family unit).
- PEPFAR guidance for graduation from an OVC project includes the following eight benchmarks (Figure 4) which align with the illustrative services in <u>Appendix E</u>. Please see <u>Appendix F</u> for additional details, definitions, and data sources for each minimum required benchmark. Countries may include additional benchmarks based on local criteria for achieving stability, but the eight global benchmarks are a minimum requirement.

Figure 4: Minimum Required Graduation Benchmarks

Benchmarks	Beneficiaries				House-	
	All ages	HIV+	10–17 years	0–4 years	School age	hold
Known HIV status (or test not required)	√					
2. Virally suppressed		✓				
3. Knowledgeable about HIV prevention			✓			
4. Not malnourished				✓		
5. Improved financial stability						√
6. No violence						√
7. Not in a child-headed household						✓
8. Children in school					√	

Exited or Transferred:

- Data reported into the Exited or Transferred disaggregate should only include beneficiaries exiting or transferring from the OVC Comprehensive program. However, the Exited or Transferred disaggregate will not be included in the OVC Comprehensive total. The OVC Comprehensive total includes only active and graduated beneficiaries.
- At Q2: Report the number of children and caregivers that exited or transferred from the OVC program in previous two quarters. At Q4: Report the number of children and caregivers that exited or transferred from the OVC program in the past four quarters.
- "Transferred out to a non-PEPFAR-supported partner" is defined as when a child or caregiver beneficiary has transitioned to programs that are not PEPFAR funded. These could include country-led services or other donor-funded programs.
- "Transferred out to a PEPFAR-supported partner" is defined as when a child or caregiver beneficiary has transitioned from the support of one PEPFAR partner to another PEPFAR partner.
- "Exited without graduation" is defined as when a child or caregiver has not received
 program services in each of the past two preceding quarters or is lost-to-follow up, relocated, died, or the child has aged-out of the program without the household meeting
 graduation benchmarks from the PEPFAR OVC program.

DREAMS

- Active DREAMS beneficiaries aged 10-17
 - To be counted under this disaggregate, an active DREAMS beneficiary who is not otherwise actively enrolled in the OVC Comprehensive Program must receive a DREAMS service/intervention that is also included in the list of OVC_SERV illustrative services (Appendix E).
 - At Q2: Report those that received an eligible OVC intervention in the previous two quarters. At Q4: Report those that received an eligible OVC intervention in the past four quarters.
 - These individuals are not required to have an OVC case plan or to be monitored using the OVC graduation benchmarks. Active DREAMS beneficiaries should also be counted under the AGYW_PREV indicator according to their layering status.
 - Active DREAMS beneficiaries aged 18+ who are not otherwise actively enrolled in the OVC Comprehensive Program should <u>NOT</u> be counted under OVC SERV.

OVC PREVENTIVE

Prevention of HIV and sexual violence are important services that fit under the core components of the OVC program. Delivery of these services may differ from the OVC Comprehensive model. Individuals counted in this disaggregate are:

- Children aged 9-14 who have completed <u>only</u> a primary prevention of HIV & sexual violence intervention
 - These individuals are not otherwise actively receiving services in the OVC Comprehensive program and are not active DREAMS beneficiaries. Therefore, they are not required to have an OVC case plan or to be monitored using the OVC graduation benchmarks.
 - At Q2: Report the number of children that have completed an approved primary prevention intervention in the past two quarters. At Q4: Report the number of children that have completed an approved primary prevention intervention in the past 4 quarters.
 - O Approved primary prevention of sexual violence and HIV interventions are as follows: Families Matter Program, Parenting for Lifelong Health (also known as Sinovuyo), Coaching Boys into Men, IMpower (also known as No Means No Worldwide), and Stepping Stones (editions or adaptations which are developmentally appropriate and include adequate citations). Countries are strongly encouraged to implement one of these five pre-approved curricula. All other curricula used for 9-14 primary prevention must be approved by S/GAC and the relevant agency HQ and must include the three S/GAC evidence-

informed modules on healthy and unhealthy relationships, healthy choices about sex, and understanding consent.

Figure 5: OVC_SERV Numerator Beneficiary Categories

Program Model	Who	What	When Reported
	Active Children Children (ages 0-17) Youth 18-20 completing secondary school or an approved economic intervention	Have received 1+ eligible program services Have a current case plan (updated within last year) Are monitored at least quarterly Are monitored against the graduation benchmarks	At Q2 & Q4: Meets definition in each of the past two quarters, or in past quarter if beneficiarry was newly enrolled
OVC Comprehensive	Active Caregivers Ages 18+ Fulfill role of parent/guardian ≤ 2 per household	Have received 1+ eligible program services Are monitored against the graduation benchmarks	
	Graduated Children & Caregivers • See respective definitions above	All children and caregivers in a household have met all applicable graduation benchmarks	 At Q2: graduated in past 2 quarters At Q4: graduated in past 4 quarters
DREAMS	Active DREAMS beneficiary ages 10-17 NOT enrolled in OVC Comprehensive Program	Have received 1+ DREAMS services that are also an eligible OVC_SERV service Do not need an OVC case plan or to be monitored using the graduation benchmarks	At Q2: received eligible service in past 2 quarters At Q4: received eligible service in past 4 quarters
OVC Preventive	Children ages 9-14 NOT enrolled in OVC Comprehensive Program or in DREAMS	Have completed an approved primary prevention of HIV & sexual violence intervention Do not need an OVC case plan or to be monitored using the graduation benchmarks	At Q2: completed intervention in past 2 quarters At Q4: completed intervention in past 4 quarters

PEPFAR-support definition:

Modifications to standard definition of DSD and TA-SDI related to eligible goods and services:

Provision of key staff or eligible goods/services for OVC beneficiaries receiving care and support services in the community includes: For beneficiaries of OVC services, this can include funding of salaries (partial or full) for staff of the organization delivering the individual, small group, or community level activity (e.g., psychosocial support, child protection services, education, etc.). Partial salary support may include stipends or incentives for volunteers/para-social workers or paying for transportation of those staff to the point of service delivery. For goods or services to be eligible, goods or services (e.g., bursaries, cash transfers, uniforms) can either be paid for out of the implementing partner's budget or be provided as a result of the IPs efforts to leverage and mobilize non-project resources. For example, an IP may help beneficiaries fill out and file forms necessary for the receipt of government provided cash transfers, social grants, or bursaries for which they are eligible. Given the focus on long-term local ownership, IPs are encouraged to mobilize goods and services whenever possible.

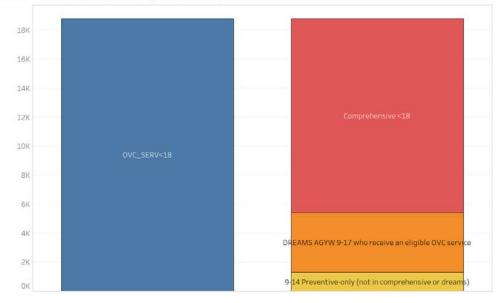
For care and support services, ongoing support for OVC service delivery for improvement includes: the development of activity-related curricula, education materials, etc., supportive supervision of volunteers, support for setting quality standards and/or ethical guidelines, and monitoring visits to assess the quality of the activity, including a home visit, a visit to a school to verify a child's attendance and progress in school or observation of a child's participation in kids' clubs.

- Please explain reasons and context for highest/lowest performing partners' performance (i.e., results/target) for OVC_SERV total numerator and OVC_SERV <18, including any programmatic shifts or monitoring updates.
- 2. For OVC Comprehensive, please explain results by Program Participation Status:
 - a. For active beneficiaries, were there any interventions that were provided and approved by local USG funding agency that were not included in the illustrative examples (<u>Appendix E</u>)?

- b. For graduation, were any of the benchmarks especially challenging to achieve or monitor? If so, which ones and why?
- 3. For OVC Comprehensive, please explain results by exited/transferred:
 - a. How many beneficiaries exited without graduation? Please explain the reasons for exiting without graduation and try to quantify with percentages if possible. Are there certain partners with higher rates of exiting without graduation? How are you managing this with the partner(s)?
 - b. How many beneficiaries were transferred? To whom (e.g., other NGOs, government support, etc.) were they transferred? Where were beneficiaries transferred? Please provide disaggregates for beneficiaries transferred to specific sources of support.
- 4. For the OVC Preventive disaggregate, which approved primary prevention of HIV and sexual violence intervention(s) were implemented during the reporting period? Were there any implementation challenges that affected results?
- 5. For the DREAMS disaggregate, what were the most common interventions that DREAMS beneficiaries received? Were there any implementation challenges that affected results?

Data Visualization & Use Examples:





PP_PREV Description:	Number of priority populations (PP) reached with the standardized, evidence-based intervention(s) required that are designed to promote the adoption of HIV prevention behaviors and service uptake		
Numerator:	Number of priority populations reached with standardized HIV prevention intervention(s) that are evidence-based	The numerator is the number of individuals from each priority population reached with HIV prevention interventions during the reporting period. For the purposes of reporting, the team will sum the numbers reached in each of the priority populations and report that total (details of the priority populations reached should be explained in the narratives).	
Denominator:	N/A		
Indicator changes (MER 2.0 v2.4 to v2.5):	None		
Reporting level:	Facility & Community		
Reporting frequency:	Semi-Annually		
How to use:	 available. Priority populations: Priority populations she indicator narrative and must have a document the general population of the country. Groups include: Adolescent girls and young women (deter disaggregations) Adolescent boys and young men (determ disaggregations) Adult men (determined using the reported Clients of sex workers Displaced persons Fishing Communities Military and other uniformed services Mobile Populations Non-injecting drug users Package of interventions: Together with the interventions for each of the priority population specific priority population, all prevention interly However, all required intervention must be available. 	y also help inform coverage of PEPFAR- is when reliable population size estimates are puld be defined by each country in the ited HIV prevalence or incidence greater than ithat might be counted as priority populations rmined using the reported age/sex ined using the reported age/sex ined using the reported age/sex if age/sex disaggregations) IP, the country team designs a set of ins. In a defined catchment area for the rventions may not be offered by one IP. ailable in the catchment area for the priority en protocols, include goals and activities, and viors that support HIV prevention and service interventions should comprise multiple interventions should comprise multiple interventions SERV OVC Preventive	

HIV testing services (HTS) or screening/referring an individual to HTS is required to be offered (at least once during the reporting period and/or in accordance with WHO/national guidance) unless the individual had previously been tested positive for HIV. If the individual is self-identified as HIV positive, then HTS screening or referral to HTS will not be a required element of this indicator.

Conducting risk assessments or screening to determine the need for HIV testing also meets the HTS component of PP_PREV. For example, if there is a ten-year-old girl enrolled in DREAMS, we would anticipate that she would not need to be tested for HIV if a risk assessment determines that she is not sexually active, and she does not have any additional risk factors for HIV.

The table below lists the interventions that must be offered in addition to HTS (or HTS screening/referral).

Required Interventions for Adult Populations	Required Interventions for Youth Populations
 Promotion of relevant prevention and clinical services and demand creation to increase awareness, acceptability, and uptake of these services. 	Promotion of relevant youth-friendly prevention and clinical services and demand creation to increase awareness, acceptability, and uptake of these services.
Information, education, and skills development to: reduce HIV risk and vulnerability; correctly identify HIV prevention methods; adopt and sustain positive behavior change; and promote gender equity and supportive norms and stigma reduction.	Information, education and skills development to: reduce HIV risk and vulnerability; correctly identify HIV prevention methods; adopt and sustain positive behavior change; and promote gender equity and supportive norms and stigma reduction.
HTS screening or referral to HIV testing services; facilitated linkage to care and prevention services; and/or support services to promote use of, continuity of, and adherence to care.	HTS screening or referral to HIV testing services; facilitated linkage to care and prevention services; and/or support services to promote use of, continuity of, and adherence to care.
Condom and lubricant (where feasible) promotion, skills building, and facilitated access to condoms and lubricant (where feasible) through direct provision or linkages to social marketing and/or other service outlets.	Condom and lubricant (where feasible) promotion, skills training, and facilitated access to condoms and lubricant (where feasible) through direct provision or linkages to social marketing and/or other youth-friendly, community-based service outlets.
	Programs targeting adults to raise awareness of HIV risks for young people, promote positive parenting and mentoring practices, and effective adult-child communication about sexuality and sexual risk reduction.

How to collect:

Data collection requires reliable tracking systems that are designed to count the number of one-on-one encounters or participation in group interventions and that reduce double-counting of individuals in a reporting period. Data should be collected at every encounter/point of service and aggregated in time for PEPFAR reporting cycles. This indicator only counts those interventions at the individual and/or group level.

A partner may count an individual (with unknown HIV serostatus or self-identified as HIV negative) as having received a prevention intervention if they have provided HTS and/or HTS screening and/or referral to HTS <u>AND</u> at least one of the other listed prevention interventions during the reporting period. If an individual is already known to be HIV positive at the time of service delivery, s/he should receive at least one of the interventions listed in the table (outside of HTS) to qualify as being counted under this indicator.

Tracking systems must be able to reduce double-counting of individuals in a reporting period. An individual will be reported when he/she first receives any of the required interventions in the reporting period; if the same individual receives any subsequent interventions during the same reporting period they will be reported as a returning beneficiary and not counted again in the reporting period.

Furthermore, de-duplication of all returning beneficiaries within the Q3-Q4 reporting period (April 1 – September 30) will also need to take place in Q4 reporting if they had already been counted under PP_PREV in Q1-Q2 of the same fiscal year. For example, if an individual had received prevention interventions under PP_PREV through PEPFAR-supported program in January 2017 and was counted as being reached in FY17 Q2 reporting cycle, and this same individual was later reached with prevention services again by PEPFAR-supported program in June 2017, that individual should NOT be reported again in the FY17 Q4 reporting period. This de-duplication is critical to accurately track the ANNUAL number of unique individuals reached by PEPFAR within a given fiscal year. Trend analysis of past performance PP_PREV data will be adversely affected with the change in frequency of PP_PREV reporting from annually to semi-annually if this deduplication is ignored (i.e., annual number of PP_PREV reported within the same fiscal year would be inflated as the same individual would be counted twice if this de-duplication does not occur at Q4 reporting).

If possible, a unique identifier should be assigned to program participants or names can be collected to track individual participation in the prevention interventions/sites.

Site (facility and community) level system should maintain accurate registers for each individual priority population and sum these individual populations when reporting this indicator.

How to review for data quality:

Data should be reviewed regularly for the purposes of program management, to monitor progress towards achieving targets, and to identify and correct any data quality issues.

Testing services disaggregates should not exceed the numerator.

How to calculate annual total:

Sum across both reporting periods; de-duplicating unique individuals already reached and reported in Q1-Q2 of the same fiscal year in Q4 reporting.

Numerator Disaggregations:

Disaggregations:

Disaggregate Groups Age/Sex [Required] • 10-14 F/M, 15-19 F/M, 20-24 F/M, 25-29 F/M, 30-34 F/M, 35-39 F/M, 40-44 F/M, 45-49 F/M, 50+ F/M, Unknown Age F/M Testing Services [Optional] • Known positive; • Newly tested and/or referred for testing; • Declined testing and/or referral • Test not required based on risk assessment

Priority Population Type [Optional]

Note that AGYW and adult

men are NOT listed here as

these population groups can

age/sex disaggregate group

be ascertained using the

found above.

- Clients of sex workers
- Displaced persons (e.g., refugees)
- Fishing communities
- Military and other uniformed services (including police, border guards, and security workers)
- Mobile Populations (e.g., migrant workers, truck drivers)
- Non-injecting drug users
- Other Priority Population Type (Describe in the narrative)

 Denominator Disaggregations:

Disaggregate Groups N/A

Disaggregates

N/A N/A

Disaggregate descriptions & definitions:

Testing Services Disaggregates Definitions:

• Known Positive: Persons within each priority population type for whom HIV testing is not indicated because they are known to be HIV-positive. HIV-positive test results should be verified, if possible, for all persons accessing HIV prevention services during the reporting period. Implementing partners should maintain records (without personally identifiable information) on whether the HIV-positive client is linked to treatment. Patients tested positive in previous reporting periods should be counted as Known Positives

- Newly Tested and/or Referred for Testing: Persons within each priority population type for whom HIV testing is indicated because they do not know their HIV status or their last HIV-negative test was more than 3-6 months ago (or more/less frequently as indicated by National Guidelines) should either be offered an HIV test on site or given information about where and when they can access an HIV test at another nearby clinic. Every attempt should be made to ensure the client is linked with HIV testing services that are PP-friendly, and where possible the completed referral should be documented (i.e., the client accessed HIV testing). Note: Persons who access testing and whose results are newly tested HIV-positive in the reporting period should also be counted under "newly tested" even if they return for additional prevention services during that reporting period.
- Declined Testing and/or Referral: Persons who, after explaining the benefits of HIV testing and the reason for testing every 3-6 months (or more/less frequently as indicated by National Guidelines), decline to be tested on-site or referred to a site where HIV testing is offered. Although every attempt should be made to support priority populations with HIV testing as part of the package of HIV prevention services and to provide HIV testing on site or PP-friendly sites, programs should also respect the autonomy of clients to decline this service. Clients who decline testing and/or referral can still receive other prevention services, if the benefits of HIV testing were explained and testing or a referral for testing was offered.
- Test not required based on risk assessment: Persons who, based on screening or a risk assessment, do not require a test for HIV during the reporting period. That is, it was determined through the screening or risk assessment that an HIV test was not needed.

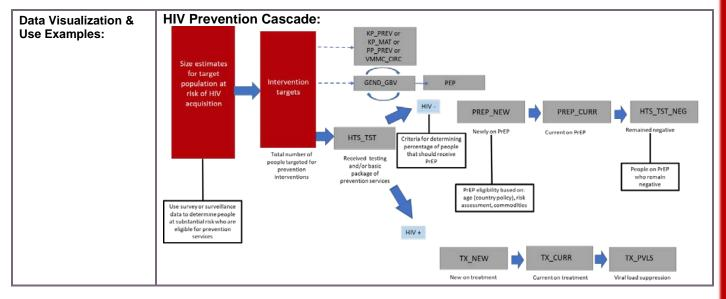
PEPFAR-support definition:

Standard definition of DSD and TA-SDI used.

Provision of key staff or commodities for priority populations receiving HIV prevention services includes: ongoing procurement of critical commodities such as condoms, teaching materials, or community promotion materials; funding for salaries of personnel who deliver components of the intervention; or paying for transportation of those staff to the point of Service delivery. Staff responsible for the completeness and quality of routine patient records (paper or electronic) can be counted here; however, staff who exclusively fulfill MOH and donor reporting requirements cannot be counted.

For priority populations receiving HIV prevention, ongoing support services service delivery improvement includes: site supervision; training or assistance with monitoring and evaluation; QI/QC; and development of materials and protocols.

- 1. Please help us understand what is being tracked or counted under PP_PREV:
 - Describe the types of activities or interventions that are being provided to beneficiaries.
 - b. If a specific evidence-based intervention or curriculum is being implemented, please provide the name.
 - c. Specify the priority populations counted under PP_PREV and if priority populations are either receiving the intervention themselves or indirectly benefiting from intervention, based on other beneficiaries' receipt or access to the intervention.
- 2. PP_PREV requires that "HIV testing services (HTS) or referring an individual to HTS (at least once during the reporting period) unless the individual self-identifies as HIV positive.
 - a. Are you tracking the number of HTS referrals generated through PP_PREV activities? If so, please provide the number.
 - b. If you are not tracking the HTS referrals, please state so and provide an approximation.
- 3. If PP_PREV increased or decreased by >25% since the last reporting period, please explain the reasons (e.g., budget changes, changes to how curriculum-based interventions are tracked, activities included in PP_PREV that were previously counted elsewhere, etc.).



PrEP_CUR	R		
Description:	Number of individuals, inclusive of those ne exposure prophylaxis (PrEP) to prevent HIV	wly enrolled, that received oral antiretroviral pre-	
Numerator:	Number of individuals that received oral PrEP during the reporting period	N/A	
Denominator:	N/A	N/A	
Indicator changes (MER 2.0 v2.4 to v2.5):	Reporting frequency changed from sem	i-annual to quarterly	
Reporting level:	Facility		
Reporting frequency:	Quarterly		
How to use:	Tenofovir-containing oral PrEP reduces the risk of HIV acquisition among numerous populations when taken consistently. WHO guidelines recommend offering oral PrEP to those at substantial risk of HIV infection, (incidence rate of 3 per 100 persons per year). This level of elevated risk has been seen among serodiscordant couples with inconsistent condom use when the partner living with HIV is not virally suppressed, men who have sex with men (MSM), transgender people (TG), sex workers (SW) of all genders, and people who inject drugs (PWID), as well as adolescent girls and young women (AGYW) in many parts of sub-Saharan Africa. PEPFAR supports WHO guidelines on the use of PrEP as part of a package of comprehensive structural, biomedical and behavioral prevention services. In most settings, PrEP will be integrated into existing prevention or treatment services for the target population.		
How to collect:	be important to understand which population as their length of time using it and their HIV population will help improve implementation communities initiating PrEP and the strategion. The numerator can be generated by counting	ies for supporting continuity of PrEP. ng the number of individuals that have received	
	 PrEP during the reporting period, in accordance with national guidelines or WHO standards, including both those individuals newly initiating on PrEP and those continuing to receive PrEP. PREP_CURR reflects all persons receiving PrEP during the reporting period. An individual newly initiating on PrEP will be counted under both PREP_NEW and PREP_CURR during the reporting period. Unlike TX_CURR, PrEP_CURR counts the number of individuals that received PrEP at ANY point during the reporting period, so the client does not have to be active on PrEP on the last day of the reporting period like TX_CURR. Unlike HIV treatment, a client does not have to remain on PrEP for the duration of their life. Use of PrEP may cease once an individual is no longer at risk for HIV. This indicator intends to measure client demand for PrEP at any point within the reporting period. At Q1: report the number of unique individuals that received PrEP in Q1. At Q2: report the number of unique individuals that received PrEP in Q1 and Q2. At Q3: report the number of unique individuals that received PrEP in Q1, Q2, and Q3. At Q4: report the number of unique individuals that received PrEP in at any point within the fiscal year (i.e., Q1, Q2, Q3, and Q4). If an individual tests positive at his or her three-month PrEP follow-up appointment and is then initiated on PEPFAR-supported treatment in the same reporting period, that individual could be counted as PREP_CURR in addition to TX_NEW and TX_CURR (given successful transfer into the ART program) within that reporting period. They would not be counted under PREP_CURR in subsequent reporting period. They would not be counted under PREP_CURR in subsequent reporting periods. The reporting level for this indicator is the facility level only. If PrEP is being provided at community-based sites, these sites should be connected to or have a relationship to a 		

clinical facility. The community sites providing PrEP programming should count the number of individuals currently on PrEP being served through the community service delivery point, and then those data should be reported through the facility connected to that community site.

Key Populations (KPs):

Reporting of the key population disaggregation should be consistent with what is described under the KP_PREV "How to review for data quality" section on mutual exclusivity of an individual who falls under multiple KP categories (e.g., FSW who injects drugs). In such instances, the individual should only be reported in ONE KP disaggregation category with which this person is most identified. See Appendix A to support the identification of key populations at service delivery.

The first priority of data collection and reporting of PrEP among key populations must be to **do no harm**. These data must be managed confidentially to ensure the identities of individuals are protected and to prevent further stigma and discrimination of key populations.

NOTE: In accordance with PrEP guidance, not all PrEP beneficiaries are expected to fall within the KP disaggregates, therefore the total disaggregations for KP does not have to sum to the numerator total. Both KP-specific and clinical partners should complete these KP disaggregations, but only if safe to maintain these files and to report.

How to review for data quality:

Numerator ≥ PREP_NEW numerator for the same reporting period (quarter). Numerator ≥ subtotal of three-month test result disaggregate group. Numerator ≥ subtotal of KP population type disaggregate group.

How to calculate annual total:

This is a snapshot indicator. Results are cumulative at each reporting period and should include anyone who received PrEP **at ANY TIME** during the fiscal year.

- At Q1: report the number of unique individuals that received PrEP in Q1.
- At Q2: report the number of unique individuals that received PrEP in Q1 and Q2.
- At Q3: report the number of unique individuals that received PrEP in Q1, Q2, and Q3.
- At Q4: report the number of unique individuals that received PrEP in at any point within the fiscal year (i.e., Q1, Q2, Q3, and Q4).

Disaggregations:

Numerator Disaggregations:

Disaggregate Groups	Disaggregates	
Age/Sex [Required]	15-19 F/M, 20-24 F/M, 25-29 F/M, 30-34 F/M, 35-39 F/M, 40-44 F/M, 45-49 F/M, 50+ F/M, Unknown Age F/M	
Three-month Test Result [Required]	 Positive Negative Less than three months since PrEP initiation 	
Key Population Type [Required]	 People who inject drugs (PWID) Men who have sex with men (MSM) Transgender people (TG) Female sex workers (FSW) People in prison and other closed settings 	
Denominator Disaggregations:		

Disaggregate Groups	Disaggregates
N/A	N/A

Disaggregate descriptions & definitions:

- Age is defined as the age at the time of the visit during the reporting period.
- Three-Month Test is defined as the HIV testing result received by those individuals who present for their three-month follow-up PrEP visit.
 - There is also a disaggregate within the indicator to record the result for those individuals who take an HIV test when they were initiated on PrEP less than three months previously (positive/negative/less than three months since PrEP initiation).

For comprehensive clinical monitoring patients should be receiving two tests within each six-month reporting window.

PEPFAR-support definition:

Standard definition of DSD and TA used.

<u>Provision of key staff or commodities for PrEP services includes</u>: ongoing procurement of critical commodities (excluding HTS commodities) such "tenofovir-containing PrEP" which could be TDF alone, TDF/FTC, or TDF/3TC or funding for salaries of personnel providing any of the prevention package components (i.e., clinicians, outreach workers, program managers). Staff responsible for the completeness and quality of routine patient records (paper or electronic) can be counted here; however, staff who exclusively fulfill MOH and donor reporting requirements cannot be counted.

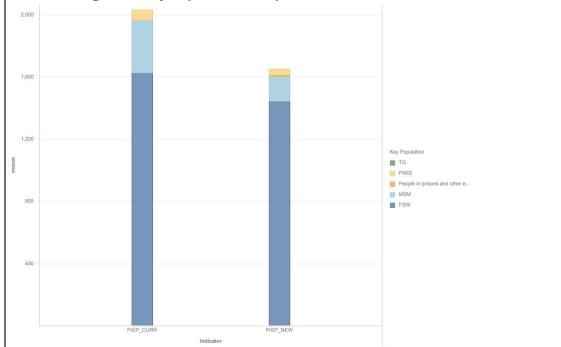
Ongoing support for HIV prevention among PrEP services includes: mentoring and supportive supervision; training; organizational strengthening; QA/QI; program design like development of training curricula, PrEP guidance development, or standard operating procedures (SOPs) and follow-up to ensure quality of care; regular assistance with monitoring and evaluation functions and data quality assessments; or supply chain management

Guiding narrative questions:

- 1. What support does PEPFAR provide at this site in terms of staffing, commodities and laboratory services?
- 2. How are you tracking and/or finding individuals who have discontinued PrEP?
- 3. What reasons are individuals citing for discontinuing their use of PrEP?

Data Visualization & Use Examples:

PrEP Use Segmented by Population Group:



Number of individuals who were newly enrolled on oral antiretroviral pre-exposure	
Number of individuals who were newly enrolled on oral antiretroviral pre-exposure prophylaxis (PrEP) to prevent HIV infection in the reporting period	The numerator is generated by counting the number of people newly enrolled on oral PrEP (including WHO specified regimens "tenofovir-containing PrEP" which could be TDF alone, TDF/FTC, or TDF/3TC) during the reporting period, in accordance with the demonstration project guidance or the nationally approved protocol (or WHO/UNAIDS standards).
N/A	
 Reporting frequency changed from semi-a Added language in "How to Collect" section and intimate partner violence when determined 	on on screening for gender-based violence
Facility	
Quarterly	
The indicator measures the ongoing growth of PrEP services. This measure is critical to assess progress in the program's response to the epidemic in specific geographic areas, and the uptake and utility of PrEP among persons at substantially increased risk of HIV infection. This indicator permits monitoring trends in PrEP use but does not attempt to distinguish between different modes or regimens of PrEP or to measure the cost, quality, or effectiveness of PrEP provided. These will each vary within and between countries and are liable to change over time. PrEP has been shown to reduce incident infections among several populations including serodiscordant heterosexual couples, MSM, FSW, and transgender people (TG). The WHO now recommends that oral PrEP containing tenofovir should be offered as an additional	
prevention choice for people at substantial risk, defined as HIV incidence > 3/100 personyears. The numerator can be generated by counting the number of people who are newly enrolled on PrEP in the reporting period, in accordance with national guidelines (or WHO/UNAIDS standards). NEW is a state defined by an individual's beginning in a PrEP program. It is expected that the characteristics of new clients are recorded at the time they newly initiate into a program. Patients are "new" on PrEP only if they are naive to antiretroviral therapy for prevention of HIV infection and have not received oral or topical prophylaxis previously in any program. Any process to determine PrEP eligibility should include questions about a client's exposure to or risk of gender-based violence and intimate partner violence, with appropriate interventions or referrals provided as needed. Key Populations (KPs): Reporting of the key population disaggregation should be consistent with what is described under the KP_PREV "How to review for data quality" section on mutual exclusivity of an individual who falls under multiple KP categories (e.g., FSW who injects drugs). In such instances, the individual should only be reported in ONE KP disaggregation category with which this person is most identified. See Appendix A to support the identification of key populations at service delivery. The first priority of data collection and reporting of PrEP among key populations must be to do no harm. These data must be managed confidentially to ensure the identifices of	
.,	Number of individuals who were newly enrolle prophylaxis (PrEP) to prevent HIV infection in Number of individuals who were newly enrolled on oral antiretroviral pre-exposure prophylaxis (PrEP) to prevent HIV infection in the reporting period N/A Reporting frequency changed from semi-a Added language in "How to Collect" section and intimate partner violence when determine and intimate partner violence when determine facility Quarterly The indicator measures the ongoing growth of assess progress in the program's response to and the uptake and utility of PrEP among persinfection. This indicator permits monitoring trends in PrEP effectiveness of PrEP provided. These will earliable to change over time. PrEP has been shown to reduce incident infectiveness of PrEP provided. These will earliable to change over time. PrEP has been shown to reduce incident infectiveness of prepended at substantial rist years. The numerator can be generated by counting on PrEP in the reporting period, in accordance standards). NEW is a state defined by an individence of that the characteristics of new client into a program. Patients are "new" on PrEP or prevention of HIV infection and have not receiven any program. Any process to determine PrEP client's exposure to or risk of gender-based viappropriate interventions or referrals provided to the KP_PREV "How to review for data of individual who falls under multiple KP categori instances, the individual should only be report which this person is most identified. See Appel populations at service delivery. The first priority of data collection and reporting the first priority of data collection and reporting and reporting of the accordance collection and reporting the first priority of data collection and reporting populations at service delivery.

	I	
	individuals are protected and to prevent further stigma and discrimination of key populations.	
	NOTE: In accordance to PrEP guidance, not all PrEP beneficiaries are expected to fall within the KP disaggregates, therefore the total disaggregations for KP does not have to sum to the numerator total. Both KP-specific and clinical partners should complete these KP disaggregations, but only if safe to maintain these files and to report.	
How to review for data quality:		ge/sex disaggregation: The total number people newly should be greater or equal to the subtotal of the age/sex
How to calculate annual total:	Sum results across quarters.	
Disaggregations:		Numerator Disaggregations:
	Disaggregate Groups	Disaggregates
	Age/Sex [Required]	15-19 F/M, 20-24 F/M, 25-29 F/M, 30-34 F/M, 35-39 F/M, 40-44 F/M, 45-49 F/M, 50+ F/M, Unknown Age F/M
	Key Population Type: [Required]	 People who inject drugs (PWID) Men who have sex with men (MSM) Transgender people (TG) Female sex workers (FSW) People in prison and other closed settings
	Denominator Disaggregations:	
	Disaggregate Groups Disaggregates	
	N/A	N/A
Disaggregate descriptions & definitions:	Age Description: Age is defined as the age at the time of initiation of PrEP. For example, if a 19-year-old woman begins PrEP and then shortly after turns age 20, she will still be counted under NEW in the 15-19 F age/sex category.	
PEPFAR-support definition:	Standard definition of DSD and TA used.	
definition.	Provision of key staff or commodities for PrEP services includes: ongoing procurement of critical commodities such "tenofovir-containing PrEP" which could be TDF alone, TDF/FTC, or TDF/3TC or funding for salaries of personnel providing any of the prevention package components (i.e., clinicians, outreach workers, program managers). Staff responsible for the completeness and quality of routine patient records (paper or electronic) can be counted here; however, staff who exclusively fulfill MOH and donor reporting requirements cannot be counted.	
	Ongoing support for HIV prevention among PrEP services includes: mentoring and supportive supervision; training; organizational strengthening; QA/QI; program design like development of training curricula, PrEP guidance development, or standard operating procedures (SOPs) and follow-up to ensure quality of care; regular assistance with monitoring and evaluation functions and data quality assessments; or supply chain management	
Guiding narrative questions:	1. Roughly what proportion of those offered PrEP at the site agrees to start PrEP? 2. Of those initiating PrEP, how many are estimated to continue at one and three months? 3. What strategy is used to determine PrEP eligibility at the site: a. Screening tool? b. All clients considered at risk and eligible? c. Client request?	

Decementions	Proportion of APT patients who started on a star	adard course of TR Proventive Treatment
Description:	Proportion of ART patients who started on a star (TPT) in the previous reporting period who com	
Numerator:	Among those who started a course of TPT in the previous reporting period, the number that completed a full course of therapy (for continuous IPT programs, this includes the patients who have completed the first 6 months of isoniazid preventive therapy (IPT), or any other standard course of TPT such as 3 months of weekly isoniazid and rifapentine, or 3-HP)	The numerator is generated by counting the number of PLHIV on ART from the previous reporting period who were documented as having received at least six months of IPT or having completed any other standard course of TPT (such as 3-HP).
Denominator:	Number of ART patients who were initiated on any course of TPT during the previous reporting period	The denominator is generated by counting the total number of patients who were started on ART who were started on any course of TPT during the reporting period prior to the one being reported.
Indicator changes (MER 2.0 v2.4 to v2.5):	None	
Reporting level:	Facility	
Reporting frequency:	Semi-Annually	
How to use:	This indicator measures the performance of HIV programs in scaling up TPT, with the goal of preventing progression to active TB disease among PLHIV and decreasing ongoing TB transmission in this population. As part of a cascade from TX_CURR to TB screening (captured in TX_TB), this indicator will inform programs on the pace of scale-up, and the proportion will allow for monitoring of cohorts through completion of therapy. Disaggregates on the timing of ART and age/sex breakdowns will allow programs to monitor those who are newly starting ART, an important focal population in all countries and in particular in countries that have already provided TPT for many of their PLHIV in care.	
How to collect:	The denominator can be generated by counting the total number of patients who initiated any regimen of TPT in the semiannual reporting period that is <u>prior to</u> the one being reported on. For example, if reporting is for Q1 and Q2 of a fiscal year (e.g., October 2019 to March 2020), then the denominator would include those that were started on TPT in Q3 and Q4 of the previous fiscal year (e.g., April to September 2019). If a TPT register is being used, then this would require simply framing out the dates that define the previous reporting period and counting all those who started TPT. Importantly, programs should ensure that patients on continuous isoniazid therapy are counted only once, when they initiate therapy (denominator) and after they complete the first six months (numerator); care should be taken to ensure they are not included in future calculations. If a patient is initiated on TPT and dies before TPT completion, this patient should be recorded in the denominator, but not in the numerator. If a patient initiates TPT at one site, completes at another, and is a documented transfer, that patient should be recorded in the denominator at	

The numerator can be generated by counting the subset of patients from the denominator who received at least six months of IPT or have completed another standard course of TPT. If a TPT register is being used, this would require framing out the dates that define the previous reporting period, identifying those that initiated TPT during the reporting period (the denominator) and then documenting the number of those patients who completed the course of TPT that they started during that reporting period. This should include the patients who completed a shorter alternative course, such as 3-HP, as well as those who are on prolonged or continuous IPT who have completed their first six months of therapy.

Note: If a patient was started on IPT in the previous reporting period (e.g., Q3 or Q4 FY2019), he/she would have completed during the current reporting period (e.g., Q1 or Q2 FY2020).

For IPT:

All patients who started any form of IPT, including prolonged or continuous IPT, at any
time in the previous 6-month reporting period (i.e., at any time in the 6 months before
the start of the period being reported) should be included in the denominator. Among
the denominator, those that completed at least six months of isoniazid therapy would
have done so in the period currently being reported (the numerator). The few patients
who started and completed IPT in the previous reporting should be included and
counted in the numerator and the denominator.

For 3-HP:

- Patients who are taking 3-HP may have initiated and completed therapy in the
 previous reporting period, or they may have initiated TPT in the previous reporting
 period and completed TPT in the period currently being reported.
- Any patient who started 3-HP at any point in the previous reporting period would be included in the denominator.
- Any patient from that denominator who completed the course would be included in the numerator; this would include those who completed 3-HP in the first 3 months of the period being reported on.

For alternative regimens:

Patients who are taking other regimens (such as 1-HP) may also have initiated and
completed therapy in the previous reporting period or they may have initiated TPT in
the previous reporting period and completed TPT in the period currently being
reported. Include and count patients under both scenarios (start and completion in the
same reporting period AND start in the previous reporting period but completion in the
one currently being reported).

These data elements can be collected from the ART register or from separate TPT registers. In some countries, TB presumptive registers might contain this information as well, but the information will need to be cross referenced for ART status.

How to review for data quality:

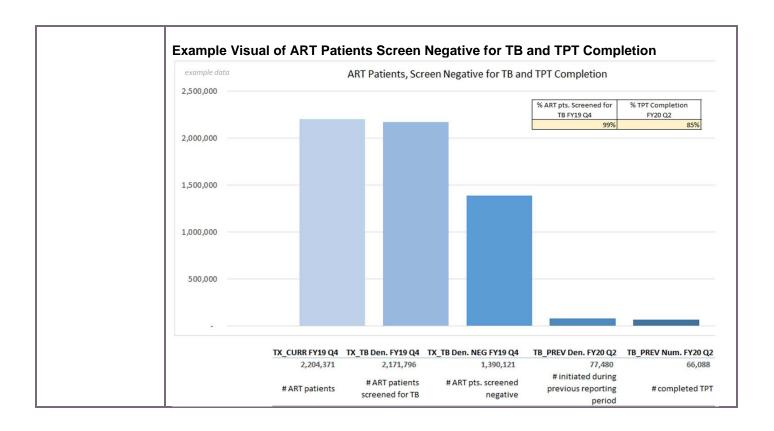
Data Element ≥ subtotal of each of the disaggregations.

How to calculate annual total:

The TB_PREV denominator and numerator should be analyzed independently of other data and the results reported in Q2 and Q4 should be summed to calculate the total number of ART patients who initiated and completed a course of TPT.

When analyzing this data in conjunction with data on TB screening for ART patients (TX_TB), it is important to align the correct reporting periods. For example, TB_PREV captures those who were initiated on TPT during the **previous** reporting period, so it should be compared to TB screening (TX_TB Denominator) and TX_CURR data from the **previous** reporting period.


Disaggregations:	Numerator Disaggregations:		
	Disaggregate Groups	Disaggregates	
	Age/Sex by ART Start:	Newly enrolled on ART: <15 F/M, 15+ F/M, Unknown	
	[Required]	Age F/M • Previously enrolled on ART: <15 F/M, 15+ F/M,	
	Der	Unknown Age F/M nominator Disaggregations:	
		Disaggregate Groups Disaggregates	
	22.5		
	[Required]	 Newly enrolled on ART: <15 F/M, 15+ F/M, Unknown Age F/M Previously enrolled on ART: <15 F/M, 15+ F/M, 	
Dia a mana mata	Aga/Say by ABT Start Description	Unknown Age F/M	
Disaggregate descriptions & definitions:	enrolled on ART; data to b 15+F/M Unknown Age F/N • Previously enrolled on AR	nese individuals initiated TPT within 6 months of being be submitted by the following disaggregates: <15F/M, I T: These individuals initiated TPT at least 6 months (or d on ART; data to be submitted by the following	
PEPFAR-support definition:	Standard definition of DSD and TA	•	
	Provision of key staff or commodities for routine HIV-related services includes: ongoing provision of critical re-occurring costs or commodities (such as ARVs, TB preventive therapy and diagnostic/screening tests) or funding of salaries or provision of Health Care Workers for HIV clinic services. Staff responsible for maintaining patient records in both HIV and TB clinics are included in this category however staff responsible for fulfilling reporting and routine M&E requirements are not included. Ongoing support for patients receiving routine HIV-related services includes: training of HIV service providers, clinical mentoring and supportive supervision of staff at HIV sites,		
	infrastructure/renovation of facilities, support of HIV service data collection, reporting, data quality, QI/QA of HIV services support, ARV and TPT consumption forecasting and supply management, support of lab clinical.		
Guiding narrative questions:	 What proportion of patients who completed TPT received IPT, 3-HP, or an alternative TPT regimen (e.g., 1-HP)? Roughly what proportion of patients who received TPT were treated with the 6-month isoniazid regimen? Broadly describe the main reasons why TPT was not completed (e.g., adverse events, interruption in treatment, patients refused to continue, etc.). Roughly what proportion of all PLHIV on treatment have already completed TB preventive therapy prior to this reporting period (and were not eligible for TPT and not include in this indicator)? If TB preventive therapy was not provided to all PLHIV in care, what are the main reasons for limited scale-up? 		
Data Visualization & Use Examples:	*see the next page for visual exa	ample*	



VMMC_CIF	RC		
Description:	Number of males circumcised for HIV prevention program wi	as part of the vo	oluntary medical male circumcision (VMMC) g period
Numerator:	Number of males circumcised		The numerator can be generated by counting the number of males circumcised.
Denominator:	N/A		
Indicator changes (MER 2.0 v2.4 to v2.5):	None		
Reporting level:	Facility		
Reporting frequency:	Quarterly		
How to use:	This indicator tracks the number of male circumcisions conducted during the reporting period and assists in potentially determining coverage of circumcision in the population over time. The total number of males circumcised indicates a change in the supply of and/or demand for VMMC services. Additionally, disaggregations are required and are used to evaluate whether prioritized services have been successful at reaching the intended population (by age, HIV status, and circumcision technique), targets have been achieved, and whether modeling inputs should be adjusted. An additional level of disaggregation below the circumcision technique level is required for follow-up status, since post-operative clinical assessments are part of good clinical care and low follow-up rates may indicate a problem in program quality.		
How to collect:	The numerator can be generated by counting the number of males circumcised as part of the VMMC for HIV prevention program. This information can generally be found in VMMC Register, or client medical records maintained by each program/site/service provider.		
How to review for data quality:	Disaggregations for HIV status and outcome and circumcision technique should be equal to (but not exceed) the numerator. The circumcision technique by follow-up status disaggregate should be less or equal to the circumcision technique disaggregate.		
How to calculate annual total:	Sum results across quarters.		
Disaggregations:		Numerator Dis	aggregations:
	Disaggregate Groups		Disaggregates
	Age [Required]		2 months-1 year, 1-4, 5-9, 10-14, 15-19, 20- 30-34, 35-39, 40-44, 45-49, 50+, Unknown
	HIV Status and Outcome by Age [Required] Underlined portions autopopulate into the VMMC HTS_TST modality. Circumcision Technique	Number of I VMMC site) 30-34, 35-3 Number of I VMMC site) 30-34, 35-3 Number of oftested for H documentate	HIV-positive clients (tested HIV positive at by: <1 1-4, 5-9, 10-14, 15-19, 20-24, 25-29, 9, 40-44, 45-49, 50+, Unknown Age HIV-negative clients (tested HIV negative at by: <1 1-4, 5-9, 10-14, 15-19, 20-24, 25-29, 9, 40-44, 45-49, 50+, Unknown Age clients with indeterminate HIV status or not IV at site (regardless of previous ion) by: <1 1-4, 5-9, 10-14, 15-19, 20-24, 25-35-39, 40-44, 45-49, 50+, Unknown Age
	[Required] Circumcision Technique/Follow-up Status (Sub-disaggregation of the VMMC circumcision technique disaggregation) [Required]	Device-baseSurgical VMSurgical VMsurgery or c	ed VMMC IMC: Followed-up within 14 days of surgery IMC: Did not follow-up within 14 days of lid not follow-up within the reporting period ed VMMC: Followed-up within 14 days of

		Device-based VMMC: Did not follow-up within 14 days of device placement or did not follow-up within the reporting period Denominator Disaggregations:
	Disaggregate Groups	Disaggregates
	N/A	N/A
Disaggregate descriptions & definitions:	N/A	
PEPFAR-support definition:	Standard definition of DSD and TA-SDI used. Provision of key staff or commodities for VMMC include: medical instruments, supplies, or medicines needed for the VMMC procedure, or funding for salaries for HCW who deliver VMMC services. Ongoing support for VMMC service delivery improvement includes: training of VMMC service providers; clinical mentoring and supportive supervision of HCW at VMMC sites; infrastructure/facility renovation; support of VMMC service-related data collection, reporting, data quality assessments (DQA); CQI/EQA of VMMC services at point of service delivery; or commodities consumption forecasting and supply chain management support.	
Guiding narrative questions:	1. Is the age distribution of males 60% or more 15+ years of age? • Is this age distribution getting older as compared to previous quarters? 2. If OU is using compression collar type device for VMMC • Are they adhering to WHO Guidelines for tetanus immunization? • Were there any tetanus AEs reported? 3. What proportion of clients are returning for follow-up (should be at least 80%)? 4. What barriers are there to further scaling up VMMC services?	

TESTING INDICATORS



CXCA_S	CRN (including CXCA_SCRN_P	OS)
Description:	Percentage of HIV-positive women on ART scree	ened for cervical cancer
Numerator:	Number of HIV-positive women on ART screened for cervical cancer	The numerator captures the number of individual HIV-positive women on ART who received a screening test for cervical cancer.
Denominator:	N/A	
Indicator changes (MER 2.0 v2.4 to v2.5):	 Added clarifying language in the "How to Use regional level The denominator for CXCA_SCRN was retired 	e" section on data analysis at the district or subed.
Reporting level:	Facility	
Reporting frequency:	Semi-Annually	
How to use:	This indicator is vital for understanding and estimating the demand for screening services and forecasting and planning for the resources required to meet that demand and the resulting treatment needs. Disaggregation enhances sensitivity of this indicator in order to help identify the need for further outreach, as well as trigger further situational investigation at lower levels of the health system. CXCA_SCRN and CXCA_TX should be analyzed together at the district or sub-regional level that includes sites where both screening and treatment would occur, in order to monitor the percentage of positive women who receive treatment while accounting for patient referrals between facilities.	
How to collect:	For VIA, the benchmark of 5%-25% screen-positivity for women (aged 30-60) screened for the first time should be used when monitoring performance. (WHO, 2013; ACCP, 2004) The primary data sources for this indicator are registers or logbooks in use at the point of cervical cancer screening service delivery at PEPFAR supported ART sites. Client and facility level data collection tools should include the data elements required for disaggregation.	
	Data for the numerator should be generated by counting the total number of HIV-positive women on ART who received a cervical cancer screening test.	
	For the purposes of this indicator, "screened" is defined as receiving the tests necessary to determine the need for treatment of precancerous lesions – or referral for suspected invasive cervical cancer. • For programs using a VIA based test-and-treat strategy, the number of women receiving a VIA result should be counted here.	
	For programs using a test-triage-treat strateg only if the woman is VIA positive), the following the following strategy.	y (e.g., HPV test with VIA triage, with treatment ng should be counted: negative result on the initial screening test
	The number of women who received BOTH a pos HPV test) AND either a positive (or suspected ca VIA) should be counted here.	
	Only completed screenings should be counted up not completed due to cervicitis or other issue should cancer is suspected based on initial speculum exacid, should be counted as 'completed screening screening was fulfilled (i.e., to identify individuals disease itself or a precursor of the disease).	ould not be counted. Screening visits where camination, prior to the application of acetic s'. This is because the defined purpose of the
How to review for data quality:	The numerator for this indicator should not be lar	ger than TX_CURR among women 15+.

How to calculate annual total:	Sum results across reporting periods for the numerator.	
Disaggregations:	Numerator Disaggregations:	
	Disaggregate Groups Disaggregates	
	Screening Visit Type and Result by Age [Required]	 1st time screened (Negative, Positive, Suspected Cancer) by: 15-19, 20-24, 25-29, 30-34, 35-39, 40-44, 45-49, 50+, Unknown Age Rescreened after previous negative (Negative, Positive, Suspected Cancer) by: 15-19, 20-24, 25-29, 30-34, 35-39, 40-44, 45-49, 50+, Unknown Age Post-treatment follow-up (Negative, Positive, Suspected Cancer) by: 15-19, 20-24, 25-29, 30-34, 35-39, 40-44, 45-49, 50+, Unknown Age
		nominator Disaggregations:
	Disaggregate Groups	Disaggregates
	N/A	N/A
Disaggregate descriptions & definitions:	35 5	

- recommendation of a screening interval (for women with a negative result) of every 2 years for HIV positive women?
- As a program matures, countries should consider adding an additional performance indicator which measures whether women that should return for routine rescreening in a given time period are returning in that time period (e.g., number of rescreened women in a given time period, over the number of women who were expected to be rescreened in the same time period)
- Post-treatment follow-up screening
 - This disaggregate allows the monitoring of screening service provision (and positivity rate) in the population of HIV-positive women who have received at least one cervical cancer screening test in their lifetime, and who received precancerous lesion treatment due to a positive screening result on their last screening test
 - Some national guidelines require post-treatment follow-up screening at intervals other than or in addition to 1 year (e.g., 6 months and 12 months) programs should use additional indicators to monitor the additional follow-up time points, and this should be noted in the narrative.

PEPFAR-support definition:

Standard definition of DSD and TA-SDI used.

<u>For cervical cancer screening services, direct service delivery includes</u>: ongoing procurement of critical screening related commodities or requisite materials such as specula, acetic acid, bright white light source (bulbs/lamp, or torch/batteries), or other consumables (cotton swabs, exam gloves, gauze, etc.), or funding for salaries of screening service providers including program managers, supervisors, and/or coordinators. Staff who are responsible for the completeness and quality of routine patient records (paper or electronic) can be counted here; however, staff who exclusively fulfill MOH and donor reporting requirements cannot be counted.

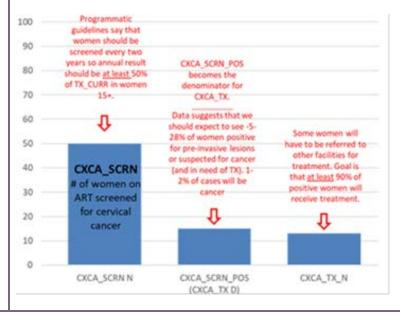
<u>For cervical cancer screening services, ongoing support for service delivery improvement includes</u>: clinical mentoring/supportive supervision, VIA training, guidance development, infrastructure/renovation of facilities, site level QI/QA, routine support of M&E and reporting, or commodities consumption forecasting and supply management.

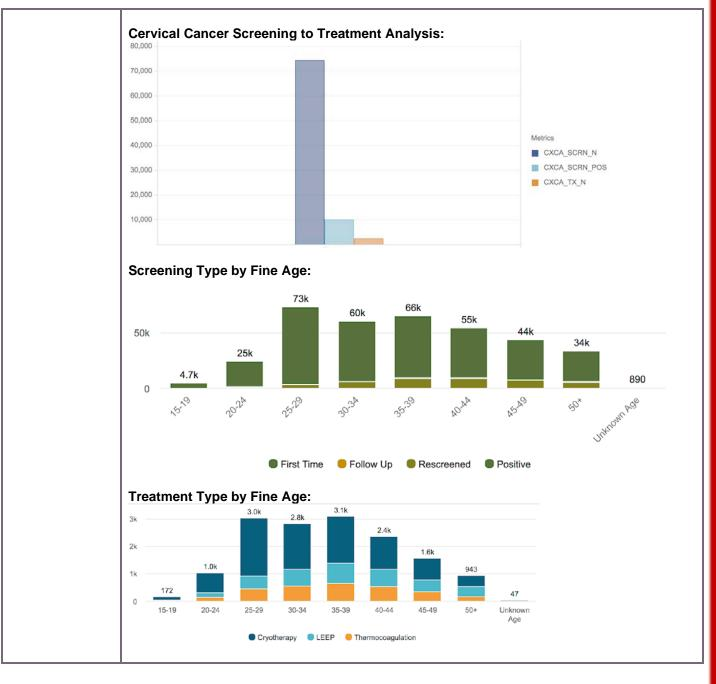
Guiding narrative questions:

- 1. Are there any barriers you face encouraging HIV-positive women on ART to get screened for cervical cancer and, if so, what would be helpful to overcome these barriers?
- 2. Please provide the context for how real-time (or near real-time) imaging technologies are in use at your sites. For instance, do you have the option to send images to a central location for review? If so, do they provide feedback while the client is still at your site or does the delay in processing necessitate a return visit for the client?
- 3. For areas where VIA is not the preferred screening test (i.e., where HPV testing or Pap smear are more common), describe the challenges in promoting and scaling up this option.

Data Visualization & Use Examples:

HIV/Cervical Cancer Cascade:





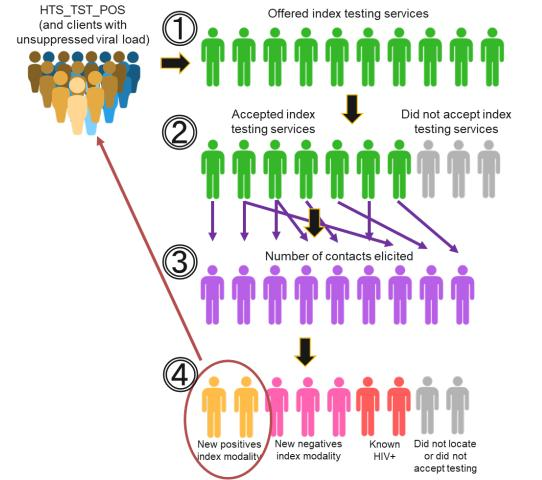
Description:	Number of individuals who were identified and received their results	d tested using Index testing services and
Numerator:	Number of individuals who were identified and tested using Index testing services and received their results	This indicator aims to monitor the scale and fidelity of implementation of HIV index testing-related services
Denominator:	N/A	There is no official denominator. However, this indicator represents a cascade and the collected disaggregations serve as both numerators and denominators when analyzing the index testing cascade.
Indicator changes (MER 2.0 v2.4 to v2.5):	 References were added to the PEPFAR Guidance on Implementing Safe and Ethical Index testing services Clarifying language on the four index testing steps was added to the "How to Use" and "How to Collect" sections. 	
Reporting level:	Facility & Community	
Reporting frequency:	Quarterly	
How to use:	This is the first MER indicator to monitor PEP services (often also referred to as Partner No	
	Index testing, also referred to as partner testing/partner notification services, is an approach whereby the exposed contacts (i.e., sexual partners, biological children and anyone with whom a needle was shared) of an HIV-positive person (i.e., index client), are elicited and offered HIV testing services. In this context, index testing refers to any HIV testing of the contacts of an index client (i.e., a person known to be HIV positive). Only the following persons count as contacts: current or past sexual partner(s), biological children /parents (if index case is a child) or anyone with whom a needle was shared. Biological children reported under HTS_INDEX should only include children of an HIV-positive mother. Children of male-index clients (fathers) should only be included when the biological mother is HIV-positive, she is deceased, or her HIV status is not known or not documented. Conversely, if the index client is the child, his/her mother should be tested, and if the mother is HIV-positive or deceased, the father should be tested as well. In addition, all biologic siblings of the index child should be tested. In this way, provision of index testing services is non-directional, whereby we are trying to follow transmission of the disease. Every newly diagnosed individual becomes a subsequent index client from whom to elicit contacts. Like HTS_TST and HTS_SELF, HTS_INDEX is reported at the facility and community levels.	
	Testing of persons who have not had exposu or family members (e.g., children of HIV-negathe index, should not be reported under HTS_reported under the modality that best reflects occurred. For example, if HIV testing were co would be reported under the 'Mobile' modality	ative mother, grandparents, etc.) not born to _INDEX. Testing of non-contacts should be the service delivery point where testing anducted in a mobile clinic, unexposed contacts
	'linkage', for HIV-positive individuals). The 5 0 context of identifying contacts for HIV testing. screened for Intimate Partner Violence (IPV) never feel as if they are required to provide or Overall, all index testing services being offere adhere to PEPFAR's Guidance on Implement	s, and connection to HIV prevention (for both and HIV care and treatment (often referred to as C's are essential for all HTS, especially in the Additionally, all index clients should be per WHO guidelines. An index client should contacts in order to receive any services.

infer whether or not a partner has conducted index testing in a manner compliant with PEPFAR's Guidance on Implementing Safe and Ethical Index Testing Services. Additional monitoring, such as through SIMS and adverse events monitoring and remediation efforts, is essential in order to ensure compliance with the index testing guidance.

HTS_INDEX is separated into several steps (1-4 below) that are aligned with core components of index testing implementation. These steps are part of a cascade of implementation that begins with an offer of index testing services to the index client and ends in provision of an HIV test (and results) to the contacts named by the index client. This final step 4 (and the age sex disaggregates) will **auto-populate** into the 'Index' modality in HTS_TST for either facility or community.

The steps are:

- How many index clients were offered index testing services? This is the number of index clients (newly diagnosed positive, previously known positives who are not on ART, or clients with unsuppressed viral load) who were offered (e.g., counseled on) index testing services (regardless of whether or not those services were accepted by the index client) in compliance with PEPFAR's <u>Guidance on Implementing Safe and</u> <u>Ethical Index Testing Services</u>.
- How many index clients accepted index testing services? This is the number of index clients who accepted (e.g., agreed to) provision of index testing services by a provider (including client providing informed consent, acceptance of counseling on index testing, acceptance of elicitation of current or past sexual partners/partner notification, etc.).
- 3. How many contacts did the index client provide? This is the number of contacts provided by the index client as a result of accepting index testing services. The index client provides the age (<15 or >15) and sex (male or female) of the contact(s). Since the index client 'self-reports' these data, the contact's recorded age and/or sex does not need to be corrected in Step 3 if differing age/sex information is collected in Step 4. As mentioned above, contacts are only sexual partners, biological children/parents, and anyone with whom a needle was shared.
- 4. How many contacts were tested for HIV and received their results? Of those tested and received their results, how many tested positive and negative? This is the number of contacts who were tested for HIV and received their results (positive and negative). The positive and negative disaggregations do not include the contact's self-reported status; only the actual provision of an HIV test to the contact. However, please note that previous or known positives are also recorded as "known positive" in Step 4. Known positives should not be retested.



Reporting and use of this indicator should not preclude any other data collection or indicators that may be used to monitor implementation, effects, and outcomes related to HIV index testing services. That is, other data may need to be collected and used by the program to ensure efficient and effective implementation of index testing services either at the facility or community level. For example, to have a more accurate denominator for contacts tested, programs may also collect information about the number of contacts reached among the contacts elicited. Furthermore, of those contacts reached, how many agreed to test for HIV? Programs may also wish to disaggregate the numbers of contacts reached and tested by the four different approaches to index testing (e.g., client, dual, contract, and provider) to see which approaches are most effective. Programs could also track the number of newly diagnosed partners and children linked to HIV treatment.

How to collect:

The suggested data source is a designated HIV Index Testing Services register or logbook. This will allow easier collection of the data for each step in the index testing cascade shown above (see Steps 1-4 above). Alternatively, existing HTS registers, log books, and reporting forms already in use to capture HTS can be revised to include the steps mentioned above and the updated disaggregation categories. Examples of data collection forms include client intake forms, activity report forms, or health registers such as HTS registers, health information systems, and non-governmental organization records.

Other important considerations for reporting on high-fidelity index testing services:

• For a contact to be counted under Step 4, he/she must be tested for HIV and receive their result or be a known positive. That contact could either self-report a known exposure to someone with HIV as their reason for testing, have an index testing referral letter/card/coupon given to them from their HIV-positive partner/family member (client-referral approach), or have been identified during the elicitation process and contacted by a provider. For example, if someone comes to a facility or mobile unit and requests an HIV test and reports a known exposure to someone with HIV as their

- reason for testing, that person should be counted under HTS_INDEX. Further, that individual's HIV diagnosis must be confirmed using a nationally validated testing algorithm. For example, an HIV-positive rapid HIV test performed at the community- or facility- level must be confirmed with a second and third (in some contexts) test, which may be performed at the same site or at a different facility. If the confirmatory test is performed at a different facility, then this may require follow-up by implementing partners to confirm the diagnosis before reporting on the Step 4.
- For children <1, only if serologic tests used for diagnostic purposes should they be reported under HTS_INDEX. Serologic tests for screening infants should be excluded (including tests to look for HIV exposure at age 9 months or another time point). For example, you may use the HTS_INDEX <1 disaggregate to report negative diagnostic results if a serologic-based test is used to confirm the absence of HIV infection in infants <1-year-old who have not breastfed for at least 3 months prior to testing. However, since diagnosis of HIV infection in infants is typically based on virologic, and not serologic tests, the general expectation is not to see results in the "<1" disaggregate of the HTS_INDEX indicator. HIV virologic testing of HIV-exposed infants should be counted under PMTCT_EID.</p>
- Programs that utilize the 'dual-referral' approach (i.e., the provider/counselor sits with an index client and their partner(s) to assist with disclosure and/or partner testing) may want to offer re-testing to the index client to protect his or her safety. In this case, the index client's test result should NOT be counted again under HTS_INDEX or HTS_TST. Individuals who undergo couples testing (i.e., neither partner knows their status) should be counted under HTS_TST and the appropriate service delivery modality should be indicated (e.g., ANC).
- The partner elicitation process of index testing is a continuous process.
 Providers/counselors should follow local SOPs to determine when PLHIV are asked
 again about any new partners or previous partners that may not have been disclosed
 by the index client previously. That is, for Step 3 on 'Contacts Elicited', contacts may
 not be elicited all in one session with the HTS counselor. Elicitation may even continue
 into the next reporting quarter.
- Some of the contacts tested in Step 4, may not have been part of the elicitation process in Step 2 and Step 3. Contacts may choose to come forward themselves after a discussion with the index client (for example). Regardless, any contact who is tested for HIV should be counted under Step 4.
- Retesting for verification of HIV positive status before or at antiretroviral (ART) initiation should not be counted under HTS_INDEX. Retesting for verification is primarily conducted as a quality assurance activity to avoid misdiagnosis and to ensure those initiated on ART are indeed HIV positive. Therefore, retesting for verification should only be conducted for persons who have received an HIV diagnosis, but have not yet been initiated on ART.

Please refer to HTS_TST for information on Data Quality and reporting considerations that would also apply here.

Key Populations:

Provision of data (on any of the steps outlined above) specific to key populations (FSW, MSM, Transgender people, PWID, and people in prisons and other closed settings) who were tested and received their results should be included but not disaggregated into a separate 'KP' disaggregate. That is, there is no separate Key Population disaggregate requested (unlike HTS_TST). The first priority of data collection and reporting of testing for the index client and their contacts, particularly key populations, must be to do no harm. These data must be managed confidentially to ensure the identities of individuals are protected and to prevent further stigma and discrimination of key populations. Please refer to the KP_PREV and PP_PREV indicator reference sheets for more information on working with KPs.

How to review for data quality:	Data should be reviewed regularly for the purposes of program management, to monitor progress towards achieving targets, and to identify implementation and data quality issues. In addition, data reported under each step can be compared to the previous step where it makes programmatic sense. Potential scenarios include: (1) Generally speaking, the number of contacts who were tested for HIV (Step 4) should not be greater than the number of contacts provided (Step 3). Note: testing of a contact of an index client, who was not part of a formal index testing elicitation strategy, may be counted under Step 4 if that contact discloses that his/her sexual or needle-sharing partner is a known positive. (2) Additionally, it is possible for the number of contacts provided by the index client (Step 3) to be greater than the number of index clients who accepted index testing services (Step 2). However, if the number of contacts provided (step 3) is lower than the number of index clients accepting services (step 2), then most index clients are naming zero contacts, which may suggest an issue with the elicitation process.	
annual total: Disaggregations:	Sum results across quarters.	Numerator Disaggregations:
Disayyieyalions.	Disaggregate Crows	
	Disaggregate Groups	Disaggregates
	Number of index cases offered index testing services by age/sex [Required]	• <1 F/M, 1-4 F/M, 5-9 F/M, 10-14 F/M, 15-19 F/M, 20-24 F/M, 25-29 F/M, 30-34 F/M, 35-39 F/M, 40-44 F/M, 45-49 F/M, 50+ F/M, Unknown Age F/M
	Number of index cases that accepted index testing services by age/sex [Required]	• <1 F/M, 1-4 F/M, 5-9 F/M, 10-14 F/M, 15-19 F/M, 20-24 F/M, 25-29 F/M, 30-34 F/M, 35-39 F/M, 40-44 F/M, 45-49 F/M, 50+ F/M, Unknown Age F/M
	Number of contacts elicited and age/sex [Required]	<15 F/M, 15+ F/M, Unknown Age F/M (Note that because disaggregation is contacts elicited from index cases, finer age bands may not be known and are not required)
	Number of contacts tested by test result and age/sex [Required] Underlined portions auto-	 New positives by: <1 F/M, 1-4 F/M, 5-9 F/M, 10-14 F/M, 15-19 F/M, 20-24 F/M, 25-29 F/M, 30-34 F/M, 35-39 F/M, 40-44 F/M, 45-49 F/M, 50+ F/M, Unknown Age F/M New negatives by: <1 F/M, 1-4 F/M, 5-9 F/M, 10-14 F/M, 15-40 F/M, 25-20 F/M, 25-20 F/M
	populate into the INDEX HTS_TST modality.	15-19 F/M, 20-24 F/M, 25-29 F/M, 30-34 F/M, 35-39 F/M, 40-44 F/M, 45-49 F/M, 50+ F/M, Unknown Age F/M • Known positives: <1 F/M, 1-4 F/M, 5-9 F/M, 10-14 F/M, 15-19 F/M, 20-24 F/M, 25-29 F/M, 30-34 F/M, 35-39 F/M, 40-44 F/M, 45-49 F/M, 50+ F/M, Unknown Age F/M
		Denominator Disaggregations:
	Disaggregate Groups	Disaggregates
	N/A N/A	
Disaggregate descriptions & definitions:	Please refer to the stepwise process outlined in the "how to use" and "how to collect" sections for more details.	
PEPFAR-support	Standard definitions of DSD and TA-SDI apply.	
definition:	For HTS services, direct service delivery includes: ongoing procurement of critical HTS related commodities such as rapid HIV test kits or requisite materials (lancets, capillary tubes), samples and materials for proficiency testing, other HIV diagnostic commodities, or funding for salaries of HIV testing service providers including counselors, laboratory technicians, program managers, and/or community health workers. Staff who are responsible for the completeness and quality of routine patient records (paper or electronic) can be counted here; however, staff who exclusively fulfill MOH and donor reporting requirements cannot be counted.	

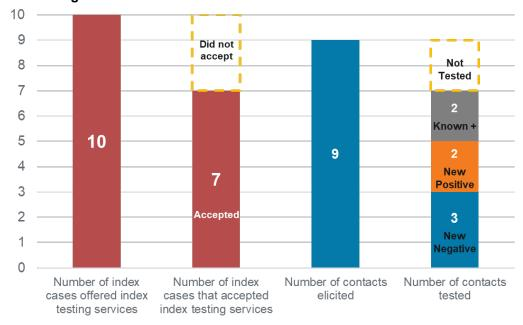
For HTS services, ongoing support for service delivery improvement includes: clinical mentoring/supportive supervision, HTS training, HTS guidance development, routine support of HTS M&E and reporting, or HIV test kits consumption forecasting and supply management.

Guiding narrative questions:

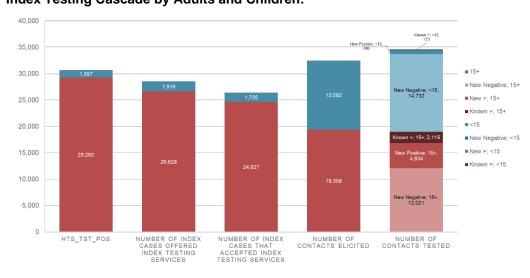
- 1. For Step 1, how many previously known positives (versus newly identified positives) were offered index testing services?
- 2. For Step 3, how many contacts were not contacted due to Intimate Partner Violence (IPV) risk? How many contacts were successfully reached, and how? Of contacts reached, how many reported already knowing they were HIV-positive?
- 3. Discuss the contribution of index testing to overall HIV testing conducted within the OU. What are the challenges or facilitators to scaling index testing services over other modalities reported under HTS_TST? Please describe approaches for testing contacts (such as, client-referral, provider referral, contract referral, and/or dual referral) and/or quantify any estimation of linkage to treatment from diagnosis.

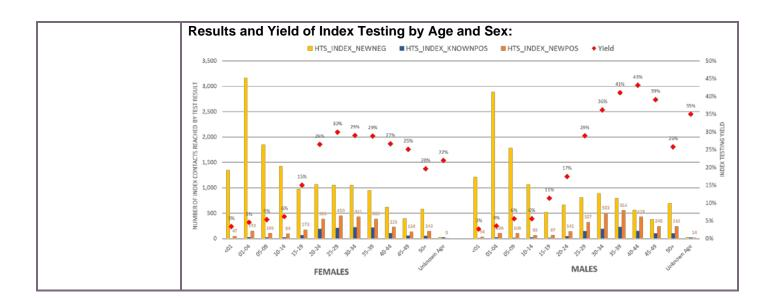
Data Visualization & Use Examples:

Index Testing Cascade:

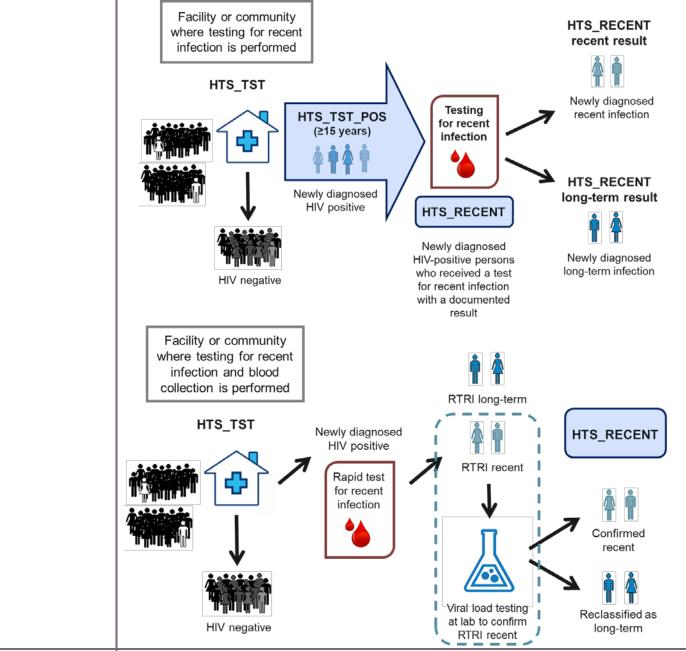


Index Testing Cascade by Adults and Children:





HTS_REC	CENT	
Description:	Number of newly diagnosed HIV-positive personal adocumented result during the reporting perion	ons who received testing for recent infection with
Numerator:	Number of newly diagnosed HIV-positive persons who received a test for recent infection with a documented result during the reporting period	HTS_RECENT should be reported alongside HTS_TST at facilities/communities where tests for recent infection have been incorporated as a supplemental test in addition to the country- approved HIV diagnostic testing algorithm
Denominator:	N/A	N/A
Indicator changes (MER 2.0 v2.4 to v2.5):	Added clarifying language in "How to Colle surveillance or laboratory partners and clin	
Reporting level:	Facility & Community	
Reporting frequency:	Quarterly	
How to use:	One approach is to identify recent HIV infection approximately the last one year. Incorporation routine HIV testing services will enable the esta detect, monitor, characterize, and intervene on cases. Data collected from a recent infection s a country's programmatic response through processes. Data collected from a recent infection s a country's programmatic response through processes. Data collected from a recent infection s a country's programmatic response through processes. Data collected from a recent infection surveillance, please refer to the PEPF template protocol on establishing recent infection says to Control the Epidemic) toolkit and eLon pepfarsolutions.org. • Surveillance: Characterization of recent a identification of geographic areas and/or definitensified prevention and testing activities trends over time. • Public Health Program Response: Monit infections by facility and community can be transmission to quickly target education, program finding, intensify index testing services, and Disaggregation by age, sex, modality, and subpopulations at higher risk to inform program over time should be monitored to assess program Implementation: The indicator macent infection. A crude estimate of testing HTS_RECENT by applicable age/sex bandage/sex bands. Tests for recent infection should be intended to affect clinical management. Redepending on country context and policies messages should be provided to explain the treatment will not differ based on recent infection that treatment will not differ based on recent infection.	est risk of acquiring or transmitting HIV infection. Ins., defined as those acquired within of rapid tests for recent HIV-1 infection into ablishment of a surveillance system to quickly recent infections among newly diagnosed HIV urveillance system can also be used to fine-tune ioritized programming and resource allocation. The debelow. For additional information on recent and guidance on recent infection testing, ion surveillance, TRACE (Tracking with Recency earning Hub, and the emerging technology page and long-term HIV infections will enable the emographic groups that may benefit from and may also be used to monitor epidemic coring the number and percentage of recent expectation, and testing resources to increase case desubsequently interrupt disease transmission. key population type can further identify gram planning and implementation. Changes rogram impact. Inay be used to monitor the rollout of testing for gray coverage may be calculated using: dis divided by HTS_TST_POS by applicable should be performed as a supplementary test for bough the national HIV testing algorithm. The the used for surveillance purposes and are not results may or may not be returned to patients If results are returned to patients, counseling the results and emphasize that HIV care and fection status. The HTS_RECENT flow in more detail. Two cility/community and testing that involves sending



How to collect:

Data for this indicator are reported at both the facility and community levels. HTS_RECENT should be reported alongside HTS_TST at facilities and communities where tests for recent infection have been incorporated as a supplemental test to the country-approved HIV diagnostic testing algorithm.

Even if the testing algorithm requires facility or community-based providers to refer specimens to a laboratory or hub facility for testing for recent infection, the indicator should be reported under the facility or community testing partner where the specimen was collected. This means that HTS_RECENT should be reported by the clinical service partner (or equivalent) supporting the facility or community where the test for recent infection was performed. Partners supporting recent infection surveillance, such as surveillance or laboratory partners, should share results with clinical service partners to facilitate programmatic follow-up and reporting. For example, if a facility sends specimens of persons who test recent to a laboratory to perform viral load testing to confirm recent status, those results should be shared with the clinical service partner (or equivalent) where the test for recent infection was performed.

Electronic case-based surveillance systems that incorporate test for recent infection results may be used to collect and report data for this indicator. Where those systems do not exist or do not include test for recent infection results, existing HTS registers, log books, and reporting forms that have been modified to incorporate test for recent infection results may be used. Tools specifically designed for test for recent infection would be another option to collect and report data.

Country guidelines may vary in reference to the time point and setting at which testing for recent infection is conducted. HTS is recommended, but other service delivery points may be considered if the test for recent infection is conducted within a short period of initial HIV diagnosis. Ideally, the test for recent infection should be conducted at the same time as diagnosis. Data for this indicator are collected and reported regardless of whether or not test results have been returned to the patient.

If guidelines specify that viral load testing be conducted alongside the test for recent infection as part of a recent infection testing algorithm (RITA), then these results should be recorded in addition to the rapid test for recent infection (RTRI) results. Because RITA results will take longer than RTRI, do not wait for RITA results to report the RTRI results. Viral load testing should be incorporated at facilities/communities with ready access to viral load testing or sample referral networks but is not required at facilities/communities that do not have this infrastructure in place.

Key Populations:

Information on tests for recent infection should be reported by key population (PWID, MSM, TG, FSW, and people in prison or other closed settings) where it is safe to collect this information.

See Appendix A: Key Population Classification Document, to inform identification of key populations at HTS service delivery. Reporting of key population disaggregation should be consistent with what is described under the KP_PREV "How to review for data quality" section on mutual exclusivity of an individual who falls under multiple key population categories (e.g., FSW who injects drugs). In such instances, the individual should only be reported in ONE key population disaggregation category to avoid double-counting.

Note: Both key population-specific and clinical partners should complete these disaggregations, but only if it is safe to maintain these files and report. Age and sex data on key populations receiving tests for recent infection will not be reported. Please refer to the KP_PREV indicator reference sheets for more information on working with key populations. The first priority of data collection and reporting of HTS_RECENT among key populations must be to do no harm. These data must be managed confidentially to ensure the identities of individuals are protected and to prevent further stigma and discrimination.

How to review for data quality:

- HTS_TST_POS (≥15 years) ≥ HTS_RECENT: The number of persons age ≥15 years who received HIV testing services and received a positive result should be greater than or equal to the number of persons who tested for recent infection.
- HTS_RECENT (RTRI) > HTS_RECENT (confirmatory testing): The number of persons with a RTRI result should be greater than the number of persons with a confirmatory testing result. Confirmed results, if viral load testing is being done, should be reported as a subset of RTRI results.
- HTS_RECENT ≥ subtotal of pregnancy or key population disaggregates: The number of persons who tested for recent infection should be greater than or equal to the sum of the pregnancy or key population disaggregation group.

How to calculate annual total:

Sum results across quarters.

Disaggregations:	Numerator Disaggregations:		
	Disaggregate Groups	Disaggregates	
	Modality and RTRI Result by Age/Sex (community-level reporting) [Required]	 Index by RTRI recent or long-term result: 15-19 F/M, 20-24 F/M, 25-29 F/M, 30-34 F/M, 35-39 F/M, 40-44 F/M, 45-49 F/M, 50+ F/M, Unknown Age F/M Mobile by RTRI recent or long-term result: 15-19 F/M, 20-24 F/M, 25-29 F/M, 30-34 F/M, 35-39 F/M, 40-44 F/M, 45-49 F/M, 50+ F/M, Unknown Age F/M VCT by RTRI recent or long-term result: 15-19 F/M, 20-24 F/M, 25-29 F/M, 30-34 F/M, 35-39 F/M, 40-44 F/M, 45-49 F/M, 50+ F/M, Unknown Age F/M Other community testing platform by RTRI recent or long-term result: 15-19 F/M, 20-24 F/M, 25-29 F/M, 30-34 F/M, 35-39 F/M, 40-44 F/M, 45-49 F/M, 50+ F/M, Unknown Age F/M 	
	Modality and RTRI Result by Age/Sex (facility-level reporting) [Required]	 Index by RTRI recent or long-term result: 15-19 F/M, 20-24 F/M, 25-29 F/M, 30-34 F/M, 35-39 F/M, 40-44 F/M, 45-49 F/M, 50+ F/M, Unknown Age F/M Emergency by RTRI recent or long-term result: 15-19 F/M, 20-24 F/M, 25-29 F/M, 30-34 F/M, 35-39 F/M, 40-44 F/M, 45-49 F/M, 50+ F/M, Unknown Age F/M Inpatient by RTRI recent or long-term result: 15-19 F/M, 20-24 F/M, 25-29 F/M, 30-34 F/M, 35-39 F/M, 40-44 F/M, 45-49 F/M, 50+ F/M, Unknown Age F/M PMTCT [ANC1 only] by RTRI recent or long-term result: 15-19 F/M, 20-24 F/M, 25-29 F/M, 30-34 F/M, 35-39 F/M, 40-44 F/M, 45-49 F/M, 50+ F/M, Unknown Age F/M PMTCT [post ANC1: pregnancy/L&D/BF] by RTRI recent or long-term result: 15-19 F/M, 20-24 F/M, 25-29 F/M, 30-34 F/M, 35-39 F/M, 40-44 F/M, 45-49 F/M, 50+ F/M, Unknown Age F/M STI by RTRI recent or long-term result: 15-19 F/M, 20-24 F/M, 25-29 F/M, 30-34 F/M, 35-39 F/M, 40-44 F/M, 45-49 F/M, 50+ F/M, Unknown Age F/M TB by RTRI recent or long-term result: 15-19 F/M, 20-24 F/M, 25-29 F/M, 30-34 F/M, 35-39 F/M, 40-44 F/M, 45-49 F/M, 50+ F/M, Unknown Age F/M VCT by RTRI recent or long-term result: 15-19 F/M, 20-24 F/M, 25-29 F/M, 30-34 F/M, 35-39 F/M, 40-44 F/M, 45-49 F/M, 50+ F/M, Unknown Age F/M VMMC by RTRI recent or long-term result: 15-19 F/M, 20-24 F/M, 25-29 F/M, 30-34 F/M, 35-39 F/M, 40-44 F/M, 45-49 F/M, 50+ F/M, Unknown Age F/M Other PITC by RTRI recent or long-term result: 15-19 F/M, 20-24 F/M, 25-29 F/M, 50+ F/M, Unknown Age F/M Other PITC by RTRI recent or long-term result: 15-19 F/M, 40-44 F/M, 45-49 F/M, 50+ F/M, Unknown Age F/M Other PITC by RTRI recent or long-term result: 15-19 F/M, 40-44 F/M, 45-49 F/M, 50+ F/M, Unknown Age F/M Other PITC by RTRI recent or long-term result: 15-19 F/M, 40-44 F/M, 45-49 F/M, 50+ F/M, Unknown Age F/M 	
	Confirmed Result through Viral Load Testing by Age/Sex [Required if doing RITA] RTRI Result by Key Population Type [Required]	 Confirmed recent or long-term result: 15-19 F/M, 20-24 F/M, 25-29 F/M, 30-34 F/M, 35-39 F/M, 40-44 F/M, 45-49 F/M, 50+ F/M, Unknown Age F/M RTRI recent by people who inject drugs (PWID), men who have sex with men (MSM), transgender people (TG), female sex workers (FSW), people in prison and other closed settings RTRI long-term by people who inject drugs (PWID), men who have sex with men (MSM), transgender people (TG), female sex workers (FSW), people in prison and other closed settings 	

Confirmed Result through Viral Load Testing by Key Population Type [Required if doing RITA and data available]

- Confirmed recent by people who inject drugs (PWID), men who have sex with men (MSM), transgender people (TG), female sex workers (FSW), people in prison and other closed settings
- Confirmed long-term by people who inject drugs (PWID), men who have sex with men (MSM), transgender people (TG), female sex workers (FSW), people in prison and other closed settings

Denominator Disaggregations:		
Disaggregate Groups	Disaggregates	
N/A	N/A	

Disaggregate descriptions & definitions:

Modality

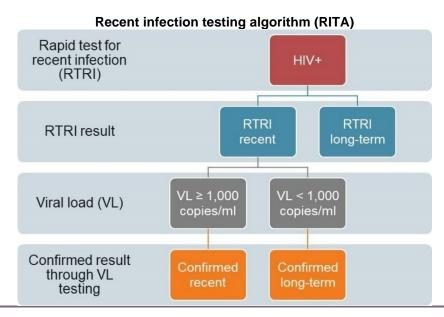
 Service delivery modalities can reflect a reason for testing (index, STI), as well as, the location/place of testing (e.g., inpatient ward, VCT drop-in center). This should match the modalities used for HTS_TST reporting. Please refer to the HTS_TST indicator reference sheet for descriptions of the modalities.

RTRI result

- RTRI refers to the rapid test for recent infection. All results from the RTRI should be reported regardless of viral load testing to confirm RTRI recent results.
- A recent result on the RTRI means that the person was likely infected within the last one year. The recent result may be confirmed with viral load.
- A long-term result on the RTRI means that the person was like infected more than one year ago. This is the final result and does not require additional testing.
- The RTRI may produce two other results: invalid and HIV negative. These results should not be reported for this indicator but should be captured in the country's recent infection surveillance database for monitoring purposes. In the event of an invalid or HIV-negative result, please follow the country's established procedures for dealing with these results (e.g., retesting, reporting, quality control, etc.).

Confirmed result through viral load testing

- Viral load testing is done to confirm RTRI recent results as part of a recent infection testing algorithm (RITA). Persons who receive viral load testing should be reported as a subset of those reported under RTRI.
- A confirmed recent result refers to RTRI recent cases that have been confirmed by viral load testing to be truly recent.
- A confirmed long-term result refers to RTRI recent cases that have been found to be long-term based on viral load testing (false recent cases).



PEPFAR-support definition:

Standard definitions of DSD and TA-SDI apply.

<u>For HTS services, direct service delivery includes</u>: ongoing procurement of critical HTS related commodities such as rapid HIV test kits or requisite materials (lancets, capillary tubes), samples and materials for proficiency testing, other HIV diagnostic commodities, or funding for salaries of HIV testing service providers including counselors, laboratory technicians, program managers, and/or community health workers. Staff who are responsible for the completeness and quality of routine patient records (paper or electronic) can be counted here; however, staff who exclusively fulfill MOH and donor reporting requirements cannot be counted.

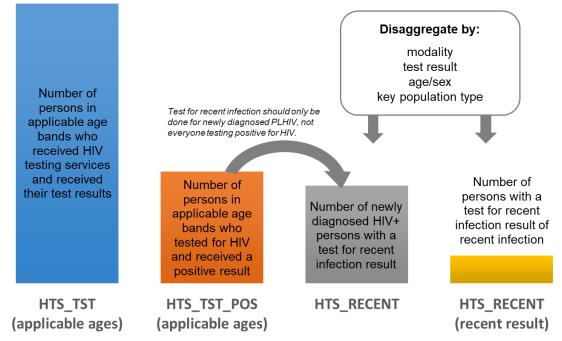
For HTS services, ongoing support for service delivery improvement includes: clinical mentoring/supportive supervision, HTS training, HTS guidance development, routine support of HTS M&E and reporting, or HIV test kits consumption forecasting and supply management.

Guiding narrative questions:

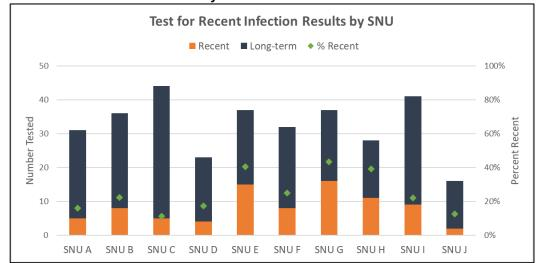
- 1. As testing for recent infection is being scaled, please describe the stage/scope of implementation (SNUs, sites, populations, etc.).
- 2. If viral load testing is being done to confirm recent status, please explain if the total number of people who received confirmatory testing does not equal the number reported under RTRI recent. Note that due to turnaround time, viral load results may be delayed, and RTRI results should be reported regardless of whether viral load results are available.
- If HTS_RECENT does not equal HTS_TST_POS (>15 years) for the sites/populations
 doing testing for recent infection, please explain why. Note that newly diagnosed PLHIV
 infected with HIV-2 who are not co-infected with HIV-1 should not be tested for recent
 infection.
- 4. Calculate the percent recent by dividing the number of persons with a recent result by the total number of persons tested. Please explain whether the percent recent is expect, and if not, what investigations are being done.

Data Visualization & Use Examples:

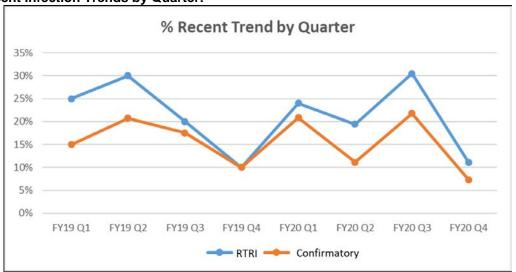
HIV Recency Testing Cascade:



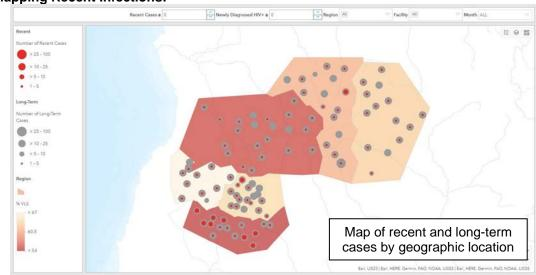
Test for Recent Infection Results by SNU:



Recent Infection Trends by Quarter:



Mapping Recent Infections:



HTS_SELF		
Description:	Number of individual HIV self-test kits distributed	
Numerator:	Number of individual HIV self-test kits distributed	This indicator aims to monitor trends in the distribution of HIV self-test kits within a country at the lowest distribution point.
Denominator:	N/A	
Indicator changes (MER 2.0 v2.4 to v2.5):	None	
Reporting level:	Facility & Community	
Reporting frequency:	Quarterly	
How to use:	This is the first MER indicator to monitor PEPI approaches and distribution HIV self-test kits.	
	fluid or blood), performs an HIV test, and then private setting, either alone or with a trusted p and requires self-testers with a reactive (prelir from a trained provider using a validated natio approaches range from unassisted self-testing	rerson. HIV self-testing is a screening test minary positive) result to receive further testing and testing algorithm. HIV self-testing (with limited or no instruction provided) to provider demonstrates how to use the self-test ways (i.e., by providers or outreach workers, of HIV self-test kits may also occur (e.g., to
	This indicator aims to monitor trends in the distant the lowest distribution point (i.e., between the user(s)/recipient). The implementation of HIV enhance access to and uptake of HIV testing uptake is low and undiagnosed HIV infection in and key populations).	ne distributer and the intended self-testing programs should facilitate and services for populations where HIV test
How to collect:	The suggested data source is a (newly develor logbook. This will minimize any potential confureporting since HIV self-testing is only a screen HTS_TST which only includes diagnostic testing is not possible, revise existing HTS registers, to include very clear labels to indicate self-testing tegister from being counted and reported under the self-testing tegister from being counted and reported under the self-testing tegister from being counted and reported under the self-testing tegister from being counted and reported under the self-testing terms are self-testing terms.	usion with HTS_TST data collection and ening test and should not be reported under ing. If a standalone HIVST register or logbook log books, and reporting forms already in use ting to prevent information entered in an HTS
	Note that one individual can receive multiple s for their partner or partners). Data for the nur the number of individual HIV self-test kits of individuals receiving an HIV self-test kit. No captured and reported at the lowest distribution the individual/site giving out self-test kits and of the top prevent double counting between the various	merator should be generated by counting distributed and NOT the number of umber of self-test kits distributed should be on point. The lowest distribution point refers to capturing data for monitoring purposes. This is
	a total of 50 self-test kits to give out during an from their event having given out 30 self-test k point would be the outreach workers who are	nting partner gives their peer outreach workers outreach event. The outreach workers return kits. In this scenario, the lowest distribution capturing the monitoring data. Therefore, the each of these lowest distribution counts should

The disaggregation by type of self-testing provides information about the proportion of test kits distributed through each model (i.e., directly assisted vs. unassisted self-testing). Further disaggregation by "number of tests distributed to a person by age/sex" (for both directly assisted and unassisted self-testing) and "test kit distributed for use by" (for unassisted self-testing) can provide information about what subpopulations are receiving HIVST kits and who the test kit is intended for use by (i.e., self, sex partner, other) in the unassisted model. The findings can support national government and PEPFAR programs to assess how efficient different distribution approaches are at reaching target populations. These data may also be useful for projecting programmatic commodities (e.g., self-test kits) and systems needs (e.g., staffing resources). It is important to note that for the purposes of this indicator, it is assumed that the tests distributed to individuals and counted in the directly assisted self-testing model are the used by individuals that received them so the disaggregation for "test kit distributed for use by" is not requested in the directly assisted model. Please refer to the example clarification below for additional details.

For example, if an 18-year-old female reports to a testing site and receives a one-on-one testing demonstration for herself – the test for herself will be reported as directly assisted and you would provide the age/sex disaggregation data for one test kit distributed in the 15-19-year-old age band. When she leaves the clinic, she takes two additional test kits along with her: one for her sex partner and one for her friend to use at a later time. The two test kits for her sex partner and friend would be counted as unassisted. For the age/sex breakdown under unassisted, 2 tests would go in the 15-19-year-old female age band because two tests were distributed to the female in that age band. The reporting follows the distribution of the test kits and not the age/sex demographics of the end user of the self-test kit. For the "test kit distributed for use by" disaggregate, you would indicate a '1' in the 'sex partner' disaggregate for the test she planned to distribute to her sex partner and a '1' in the 'other' disaggregate for the test she planned to distribute to her friend.

It is understood that registers and procedures for HIVST are still relatively new in many PEPFAR countries and specific distribution methods (e.g., vending machines) may not always allow for collection of detailed data on self-test kit distribution. As such, the only required disaggregate for this indicator will be for the type of self-testing (i.e., directly-assisted vs. unassisted). In addition, age/sex demographic information for test kits distributed using the directly-assisted self-testing model will also be required as these individuals should have received an in-person HIV test kit demonstration and demographic information should be collected at that time

Note: Although not required, implementing partners should attempt to document and report information about actual use of self-test kits. This includes who used the test kit, the test result from the self-test and linkage to retesting (if result is reactive), particularly when directly assisted HIVST occurs. Methods used may include request the return of the kits or follow up calls to determine outcomes. This information can further inform whether HIVST services are reaching individuals who may be HIV-positive and if those individuals are retesting to confirm their diagnosis.

For more information on HIV self-testing, please refer to the "WHO Guidelines on HIV Self-Testing and Partner Notification" released in December 2016. To review a repository of country-specific guidance and polices related to HIV self-testing, please visit the HIV Self-Testing Research and Policy Hub.

How to review for data quality:

Data should be reviewed regularly for the purposes of program management, to monitor progress towards achieving targets, and to identify and correct any data quality issues. For example, the number of test kits distributed should not be greater than the number of test kits a provider allocated during the reporting period. Pay careful attention to the number of HIVST kits distributed at pharmacies and online.

Implementing partners should review their data to ensure that HTS_SELF is not reported under HTS_TST (or HTS_TST_POS) results. Furthermore, data should be reviewed to ensure the numerator does not include the number of HIV self-tests performed

	or used, nor does it reflect a d HTS_TST).	efinitive diagnosis (which would be reported under
	The "directly-assisted" disaggregate should be reviewed to see if additional information was collected related to: 1) test result (negative or reactive) and 2) linkage for repeat testing to confirm a reactive self-test result. While not required for this indicator, this information should be collected by implementing partners as part of routine program monitoring.	
How to calculate annual total:	Sum results across quarters.	
Disaggregations:		Numerator Disaggregations:
	Disaggregate Groups	Disaggregates
	Type of self-testing	Directly-assisted
	[Required]	Unassisted
	Number of Test Kits Distributed to a Person by Age/Sex [Required for Directly Assisted; Optional for Unassisted]	 Directly-assisted by: 10-14 F/M, 15-19 F/M, 20-24 F/M, 25-29 F/M, 30-34 F/M, 35-39 F/M, 40-44 F/M, 45-49 F/M, 50+ F/M, Unknown Age F/M Unassisted by: 10-14 F/M, 15-19 F/M, 20-24 F/M, 25-29 F/M, 30-34 F/M, 35-39 F/M, 40-44 F/M, 45-49 F/M, 50+ F/M, Unknown Age F/M
	Number of Test Kits Distributed to Key Populations [Optional for both Directly Assisted and Unassisted]	 People who inject drugs (PWID): Directly-assisted, Unassisted Men who have sex with men (MSM): Directly-assisted, Unassisted Transgender people (TG): Directly-assisted, Unassisted Female sex workers (FSW): Directly-assisted, Unassisted People in prison and other closed settings: Directly-assisted, Unassisted
	Test kit distributed for use by [For Unassisted Only; Reporting Optional if data are available]	Unassisted self-testing by:
	ı	Denominator Disaggregations:
	Disaggregate Groups	Disaggregates
	N/A	N/A
Disaggregate descriptions & definitions:	 Type of self-testing: Directly assisted HIVST refers to trained providers or peers giving individuals an inperson demonstration before or during HIVST of how to perform the test and interpret the test result (WHO, 2016). Unassisted HIVST refers to when individuals self-test for HIV and only use an HIVST kit with manufacturer-provided instructions for use. In addition to reporting the total number of HIV self-test kits distributed to individuals, the HTS_SELF indicator includes several disaggregates to characterize aspects of distribution (WHO, 2016). 	
	Test kit distributed for use b	y [For Unassisted Only; Reporting]:
	Self: Individual that HIV self-test kit was distributed to intends to use the test kit on him-	
	or herself.Sex Partner: Individual that	t HIV self-test kit was distributed to plans to further distribute
	the self-test kit for use on his or her sexual partner(s).	
	1	self-test kit was distributed to plans to further distribute the t is not themselves or one of their sex partners (e.g., relative,
PEPFAR-support	Standard definition of DSD an	d TA-SDI used.
definition:	procurement of HIVST kits or	nodities for the distribution of HIVST kits includes: ongoing funding for salaries of providers who distribute or directly bunselors, laboratory technicians, program managers, and

	community health workers. Staff who are responsible for the completeness and quality of routine patient records (paper or electronic) can be counted here; however, staff who exclusively fulfill MOH and donor reporting requirements cannot be counted.
	For HIVST, ongoing support for service delivery improvement includes: clinical mentoring/supportive supervision, HIVST training, HIVST guidance development, site level QI/QA, routine support of HIVST M&E and reporting, or HIVST kit consumption forecasting and supply management.
Guiding narrative questions:	 Describe the process/methods and challenges for tracking distribution of test kits. Describe process/methods and challenges for tracking use of self-test kits. Describe process/methods and challenges for tracking linkage of individuals for repeat testing to confirm a reactive self-test result.

HTS_TST (i	including HTS_TST_POS)	
Description:	Number of individuals who received HIV Testing Services (HTS) and received their test results	
Numerator:	Number of individuals who received HIV Testing Services (HTS) and received their test results	The numerator captures the number of individuals who received HIV Testing Services (HTS) and received their test results. At a minimum, this means the person was tested for HIV and received their HIV test results
Denominator:	N/A	
Indicator changes (MER 2.0 v2.4 to v2.5):	None	
Reporting level:	Facility & Community	
Reporting frequency:	Quarterly	
How to use:	This indicator is intended to monitor trends in the uptake of HTS (regardless of the service delivery modality and population group) within a country. The disaggregation by test result provides information about the proportion of persons	
	Further disaggregations are intended to mon (age, sex, and test result), HTS setting and s support national governments and PEPFAR identify gaps in HTS services. These data may commodities and system needs such as HIV the numerator reflects the number of individual Please reference the WHO Consolidated Gui information "relevant to the provision of HTS delivery of HTS that are common in a variety http://www.who.int/hiv/pub/guidelines/hiv-test	programs to determine the coverage and ay also be useful for projecting programmatic test kits and other staffing resources, although als tested, not the number of tests performed. idelines on HIV Testing Services for andissues and elements for effective of settings, contexts and diverse populations". ting-services/en/
How to collect:	Existing HTS registers, log books, and reporting forms already in use to capture HTS can be revised to include the updated disaggregation categories. Examples of data collection forms include client intake forms, activity report forms, or health registers such as HTS registers, health information systems and non-governmental organization records. Data for the numerator should be generated by counting the total number of individuals who received HTS and their test results. Note: Although several other MER indicators (see below) may report on the HIV status of individuals, actual testing of individuals must be reported under HTS_TST. Thus, any persons who are newly tested as part of the programs linked to the indicators listed below (i.e., PMTCT, TB, VMMC, Prevention services) must be reported under one of the HTS_TST modalities, unless otherwise indicated below. • PMTCT_STAT (data from PMTCT_STAT auto-populates to HTS_TST PMTCT ANC1-Only modality) • TB_STAT (data from TB_STAT auto-populates to HTS_TST TB modality) • VMMC_CIRC (data from VMMC_CIRC auto-populates to HTS_TST VMMC modality) • HTS_INDEX (data from HTS_INDEX auto-populates to HTS_TST Index modality) • PrEP_CURR • PP_PREV • KP_PREV • OVC_HIVSTAT	

Importantly, if a site does not report on TB_STAT, VMMC_CIRC, or PMTCT_STAT, any HIV testing conducted in locations related to VMMC, PMTCT or TB should be reported under the 'Other PITC' modality of HTS_TST.

For an individual to be counted under this indicator, that individual's HIV diagnosis must be confirmed using a nationally validated testing algorithm. For example, an HIV-positive rapid HIV test performed at the community- or facility- level must be confirmed with a second test, which may be performed at the same site or at a different facility. If the confirmatory test is performed at a different facility, then this may entail follow-up by implementing partners to confirm the diagnosis before reporting on this indicator. The implementing partner who first identified and tested the individual should report on HTS_TST under the appropriate modality; however, that implementing partner must ensure that the diagnosis of the individual tested is confirmed. Only a confirmed diagnosis (positive or negative) counts under HTS_TST regardless of the modality used for reporting. Similarly, simply only confirming the diagnosis of an individual who has already been tested (as per the national testing algorithm) does not fulfill the requirements for reporting on HTS_TST regardless of the modality used.

For children <1, only if serologic tests are used for diagnostic purposes should they be reported under HTS_INDEX. Serologic tests for screening infants should be excluded (including tests to look for HIV exposure at age 9 months or another time point). For example, if the partner/program uses serologic-based testing to confirm absence of HIV infection in infants <1-year-old who have not breastfed for at least 3 months prior to testing, you may use the HTS_INDEX <1 disaggregate to report negative diagnostic results for such cases. However, since diagnosis of HIV infection in infants is based on virologic and not serologic tests, the general expectation is not to see results in the "< 1" disaggregate of the HTS_INDEX indicator. HIV virologic testing of HIV-exposed infants should be counted under PMTCT_EID and PMTCT_HEI_POS.

Retesting for verification of HIV positive status before or at antiretroviral (ART) initiation should not be counted under HTS_TST since testing of this individual will have already been counted at the point of the initial diagnosis. Retesting for verification is primarily done as a quality assurance activity to avoid misdiagnosis and to ensure those initiated on ART are indeed HIV positive. Therefore, retesting for verification should only be performed for persons who have received an HIV diagnosis but have not yet been initiated on ART. While retesting for verification should not be recorded as HTS_TST or HTS_TST_POS, these data should nevertheless be tracked and rates of discordancy monitored.

Key Populations (KPs):

Provision of information (tested, tested positive, tested negative) on KPs (FSW, MSM, Transgender people, PWID, and people in prisons and other closed settings) who were tested and received their results should be reported under the KP disaggregates. However, the KP disaggregate is NOT an HTS_TST modality. All KP testing should be reported under the appropriate modality. For example, a community site keeps secure and safe records of all key populations tested at that site. This community site has determined it can report on the KP disaggregate in a safe and confidential way. Of the 100 individuals KPs who were tested and received their results (including confirmation of diagnosis) at this site, the community site reports 100 under the appropriate modality (in this case, VCT) AND reports 100 under the KP disaggregate.

See Appendix A: Key Population Classification Document, to inform identification of key populations at HTS service delivery. However, reporting of key population disaggregation should be consistent with what is described under the KP_PREV "How to review for data quality" section on mutual exclusivity of an individual who falls under multiple key population categories (e.g., FSW who injects drugs). In such instances, the individual should only be reported in ONE key population disaggregation category to avoid double-counting.

Note: Both key population-specific and clinical partners should complete these disaggregations, but only if it is safe to maintain these files and report. Age and sex data on key populations receiving tests for recent infection will not be reported. Please refer to the KP_PREV indicator reference sheets for more information on working with KPs.

The first priority of data collection and reporting of HTS among key populations must be to do no harm. These data must be managed confidentially to ensure the identities of individuals are protected and to prevent further stigma and discrimination of key populations.

Note the misalignment of reporting frequency between HTS_TST [quarterly] and KP_PREV [semi-annually] and the differences in the process of de-duplication of individuals (HTS_TST is de-duplicated within the quarter, whereas KP_PREV is de-duplicated within the fiscal year). For example, if a KP is reached and tested more than once within the fiscal year, s/he will only be counted once under KP_PREV but could be counted multiple times under HTS_TST KP disaggregation during same the fiscal year if the KP was tested multiple times in different quarters. However, if a KP is tested multiple times within the same quarter, s/he should be deduplicated (i.e., only be counted once in the quarter). Please be cognizant of such limitations when interpreting KP_PREV, HTS_TST, and HTS_TST_POS cascade data by key populations.

Data Systems and Tools

When developing or modifying existing monitoring and evaluation systems and tools to collect and report on this indicator, the following information should be considered (* designates data elements that are required for HTS_TST reporting in DATIM):

- 1. This indicator counts the number of individuals tested not the number of tests conducted. All efforts should be made to ensure data are collected on individuals tested vs. number of tests conducted through de-duplication. Within HTS registers, collecting data on the following variables should be considered to help in these efforts:
 - a. Retesting status: new tester, re-tester (i.e., tested in the last 3 months), retesting to verify an HIV-positive diagnosis before ART initiation
 - b. HIV testing services *HIV test results, date of HIV test, receipt of HIV test results, previously tested during the reporting period
 - Demographic Client's Unique ID, name, *sex, and *age at time of HTS services
 - d. Date HIV-positive individual was linked to treatment
 - e. Site *site name and ID, district, region, province, and *service delivery modality
- 2. Using unique identifiers for individuals is one way to account for retesting and avoid double reporting if electronic systems are available to easily link data through these unique identifiers. Another approach is to record information about prior testing on the HTS client register.
- 3. For an individual to be counted under HTS_TST, their HIV diagnosis must be confirmed using a nationally validated testing algorithm. For example, an HIV-positive rapid HIV test performed at the community- or facility- level must be confirmed with a second test, which may be performed at the same site or at a different facility. If the confirmatory test is performed at a different facility, then this may entail follow-up by implementing partners to confirm the diagnosis before reporting on this indicator. The implementing partner who first identified and tested the individual should report on HTST_TST under the appropriate modality; however, that implementing partner must ensure that the diagnosis of the individual tested is confirmed. That is, only a confirmed diagnosis (positive or negative) counts under HTS_TST regardless of the modality used for reporting. Similarly, simply only confirming the diagnosis of an individual who has already been tested (as per the national testing algorithm) does not fulfill the requirements for reporting on HTS_TST regardless of the modality used.
- 4. Note: Retesting for verification of HIV positive status before or at antiretroviral (ART) treatment initiation is only done for persons who have already been diagnosed HIV-positive as per the national HIV testing guidelines. All clients diagnosed HIV-positive should be retested for verification before or at ART initiation with a new specimen and

How to review for data quality: How to calculate annual total:	preferably a second operator using the same national HIV testing strategy. Retesting for verification is primarily done as a quality assurance activity to avoid misdiagnosis and to ensure those initiated on ART and treatment services are indeed HIV positive. Thus, HIV testing conducted to verify status should not be counted under HTS_TST, since their initial HIV diagnosis will have already been counted at the point of the initial receipt of the HIV diagnosis (as per the national HIV testing guidelines). 5. Patient level Deduplication: adding "has patient been tested in the last 3 months" to the HTS facility and community registers can help implementing partners de-duplicate at the reporting level. Only one age disaggregation type is used for age/sex/test result received: The number of individuals newly receiving ART must be disaggregated by age and sex. Sum results across quarters.	
Disaggregations:		Numerator Disaggregations:
	Disaggregate Groups	Disaggregates
	HTS Modality and Result by Age/Sex (Community-Level HTS Reporting) [Required] Underlined modalities auto-populate for their respective parent indicators. HTS Modality and Result by Age/Sex (Facility-Level HTS Reporting) [Required] Underlined modalities auto-populate for their respective parent indicators.	 Index (by Positive/Negative result) by: <1 F/M, 1-4 F/M, 5-9 F/M, 10-14 F/M, 15-19 F/M, 20-24 F/M, 25-29 F/M, 30-34 F/M, 35-39 F/M, 40-44 F/M, 45-49 F/M, 50+ F/M, Unknown Age F/M Mobile (by Positive/Negative result) by: <1 F/M, 1-4 F/M, 5-9 F/M, 10-14 F/M, 15-19 F/M, 20-24 F/M, 25-29 F/M, 30-34 F/M, 35-39 F/M, 40-44 F/M, 45-49 F/M, 50+ F/M, Unknown Age F/M VCT (by Positive/Negative result) by: <1 F/M, 1-4 F/M, 5-9 F/M, 10-14 F/M, 15-19 F/M, 20-24 F/M, 25-29 F/M, 30-34 F/M, 35-39 F/M, 40-44 F/M, 45-49 F/M, 50+ F/M, Unknown Age F/M Other Community Testing Platform (by Positive/Negative result) by: <1 F/M, 15-19 F/M, 30-34 F/M, 35-39 F/M, 40-44 F/M, 5-9 F/M, 10-14 F/M, 15-19 F/M, 20-24 F/M, 25-29 F/M, 30-34 F/M, 35-39 F/M, 40-44 F/M, 45-49 F/M Index (by Positive/Negative result) by: <1 F/M, 1-4 F/M, 5-9 F/M, 10-14 F/M, 15-19 F/M, 20-24 F/M, 25-29 F/M, 30-34 F/M, 35-39 F/M, 40-44 F/M, 45-49 F/M, 50-4 F/M, Unknown Age F/M Index (by Positive/Negative result) by: <1 F/M, 1-4 F/M, 5-9 F/M, 10-14 F/M, 15-19 F/M, 20-24 F/M, 25-29 F/M, 30-34 F/M, 35-39 F/M, 40-44 F/M, 45-49 F/M, 50+ F/M, Unknown Age F/M Emergency (by Positive/Negative result) by: <1 F/M, 1-4 F/M, 5-9 F/M, 10-14 F/M, 15-19 F/M, 20-24 F/M, 25-29 F/M, 30-34 F/M, 35-39 F/M, 40-44 F/M, 45-49 F/M, 50+ F/M, Unknown Age F/M Inpatient (by Positive/Negative result) by: <1 F/M, 1-4 F/M, 5-9 F/M, 10-14 F/M, 15-19 F/M, 20-24 F/M, 25-29 F/M, 30-34 F/M, 35-39 F/M, 40-44 F/M, 45-49 F/M, 50+ F/M, Unknown Age F/M Malnutrition (by Positive/Negative result) by: <1 F/M, 1-4 F/M Pediatric <5 Clinic (by Positive/Negative result) by: <1 F/M, 1-4 F/M Pediatric <5 Clinic (by Positive/Negative result) by: <1 F/M, 1-4 F/M PMTCT [ANC1-Only] (by Positive/Negative result) by: <1 F/M, 1-4 F/M PMTCT [ANC1-Only] (by Positive/Negative result) by: <1 F/M, 1-4 F/M POSITIVE/Negative result) by: <1 F/M, 1-4 F/M, 5-9 F/M, 10-14 F/M, 15-19 F/M, 20-24 F/M, 25-29 F/M, 30-3

Result by Key Population Type [Required]	F/M, 35-39 F/M, 40-44 F/M, 45-49 F/M, 50+ F/M, Unknown Age F/M • TB (by Positive/Negative result) by: <1 F/M, 1-4 F/M, 5-9 F/M, 10-14 F/M, 15-19 F/M, 20-24 F/M, 25-29 F/M, 30-34 F/M, 35-39 F/M, 40-44 F/M, 45-49 F/M, 50+ F/M, Unknown Age F/M • VCT (by Positive/Negative result) by: <1 F/M, 1-4 F/M, 5-9 F/M, 10-14 F/M, 15-19 F/M, 20-24 F/M, 25-29 F/M, 30-34 F/M, 35-39 F/M, 40-44 F/M, 45-49 F/M, 50+ F/M, Unknown Age F/M • TB (Positive/Negative): <1, 1-9, 10-14 M, 10-14 F, 15-19 M, 15_19 F, 20-24 M, 20-24 F, 25-29 M, 25-29 F, 30-34 M, 30-34 F, 35-39 M, 35-39 F, 40-49 M, 40-49 F, 50+ M, 50+ F; • VMMC (by Positive/Negative result) by: <1 M, 1-4 M, 5-9 M, 10-14 M, 15-19 M, 20-24 M, 25-29 M, 30-34 M, 35-39 M, 40-44 M, 45-49 M, 50+ M, Unknown Age M • Other PITC (by Positive/Negative result) by: <1 F/M, 1-4 F/M, 5-9 F/M, 10-14 F/M, 15-19 F/M, 20-24 F/M, 25-29 F/M, 30-34 F/M, 35-39 F/M, 40-44 F/M, 45-49 F/M, 50+ F/M, Unknown Age F/M • People who inject drugs (PWID) by Positive/Negative Men who have sex with men (MSM) by Positive/Negative Transgender people (TG) by Positive/Negative Female sex workers (FSW) by Positive/Negative People in prison and other closed settings by Positive/Negative
Disaggregate Groups	Disaggregates
N/A	N/A
 D:	5.6 1 1½

Disaggregate descriptions & definitions:

Disaggregates: Service Delivery Modality

In addition to reporting the total number of individuals tested and receiving their test results and the total type of test results received (negative, positive), HTS_TST data should be disaggregated by service delivery modality, and then also by age/sex/test result within each service delivery modality. Service delivery modalities can reflect a reason for testing (index, STI), as well as, the location/place of testing (e.g., inpatient ward, VCT drop-in center). For example, STI and Index in this context refer to a reason a person is seeking or being offered an HIV test i.e., the person suspects he/she may have an STI or the person is a contact of an index client (see modalities below for more details). In either case (STI or index), that person should be reported under either STI or index even if he/she were tested for HIV any other location or setting (inpatient, VCT, drop-in center). That is, reporting the reason for testing as either STI or Index takes precedence over all other modalities. A single person should only be counted once under any given modality.

Service delivery modalities are defined as:

Community-based testing: Applies to any testing done outside of a designated health facility. Within community-based testing, the following disaggregates are available:

positive mother and children of male-index clients (fathers) whose biological mother is HIV-positive, deceased, or her HIV status is not known or not documented. Conversely, if the index client is the child, his/her mother should be tested, and if positive or deceased, the father should be tested as well. In this way, provision of index testing services is non-directional, whereby we are trying to follow transmission of the disease, and every newly identified positive becomes a subsequent index client from whom to elicit contacts. While testing the contacts of an index client may occur in mobile, VCT or other community testing venue, this testing should be reported under HTS_INDEX. That is, if an individual could be reported under both HTS_INDEX and another HTS_TST modality, that individual should only be reported once under HTS_INDEX. Again, the index modality under HTS_TST will auto-populate from HTS_INDEX (see HTS_INDEX reference sheet for more information).

- B. **Mobile:** Testing in Mobile ad hoc or temporary testing locations, such as community centers, schools, workplaces, and includes testing in mobile unit such as tents and vans. Testing related to VMMC services is not included here and should be reported under facility based VMMC modality.
- C. **VCT (Voluntary Counseling and Testing):** Includes testing conducted in standalone VCT center that exists outside of a designated health facility (e.g., drop-in-center, wellness clinic where HTS services are provided, testing sites aimed at key populations, etc.).
- D. Other community platforms: Includes all community-based modalities not captured above (e.g., ad hoc testing campaign that does not satisfy the mobile testing definition, social network testing amongst high risk populations, and community-based OVC testing) should be entered under this modality. Note that any social network testing reported under this modality should be based on individuals tested and not the number of 'testing coupons' that may have been distributed.

Facility-based testing: Applies to any testing occurring inside a designated health facility. Within the facility-based testing, the following disaggregates are available:

- E. Index: Importantly, the index modality under HTS_TST will auto-populate from HTS_INDEX (see HTS_INDEX reference sheet for more information). Index testing, also referred to as partner testing/partner notification services, is an approach whereby the exposed contacts (i.e., sexual partners, biological children and anyone with whom a needle was shared) of an HIV-positive person (i.e., index client), are elicited and offered HIV testing services. That is, in this context, Index testing refers to any HIV testing of contacts of an index client (i.e., a known positive). Only the following persons count as contacts: current or past sexual partner(s), biological children /parents (if index case is child) or anyone with whom a needle was shared. Biological children reported under HTS INDEX should only include children of an HIV-positive mother and children of male-index clients (fathers) whose biological mother is HIV-positive, deceased, or her HIV status is not known or not documented. Conversely, if the index client is the child, his/her mother should be tested, and if positive or deceased, the father should be tested as well. In this way, provision of index testing services is non-directional, whereby we are trying to follow transmission of the disease, and every newly identified positive becomes a subsequent index client from whom to elicit contacts. While testing the contacts of an index client may occur in mobile, VCT or other community testing venue, this testing should be reported under HTS INDEX. That is, if an individual could be reported under both HTS INDEX and another HTS TST modality, that individual should only be reported once under HTS_INDEX. Again, the index modality under HTS TST will auto-populate from HTS INDEX (see HTS INDEX reference sheet for more information).
- F. Provider Initiated Counseling and Testing (PITC):
 - a. **Emergency:** Includes persons tested or seen in a designated emergency department or ward for the immediate care and treatment of an unforeseen illness or injury.
 - b. **Inpatient:** Includes PITC occurring among those patients admitted in the inpatient and surgery wards.

- c. Malnutrition: Clinics and inpatient wards predominately dedicated to the treatment of malnourished children. While this service delivery modality may be part of either inpatient or outpatient services, if an individual could be reported under both malnutrition and another service delivery modality, report an individual only once and under malnutrition. However, the biological children of female index cases should be classified under the Index testing modality.
- d. Pediatric <5 Clinic: Includes PITC occurring in the pediatric <5 clinic only. This modality refers only to children tested in the <5 clinic. Children tested for any other reason should be counted under the respective modality where their testing occurred. Note that this modality does not include virologic testing, which is reported under PMTCT_EID, nor rapid HIV testing used to identify HIV exposed infants. This modality should also not include children of index cases who should be classified under the Index modality or malnourished children who should be classified under Malnutrition.</p>
- e. **PMTCT (ANC1 Only):** Pregnant women tested at their 1st antenatal care clinic (ANC) for their current pregnancy (who are also reported under PMTCT_STAT) are reported under this modality. Refer to PMTCT_STAT reference sheet for guidelines on data collection. Individuals counted under PMTCT_STAT who already knew their status should not be reported under HTS_TST.
- f. PMTCT (Post ANC1: Pregnancy/L&D/BF): Includes pregnant or breastfeeding women who receive a test POST ANC1, this includes women who are tested later in pregnancy (>ANC2), during labor & delivery (L&D), and while breastfeeding.
- g. STI: Includes persons seen in a designated STI clinic as well as patients seen in the OPD for STI symptoms. This includes suspect and confirmed STI cases. HIV testing may take place in an STI clinic, an OPD, a co-located VCT or other setting. However, if the reason for the HIV testing is the individual is either a suspect or confirmed STI case, then the test should be reported under the STI modality.
- h. **TB:** Includes persons referred for HIV testing because they are a confirmed TB case. Refer to TB_STAT for guidelines on data collection for TB. Individuals counted under TB_STAT who already knew their status should not be reported under HTS TST.
- i. Other PITC: This includes any other provider-initiated testing and counseling that is not captured in one of the other testing modalities listed above. For reporting purposes, this includes testing of patients triaged to other clinics within the OPD that see patients for routine/chronic care (i.e., eye, dental, dermatology, diabetes, etc.). This does not include patients seen in the OPD for emergency care or an STI. Those patients should be classified under the emergency and STI modalities, respectively.
- G. VMMC: This modality includes HIV testing for males conducted as part of VMMC programs in both facility and mobile outreach programs. Testing is recommended through the VMMC program, although not mandatory. Refer to VMMC_CIRC for guidelines on data collection for VMMC.
- H. VCT: Refers to a clinic specifically intended for HIV testing services that is co-located within a broader health care facility. This data can typically be found in the VCT register. This should not include testing of patients referred by providers from other clinical services within the facility (TB, ANC, Inpatient, emergency, etc.). Even though the actual test may be administered in the VCT clinic, report those individuals under the serviced delivery modality from which they were referred. This modality should not include testing of exposed partners and exposed family members of an index case, who should be reported under the Index disaggregate.

PEPFAR-support definition:

Standard definitions of DSD and TA-SDI apply.

<u>For HTS services, direct service delivery includes</u>: ongoing procurement of critical HTS related commodities such as rapid HIV test kits or requisite materials (lancets, capillary tubes), samples and materials for proficiency testing, other HIV diagnostic commodities, or funding for salaries of HIV testing service providers including counselors, laboratory technicians, program managers, and/or community health workers. Staff who are

responsible for the completeness and quality of routine patient records (paper or electronic) can be counted here; however, staff who exclusively fulfill MOH and donor reporting requirements cannot be counted.

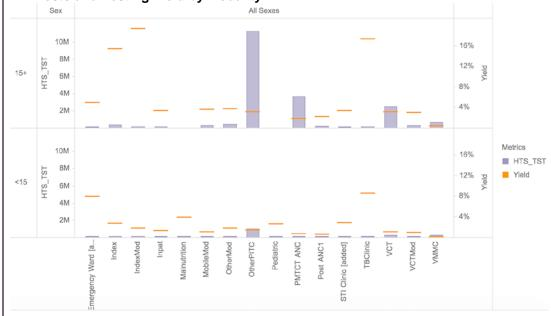
<u>For HTS services, ongoing support for service delivery improvement includes</u>: clinical mentoring/supportive supervision, HTS training, HTS guidance development, routine support of HTS M&E and reporting, or HIV test kits consumption forecasting and supply management.

Guiding narrative questions:

- 1. Please describe and/or specify any processes or data available for determining rates of retesting (not including verification testing) of both HIV positives and negatives.
- 2. Please describe processes/methods and/or quantify any estimation of linkage to treatment from diagnosis.
- 3. Please describe and/or quantify (proportions retested prior to ART, concordance or discordance rates) verification testing occurring prior to ART initiation to minimize misdiagnosis.
- 4. Please describe processes/methods for capturing new service delivery modalities (STI and Emergency) and any challenges with accurately capturing these modalities.

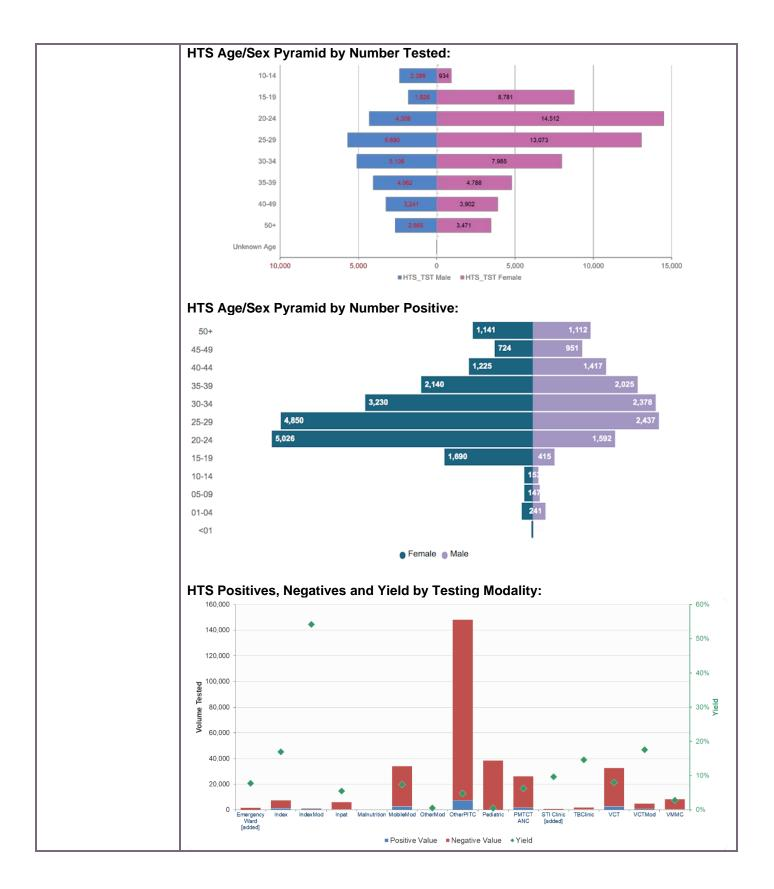
Data Visualization & Use Examples:

HIV Tests and Testing Yield by Modality:



HIV Tests and Testing Yield Among Adult Men and Adult Women Over Time:





OVC_HIV	STAT		
Description:	Percentage of orphans and vulnerable children (<18 years old) enrolled in the OVC Comprehensive program with HIV status reported to implementing partner.		
Numerator:	Number of orphans and vulnerable children (<18 years old) enrolled in the OVC Comprehensive program with HIV status reported, disaggregated by HIV status	Data sources for this indicator include HIV test results that are self-reported by OVC (or their caregivers), results of HIV Risk Assessments conducted by implementing partners, registers, referral forms, client records, or other confidential case management and program monitoring tools that track those in treatment and care.	
Denominator:	Number of orphans and vulnerable children reported under the OVC_SERV "OVC Comprehensive" disaggregate (<18 years old, active and graduated)	Denominator is not collected again as part of this indicator, but is collected under the "OVC Comprehensive" disaggregate of OVC_SERV.	
Indicator changes (MER 2.0 v2.4 to v2.5):	The population captured under this indicator changed in line with MER 2.5 changes to OVC_SERV. Under OVC_HIVSTAT, only beneficiaries enrolled in the OVC Comprehensive program will be reported. The denominator will be auto-calculated from the new OVC_SERV disaggregate "OVC Comprehensive."		
Reporting level:	Facility & Community		
Reporting frequency:	Semi-Annually		
How to use:	Given the elevated risk of HIV infection among children affected by and vulnerable to HIV, it is imperative for PEPFAR implementing partners to monitor HIV status among OVC Comprehensive beneficiaries, to assess their risk of HIV infection, and to facilitate access and continuity of treatment for those who are HIV positive. When the implementing partner determines that the child is at risk of HIV infection, the program should refer children for testing and counseling services. When the implementing partner knows the HIV status, the program should ensure that the children are linked to appropriate care and treatment services as an essential element of quality case management. OVC programs should also play an important role in family-centered disclosure, for those who are HIV positive.		
 The goal of monitoring OVC_HIVSTAT is to increase the proportion of children in Comprehensive program with a known HIV status or for whom an HIV test is not based on a risk assessment. This indicator is NOT intended to be an indicator of HIV tests performed or rec results, as these are measured elsewhere, and confirmed test results are frequ unavailable to community organizations due to health facility concerns about p confidentiality. This indicator is NOT intended to imply that all OVC beneficiaries require an H with known positive or negative status do not need to be tested. OVC with unk status should be assessed for risk, and if determined to be at risk, should be reotherwise supported, to access HTS. For younger children who are determined risk ("test not required based on risk assessment") reassessment of risk will or in cases where their risk situation changes (i.e., in cases of child sexual abuse children whom the IP thinks may be sexually active should be assessed every period. An HIV risk assessment should always occur prior to HIV testing to det test is required. Status disclosure to the implementing partner is NOT a prerequisite for enrollm continuation in an OVC program. OVC programs serve persons of positive, ne unknown HIV status appropriate to their needs and vulnerability to HIV. This in ensures that IPs are regularly providing outreach to caregivers to identify child 		ator of HIV tests performed or receipt of testing and confirmed test results are frequently to health facility concerns about patient. If OVC beneficiaries require an HIV test. OVC need to be tested. OVC with unknown HIV testined to be at risk, should be referred or neger children who are determined not to be at tent") reassessment of risk will only be needed to the concern of	

- This indicator captures if implementing partners are tracking the self-reported HIV status of the OVC that they serve and enrollment in ART for those who are positive. Testing results for OVC who are referred for testing should be reported under HTS_TST based on the service delivery point where they are tested.
- This indicator also captures if implementing partners are tracking if the OVC that they serve
 who report to be HIV positive are successfully linked to and have continuity of treatment and
 care. ART treatment status should be recorded both at the time of enrollment as well as at
 regular intervals at least once during the reporting period.
- Since this is not a testing indicator, HIV positivity yield should NOT be calculated based on this indicator. Yield calculations should only be made by testing partners.
- A helpful way to assess OVC_HIVSTAT performance is to create a "known status proxy" category of known status/risk (by combining those reported positive, negative, and those who have been risk assessed and found to not require a test) and compare this with the OVC_SERV <18 "OVC Comprehensive" disaggregate. This analysis encourages programs to actively follow-up on all instances of "HIV status unknown" by targeting instances of missing data, nondisclosure, and issues with reporting timing.
- This indicator is a subset of the OVC_SERV Comprehensive program. Only OVC who were reported under the OVC_SERV <18 "OVC Comprehensive" disaggregate should be reported in the numerator for this indicator.
- In previous MER iterations, DREAMS beneficiaries who were reported under OVC_SERV were reported under OVC_HIVSTAT where feasible. With the denominator change to include only OVC Comprehensive program beneficiaries, do not count non-comprehensive (i.e. DREAMS or OVC Preventive) beneficiaries in the OVC_HIVSTAT numerator.

How to collect:

Data sources for this indicator include HIV test results that are self-reported by OVC (or their caregivers), results of HIV Risk Assessments conducted by implementing partners, registers, referral forms, client records, or other confidential case management and program monitoring tools that track those in treatment and care.

Implementation of the HIV risk assessment should be integrated into case management and on-going case monitoring, and should not be conducted separately, if possible. This will vary by partner and project. The partners should work out a timeline based on their experience of how long referral completion and status disclosure usually takes and factor that into their case management processes.

Implementing partners will record the OVC beneficiary's self-reported HIV status semiannually.

Reporting Scenarios:

Q1: Daniel reports to the community health worker (CHW) that he is negative, but his last test was two years ago. Is Daniel still reported as "Negative", or as "No Status", and needs to be risk assessed?

A1: Based on their knowledge of the child from case management records, if the CHW believes that the child has no risk of HIV infection (i.e., no one in the household is HIV+, they are not exposed to violence, child is not sexually active yet) then getting another test done is not necessary and would report them as negative. This applies mainly to younger children under age 12 (depends on average age of sexual debut in the country). For adolescents, we recommend getting risk assessed if the test was not conducted in the reporting period.

In that same scenario, what if the CHW decides to administer the HIV Risk Assessment to Daniel and finds that an HIV test is not indicated, how should that be reported? This should be reported as "Test Not Required Based on Risk Assessment" because once the CHW decides to conduct a risk assessment, this means that the child's status is in question and that should be captured as No Status.

Q2: Elizabeth reports to the CHW that she is negative and had an HIV test within the past 6 months, but the CHW knows that she was recently exposed to something that could put her at high risk (e.g., GBV, sexually active), what should the CHW do?

A2: Because the CHW thinks that Elizabeth may be at risk of HIV infection, the CHW would conduct the risk assessment and she is no longer reported as "Reported HIV Negative". If found at risk (e.g., GBV exposure) then she should be referred for testing. If determined to be Test Not Required Based on Risk Assessment Elizabeth would be captured as "Test Not Required Based on Risk Assessment".

If she completes the testing within the reporting period and the caregiver is willing to disclose the result of the test, her response would be captured accordingly.

If she is risk assessed and referred for testing, but her caregiver is not able/willing to complete the test or disclose the status within the reporting period it is captured as "No HIV Status". Hopefully by the following reporting period, the caregiver will have completed the referral and disclosed the child's status so it can be captured as positive or negative. It is understandable that the whole process from risk assessment to referral completion and disclosure may not be completed within 6 months and there be movement from "No HIV Status" to "Reported HIV positive" or "Reported HIV Negative" in future reporting periods.

Q3: What do we do when a caregiver refuses to disclose their status and the status of their child or refuses to complete an HIV test – even when the HIV risk screening tool indicates that their child is at high risk of HIV infection?

A3: A caregiver should never be forced to disclose their or their child's status, the results of an HIV test, or to complete an HIV test. HIV status and completion of an HIV test are not required for enrollment in an OVC program. If a child is believed to be at high risk of HIV and the caregiver is reluctant to disclose results or complete a test, OVC programs should attempt to facilitate a meeting with the caregiver, and persons specially trained on HIV disclosure. OVC programs may also consider enlisting the support of community members with whom the caregiver has greater trust. Until the client chooses to disclose test results, status under OVC HIVSTAT should be recorded as "No HIV Status."

Q4: How do we report on HIV exposed infants who are still too young to have had their final HIV status testing?

A4: Because HIV-exposed infants may be tested at multiple points prior to receiving a final HIV status, we recommend that they be counted as "no status" until such time that the clinic determines their final status as positive (infected) or negative (not infected). A note can be entered in DATIM in the narrative section indicating the number of children entered as "no status" that are HIV-exposed (i.e., infants during the reporting period who were of undetermined status). It is important for all HIV-exposed infants and their caregivers to be facilitated to make appointments deemed necessary by the clinic.

Q5: Jane is an 11-year-old AGYW enrolled in DREAMS, and one of the DREAMS services she receives is also an eligible OVC service. Therefore, she is captured under the OVC_SERV disaggregate "DREAMS." If the implementing partner knows that Jane is HIV negative, should Jane's HIV status be reported under OVC HIVSTAT?

A5: No. Under the new OVC_HIVSTAT definition, only beneficiaries enrolled in the OVC comprehensive program should have their HIV status reported. Beneficiaries reported under the "DREAMS" or "OVC Preventive" OVC_SERV disaggregates should NOT be captured under OVC_HIVSTAT since the beneficiaries counted here are not enrolled in the OVC Comprehensive program.

Q6: Nelson is a 14-year-old who has just successfully completed one of the approved primary prevention of HIV and sexual violence curricula. He has disclosed to the course facilitator that he is HIV+. Should his HIV status be reported under OVC HIVSTAT?

A6: No. Only those children and adolescents who are enrolled in the OVC Comprehensive program are to have their HIV status reported under OVC_HIVSTAT. The course facilitator should check to ensure that the child is linked to a health facility and referred to the OVC

	Comprehensive program for an as	ssessment to determine whether or not the child and his	
	family are in need of additional su		
How to review for data quality:	The OVC_HIVSTAT total numerator should equal the OVC_SERV <18 "OVC Comprehensive" disaggregate, including active and graduated. Review any site with the following reporting issues: 1) numerator greater than 100% of OVC_SERV <18 "OVC Comprehensive" disaggregate, and 2) very low coverage of OVC_HIVSTAT (defined as OVC_HIVSTAT numerator divided by OVC_SERV <18 "OVC Comprehensive" disaggregate) which provides data on reporting of status. Missing data should be documented under "HIV status unknown" or "Reported HIV positive-Not currently receiving ART or ART status unknown." Potential reasons for missing data may include: 1) IP was not able to collect information from all caregivers of OVC_SERV<18 Comprehensive beneficiaries within the reporting period, 2) IP was not able to locate all the caregivers of OVC_SERV<18 Comprehensive beneficiaries (e.g., relocated, migrant work).		
	Reported HIV positive + Reported HIV negative + HIV status unknown + HIV test not required based on risk assessment Number of orphans and vulnerable children <18 reported under the OVC_SERV "OVC		
How to calculate	Comprehensive" disag		
annual total:	This is a snapshot indicator. Resu	Its are cumulative at each reporting period.	
Disaggregations:	N	umerator Disaggregations:	
	Disaggregate Groups	Disaggregates	
	Status Type [Required]	 Reported HIV positive to implementing partner Currently receiving ART Not currently receiving ART or ART status unknown Reported HIV negative to implementing partner Test not required based on risk assessment No HIV status reported to the implementing partner (HIV status unknown) 	
	De	nominator Disaggregations:	
	Disaggregate Groups	Disaggregates	
	See OVC SERV "OVC SERV "OVC Comprehensive" disaggregate.		
Disaggregate descriptions & definitions:	Status Type Disaggregate Definitions: • "Reported HIV positive to IP" includes all beneficiaries <age "currently="" "not="" "reported="" "yes"="" (regardless="" 18="" <age="" all="" also="" an="" and="" appointment?<="" are="" art="" art"="" as="" at="" based="" be="" beneficiaries="" captures="" care:="" category="" comprehensive="" conducted="" confirm="" counted="" current="" currently="" date="" do="" during="" either="" enough="" enrolled="" ensure="" entered="" followed="" following="" have="" hiv="" in="" includes="" initial="" ip="" is="" just="" last="" linkage="" month="" more="" next="" not="" noted.="" occurred).="" of="" on="" or="" order="" ovc="" period="" periods.="" pills="" positive="" positive—="" preceding="" previous="" prior="" program="" project="" questions="" receiving="" report="" reported="" reporting="" response="" should="" status="" take="" test="" th="" than="" that="" the="" their="" they="" this="" to="" treatment="" unknown"="" unknown."="" until="" visit="" where="" whether="" who="" you="" your=""></age>		

- "Reported HIV negative to IP" includes beneficiaries <age 18 enrolled in the OVC Comprehensive program who report that they are HIV negative to the IP based on an HIV test conducted during the reporting period (regardless of where the test occurred). For a child who reports multiple tests within the current period, use the most recent test. For beneficiaries entered as "Reported HIV negative to IP" in a previous reporting period—if the IP believes the child's risk has not changed in the last six months, they should continue to report the child as negative during the current reporting period. However, if the IP believes that the child has recently been exposed to risk of HIV infection (e.g., sexual violence) or if an adolescent has become sexually active, then the IP should conduct an HIV risk assessment. Potential outcomes reported after the HIV risk assessment include 1) the child is tested and reported as HIV positive and either currently receiving ART or not receiving ART or ART status unknown, or 2) the child is tested and reported as HIV negative, 3) the child is reported as "No HIV Status reported to the IP", or 4) the child is reported as "Test not required based on risk assessment."
- "Test not required based on risk assessment" includes beneficiaries < age 18 enrolled in the OVC Comprehensive program who based on a risk assessment made by the implementing partner do not require a test during the reporting period (formerly known as test not indicated).
- "No HIV status reported to the IP" (HIV status unknown) includes all beneficiaries <age 18 enrolled in the OVC Comprehensive program who do not fit in the above categories and who report to the IP that they do not know their HIV status or for whom HIV status is missing. Potential scenarios for reporting a child in this category include:
 - o Not yet assessed: Child enrolled in program, but not yet assessed for HIV risk.
 - Refuse HIV assessment: Caregiver has been approached, but did not agree to let the IP conduct a risk assessment on the child in the reporting period.
 - At risk for HIV: Child has been assessed and is at risk for HIV, but caregiver has not yet taken child to be tested (including if they have refused testing referral or if they have accepted the referral but not yet completed the test).
 - HIV referral completed: OVC has completed HIV test, but result is not available OR caregiver doesn't report results to IP in the reporting period.
 - Refuse report: Caregiver has been approached by IP but have not yet agreed to disclose whether the child has been tested and his/her current HIV status in the reporting period
 - Missing: No available data, including because an IP did not attempt to find out about a child's status.

IPs should aim to move a newly enrolled OVC with HIV Status Unknown through the assessment cascade within the reporting period. A newly enrolled child would initially be considered "HIV Status Unknown" until he/she is risk assessed. If the OVC is found to not be at risk at present, he/she will be noted as "Test not required based on risk assessment." If the OVC is found to be at risk, he/she will be referred for HIV testing and then the program will work with the guardian to disclose the results until he/she can be reported as "Reported HIV Negative", "Reported HIV Positive – currently on ART" or "Reported HIV Positive – not currently on ART or ART status unknown".

For children reported as "HIV Status Unknown" in the previous reporting period, the IP should ensure that child is risk assessed, referred for testing if needed, and supported to disclose new test results. Children reported as "Test not required based on risk assessment" with no changes in their risk situation for the past six months, don't need to be reassessed. If the IP believes the child's risk situation has changed in the last six months, then the child should be reassessed by the implementing partner to determine whether testing is indicated and the results entered as outline above, and the child should receive appropriate follow-up.

PEPFAR-support definition:

Modifications to standard definition of DSD and TA-SDI related to eligible goods and services:

Provision of key staff or eligible goods/services for OVC beneficiaries receiving care and support services in the community include: For beneficiaries of OVC services, this can include funding of salaries (partial or full) for staff of the organization delivering the individual, small group or community level activity (e.g., psychosocial support, child protection services,

education, etc.). Partial salary support may include stipends or incentives for volunteers/parasocial workers or paying for transportation of those staff to the point of service delivery. For goods or services to be eligible, goods or services (e.g., bursaries, cash transfers, uniforms) can either be paid for out of the implementing partner's budget or be provided as a result of the IP's efforts to leverage and mobilize non-project resources. For example, an IP may help beneficiaries fill out and file forms necessary for the receipt of government provided cash transfers, social grants, or bursaries for which they are eligible. Given the focus on long-term local ownership, IP's are encouraged to mobilize goods and services whenever possible.

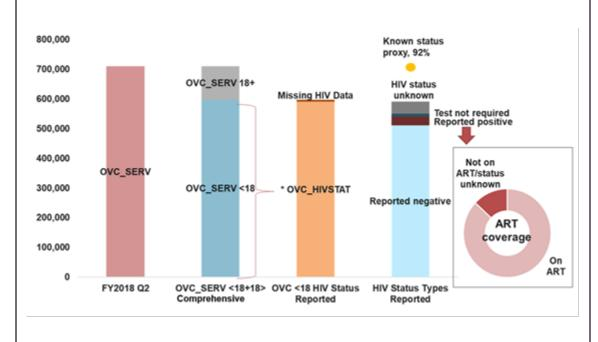
For care and support services, ongoing support for OVC service delivery for improvement includes: the development of activity-related curricula, education materials, etc., supportive supervision of volunteers, support for setting quality standards and/or ethical guidelines, and monitoring visits to assess the quality of the activity, including a home visit, a visit to a school to verify a child's attendance and progress in school or observation of a child's participation in kids clubs.

Guiding narrative questions:

- 1. If the sum of reported HIV negative + reported HIV positive + Test not required based on risk assessment is less than 90% of OVC_SERV <18 "OVC Comprehensive" disaggregate, please explain why such a high proportion are being reported in the category of "HIV Status Unknown" (i.e., the performance metric described in the "how to use" section). Are there certain partners that are struggling with reporting or understanding the disaggregates? How is the Mission responding?
- 2. Please explain the breakdown of those reported under "HIV Status Unknown." What percentage of caregivers refused to disclose a child's HIV status? What percentage represents those who have been referred for testing but do not yet have results? What percentage represents missing data where an implementing partner failed to document the child's HIV status? What are other reasons?
- 3. For children reported as "Reported HIV Positive not currently on ART or ART Status Unknown", what efforts are being undertaken in response? Are there certain partners with low ART coverage, why? Is this an issue related to community case management? Or are partners having a hard time collecting timely confirmation of treatment status (i.e., missing)?

Data Visualization & Use Examples:

OVC HIVSTAT Cascade:



Description:	Percentage of infants born to HIV-positive women who received a first virologic HIV test (sample collected) by 12 months of age		
Numerator:	Number of infants who had a first virologic HIV test (sample collected) by 12 months of age during the reporting period	The numerator is a measure of sample collection for virologic testing. Throughout the reference guide the term "received a first virologic test" specifically means "had a first sample collected for virologic testing." Age refers to age at specimen collection	
Denominator:	PMTCT_STAT_POS + HTS_TST_POS from the Post ANC1: Pregnancy/L&D/BF modality. (see PMTCT_STAT & HTS_TST reference sheets)	Calculated indicator, sum of: PMTCT_STAT POS: 1) Newly Tested Positive, 2) Known Positive at entry (see PMTCT_STAT reference sheet for more details) and HTS_TST_POS: Post ANC1: Pregnancy/L&D/BF modality (see HTS_TST reference sheet for more details)	
Indicator changes (MER 2.0 v2.4 to v2.5):	None		
Reporting level:	Facility		
Reporting frequency:	Quarterly		
How to use:	This percentage is a proxy measure, relying on PMTCT_STAT_POS + HTS_TST_POS (Post ANC1: Pregnancy/L&D/BF) as a proxy denominator for total number of HEI. Reviewing infants with a first virologic test (N) against this proxy denominator should be done with caution; see assumptions and limitations in the data quality section below.		
How to collect:	This indicator measures the extent to which HIV-exposed infants receive a first virologic HIV test to determine their HIV status by 12 months of age. The indicator is disaggregated by the age of the infant at the time of sample collection, specifically between birth and 2 months and between 2 and 12 months of age. Only samples collected for the first virologic test for each HIV-exposed infant should be counted in this indicator, including dried blood spots (DBS) and samples collected for POC testing (e.g., Alere, Xpert). Even though there is ongoing exposure of infants to HIV (through breastfeeding), this indicator only measures access to a first test, and not access to all the recommended HIV tests throughout breastfeeding. HIV status of infants at the end of the breastfeeding period and the outcomes of the PMTCT program are measured in PMTCT_FO.		
	The positive results of HIV infant virologic testing are collected under the PMTCT_HEI_POS indicator. Please see the reference sheet for PMTCT_HEI_POS for more information. Implementing partners should report on all infants whose samples were collected for a first virologic test, even if no test result has been recorded in the patient record/register at the time of reporting.		
	This indicator should be collected from the clir or patient records) to ensure unduplicated pat should be used to count exposed infants and available, information could come from electrocontain all the required information, individual supporting information for this indicator can be information systems (i.e., DNA PCR or POC/n however, it will be important to ensure that repinfants receiving a confirmatory virologic HIV to	ient counting. HIV-exposed infant registers samples collected for virologic testing. (If onic systems). If the standard report does not patient files should be used. Additional e obtained from standard laboratory lear POC log books or electronic systems) oeat tests of the same sample or HIV-infected	

A virologic test is a test used for HIV diagnosis in infants up to 18 months of age. The most commonly used form of virologic testing or nucleic acid testing ("NAT") is HIV DNA PCR on dried blood spots (DBS) but this indicator also includes samples collected for POC testing. Three other types of testing should not be reported: 1) Serologic testing of children should not be reported in this indicator. (See HTS_TST for additional details). 2) Virologic tests conducted with the purpose of confirming the diagnosis of HIV, 3) Virologic tests used for clinical monitoring of children on ART, such as viral load quantification. Additionally, only the first sample collected should be counted for each infant, even if they have had more than one virologic test done. The numerator is divided into first sample collected between birth and 2 months of age and first sample collected between 2 and 12 months of age. The 0-2 month and 2-12-month age periods are based on age at collection of sample, not on date of result return to the facility or caregiver. It is likely that at the time of reporting there will be samples that have been collected but for which no result is documented in the register or patient record. Infant testing coverage (PMTCT_EID / PMTCT_STAT_POS + HTS_TST_POS from the How to review for data Post ANC1: Pregnancy/L&D/BF modality) is a proxy calculation, relying on quality: PMTCT STAT POS + HTS TST POS from the Post ANC1: Pregnancy/L&D/BF modality as a proxy denominator for the total number of HIV exposed infants (HEI). Reviewing infants with a first virologic test (N) against these denominator results) should be done carefully—see assumptions and limitations below. Review of outlier percentages for testing coverage by age band is recommended (e.g., review high and low outliers for 0-≤2-month testing coverage disaggregate). Assumption: the total number of HIV positive pregnant and breastfeeding women, and therefore HEI, does not significantly vary quarter by quarter. We would not expect all the women reported under PMTCT STAT POS to have given birth to the infants reported under PMTCT_EID. However, despite that time period mismatch, the assumption is that the total number of HIV positive women (estimated HEI) does not vary significantly quarter by quarter, so it is reasonable to compare infants tested to the STAT_POS & HTS_TST_POS PostANC1: Pregnancy/L&D/BF denominator from the same reporting time period. See the PMTCT HEI POS indicator reference sheet for a description of considerations and limitations in calculating proxy positivity for HEI (PMTCT_HEI_POS / PMTCT_EID). How to calculate Sum results across quarters. annual total: **Numerator Disaggregations:** Disaggregations: **Disaggregate Groups Disaggregates** Infant Test by Age at • Infants who had a first virologic test (sample collected) **Sample Collection** between birth and 2 months of age (0-≤2mo); [Required] • Infants who had a first virologic test (sample collected) between 2 and 12 months of age. **Denominator Disaggregations:** Disaggregate Groups Disaggregates N/A See PMTCT STAT and HTS TST. Infant Test by Age at Sample Collection: For the numerator to be calculated, Disaggregate implementing partners are required to report: descriptions & definitions: Infants who had a first virologic test (sample collected) between birth and 2 months of age (0-≤2mo): Age at the time the sample is collected should be reported. Infants who had a first virologic test (sample collected) between 2 and 12 months of age: Age at the time the sample is collected should be reported. Standard definition of DSD and TA-SDI used. **PEPFAR-support** definition: Provision of key staff or commodities for PMTCT includes: commodities such as test kits, ARVs including infant prophylaxis, lab commodities, or funding for salaries of health care workers.

	Ongoing support for PMTCT service delivery improvement includes: training of PMTCT service providers, clinical mentoring and supportive supervision of PTMCT service sites, infrastructure/renovation of facilities, support for PMTCT service data collection, reporting, data quality, QI/QA of PMTCT services support, ARV consumption forecasting and supply management, support of lab clinical monitoring of patients, supporting patient follow-up/continuity of treatment, support of mother mentoring programs.
Guiding narrative questions:	 Provide context for low EID testing coverage by geographic area or partner/implementing mechanism, including any planned activities/remedial actions. For example, PMTCT_EID is lower than previous quarters due to a stock out of DBS reagent. Provide additional monitoring data related to: turn-around time of virologic test results back to the facility and results returned to caregiver.

N/I	TC.	_	
IVI			ГU

Description:	Percentage of final outcomes among HIV exposed infants registered in a birth cohort		
Numerator:	Number of HIV-exposed infants with a documented outcome by 18 months of age disaggregated by outcome type. (Note: Collection of 18 month visit outcomes is recommended at 24 months of age, see additional explanation to the right.)	Calculated indicator in DATIM, sum of: HIV-infected, HIV-uninfected, HIV-final status unknown, died without status known. It is recommended to wait to collect the 18 month visit outcomes until the patient is 24 months old for the following reasons: 1) this allows for children who present several months late to their 18 month visit to be included in the numerator and 2) cohort reporting is easiest when monthly reporting by facilities is used and where the birth month and the reporting month are the same calendar month (i.e., for infants born in January 2012, their 24 month reporting month would be January 2014, rather than using the 18 month reporting month of July 2013).	
Denominator:	Number of HIV-exposed infants who were born 24 months prior to the reporting period and registered in the birth cohort.	Only those HIV-exposed infants registered in the birth cohort at any time between 0 and 18 months of age (including transfers-ins) who were born 24 months prior to the reporting period are included in the denominator.	
Indicator changes (MER 2.0 v2.4 to v2.5):	None		
Reporting level:	Facility		
Reporting frequency:	Annually		
How to use:	In settings where national guidelines support breastfeeding of HIV-exposed infants, antibody testing of all HIV-exposed children at 18 months of age and/or 6 weeks after cessation of breastfeeding is recommended to determine final HIV status ('final outcome'/FO) of HIV-exposed children. To accomplish this goal, it is recommended to identify infants at birth or at the first infant follow-up visit and track them through the end of the breastfeeding period. This indicator measures progress toward ensuring that all infants born to HIV-positive women have an outcome documented. In settings where a mother-infant register is utilized and/or it is common practice for HIV-infected women to breastfeed less than or more than 18 months please describe in the narrative the final outcome time point.		
How to collect:	To report on this indicator PEPFAR supported sites would ideally use registers or facility held cards for HIV exposed infants that collect longitudinal information on follow-up and are organized by birth month of infants. This methodology is referred to as birth cohort reporting. Two examples of birth cohort reporting: In Kenya, this indicator was first piloted by PEPFAR and the Ministry of Health in Western Kenya and is currently integrated into the national HIV summary reporting tool. Data from the facility HIV exposed infant longitudinal follow-up register, which organizes infants by birth-month cohorts, are aggregated into a report summarizing outcomes for infants reaching 24 months of age during each month. In Malawi, clinic staff complete monthly follow up reporting forms as part of the national quarterly supervision visits using data collected directly from HIV-exposed infant cards which are kept in a binder that is organized by birth month (no HIV exposed register is used).		

As an example, for those infants born in FY 2018, the outcomes would be reported in FY 2020. FY 2020 (Report results for the entire 12-month reporting period for these indicators at the Q4 reporting cycle) NOV DEC JAN FEB MAR MAY JUN JUL AUG Reporting APR Month (FY18) \downarrow \downarrow \downarrow ₩ \downarrow \downarrow \downarrow \downarrow ₩ ₩ OCT DEC AUG Birth NOV JAN FEB MAR APR MAY JUN JUL SEP Month (FY20) Both approaches allow a paper-based health facility records to quickly identify the number of HIV-exposed infants registered in the birth cohort at any time between 0 and 18 months of age (denominator). By design this indicator should equal 100% if all outcomes are known regardless of How to review for data outcome type. This allows for facilities to check that all HIV-exposed infants have an quality: outcome assigned to them during the reporting process. Data utilization requires reviewing the disaggregated data to understand the specific outcomes of interest. In settings where HIV-exposed infant registers do not allow for documentation of all disaggregated outcomes, country teams should report only on available disaggregates even if the aggregate indicator is less than 100%, however this should be specified in the narrative. The denominator should include those "Transferred In" and those "Transferred Out" as long as for "Transferred In" there is documentation that HIV-exposed infants were registered at their original site in the birth cohort at any time between 0 and 18 months of age and were born 24 months prior to the reporting period. "Transferred Out" should be reported under HIV status unknown. The inclusion of Transfers-In/Out provides a quality check to ensure that all exposed infants have an outcome assigned to them during the reporting process such that the sum of the numerator disaggregation equals the denominator. However, this may lead to outcomes for >100% of HIV positive pregnant women (PMTCT STAT POS) identified at a site so this comparison should not be used as a logic check. How to calculate N/A. Data is reported only once annually at Q4. annual total: **Numerator Disaggregations:** Disaggregations: **Disaggregates Disaggregate Groups Outcome Type** HIV-infected [Required] HIV-uninfected HIV-final status unknown • Died without status known **Denominator Disaggregations: Disaggregate Groups** Disaggregates N/A N/A **Outcome Type:** Disaggregate descriptions & For the numerator to be calculated, implementing partners are required to report: definitions: HIV-infected: Number of HIV-exposed infants identified as HIV-infected at any point during follow-up. HIV-infected includes infants and children with diagnostic virologic or serologic confirmation of HIV-infection (DNA PCR before 18 months; rapid test at 18 months) and those with a presumptive HIV diagnosis where DNA PCR is not available. Site should also maintain data on HIV infected infants and whether they are linked or

ART programs.

not linked to ART services, or whether they have no information on patient linkage to

	 HIV-uninfected: Number of HIV-exposed infants with a negative 18-month antibody test documented. Based on national guidelines, countries should determine if "HIV-uninfected" includes infants with a documented negative antibody test that was done at least 6 weeks after cessation of breastfeeding but before 18 months of age. HIV final status unknown: Sum of the following disaggregates (not reported in DATIM but should be documented at site level) In care but no test done: Number of HIV-exposed infants who attended 18-month visit but no antibody test result is documented (unknown FO) Interruption in treatment: Number of HIV-exposed infants who did not attend the 18-month visit (unknown FO) Transferred out (unknown FO): Number of HIV-exposed infants who transferred out between 0 and 18 months without confirmation of HIV-infection (unknown FO) Died without status known: Number of HIV-exposed infants who are documented to have died without confirmation of HIV-infection between 0 and 18 months. Note: HIV-exposed infants who are HIV infected and later confirmed to have died or transferred out during follow-up are still counted under HIV infected and not died or transferred out. Every infant in a given cohort should be assigned one outcome only. 	
PEPFAR-support	Standard definition of DSD and TA-SDI used.	
definition:		
	Provision of key staff or commodities for PMTCT include: commodities such as test kits,	
	ARVs, lab commodities, or funding for salaries of health care workers.	
	Ongoing support for PMTCT service delivery improvement includes: training of PMTCT	
	service providers, clinical mentoring and supportive supervision of PTMCT service sites,	
	infrastructure/renovation of facilities, support for PMTCT service data collection, reporting,	
	data quality, QI/QA of PMTCT services support, ARV consumption forecasting and supply	
	management, support of lab clinical monitoring of patients, supporting patient follow-up/continuity of treatment, support of mother mentoring programs.	
Guiding narrative	Provide context for PMTCT_FO results (e.g., PMTCT_FO not equal to 100%, low or high	
questions:	rate of HIV-uninfected infants) and describe how this data being use for program	
	management?	
	2. Provide context on:The status of birth cohort monitoring in your operating unit, geographic area or	
	partner/implementing mechanism, including any planned activities.	
	The data source used for reporting, and any key information about data quality that	
	is important for interpretation of results (see MER reference sheet for examples).	
	The number and proportion of PEPFAR-supported PMTCT sites implementing separt manifesting and able to (1) report on PMTCT. FO and (2) langitudinally track	
	cohort monitoring and able to (1) report on PMTCT_FO and (2) longitudinally track mothers to assess continuity of treatment/viral suppression	
I .	modified to accord continuity of troutificity vital suppression	

PMTCT_HE	EI POS		
Description:	Number of HIV-infected infants identified in the reporting period, whose diagnostic sample was collected by 12 months of age.		
Numerator:	Number of HIV-infected infants identified in the reporting period, whose diagnostic sample was collected by 12 months of age.	This indicator excludes confirmatory testing. It includes 2 required sets of disaggregations: 1) disaggregation by age for positive infants based on the infant's age at specimen collection for virologic testing; 2) Confirmation of ART initiation, also disaggregated by age at specimen collection.	
Denominator:	N/A		
Indicator changes (MER 2.0 v2.4 to v2.5):	None		
Reporting level:	Facility		
Reporting frequency:	Quarterly		
How to use:	aged 0 - 12 months at the time of subsequent (collection of a second sample for repeat virol positive) is excluded. Positive Infants and Linkage to ART: PMTCT positive infants are identified in a reporting pedisaggregate can be compared to PMTCT_HI linkage to ART for HIV-infected infants (PMTC age disaggregate will also help describe linkal proportion of positive infants confirmed as init with potential successes or challenges in doc infected infants.	d ART initiation status. Identification is by ad blood spots (DBS) or point of care (POC) be defined as a child aged between 0 days staggregation is based on the infant age at the orted should not be based on how old the ele site but when the sample was collected. HIV-infected on any virologic test by 12 intified as HIV-infected on their first virologic rest virologic test, but at a later age be electronic confirmatory testing logic testing after the first virologic test is logic testing after the first virologic test by 12 intification confirmed. The lipos positivity sites under the lipos logic test by 12 intification of logic test by 12 intification logic test by 12 intification of logic test by 12 intification logic test by	

results that are unknown, especially for infants whose sample was collected near the end of a reporting period. It is also important to note that infants reported under HEI_POS will not be exactly the same as infants reported through PMTCT_EID in the quarterly time period for several reasons: 1) PMTCT_EID is limited to first virologic tests whereas HEI_POS reports infants identified on a first or subsequent test 2) PMTCT_EID is limited to infants with a first virologic test sample collected during the reporting period; whereas PMTCT_HEI_POS includes infants whose positive diagnosis was established during the reporting period, but their sample could have been collected in the prior period.

Birth cohort monitoring: HIV status of infants at the end of the breastfeeding period and the outcomes of the PMTCT program are measured in the PMTCT Final Outcome indicator, PMTCT FO.

This indicator reports HIV-infected infants identified by virologic HIV testing on any sample collected by 12 months of age: DNA PCR testing of dried blood spots (DBS) or point of care (POC) (e.g., Alere, Xpert) virologic testing.

Limitations and Considerations:

- This indicator does not collect infants with a negative virologic test result or the number
 of infants whose test result is unknown. As such, "percent unknown" cannot be
 calculated through the MER indicator, though it is still an important metric for program
 monitoring. Notifying caregivers of infant test results remains important.
- The infants reported as tested under the revised PMTCT_EID indicator are not necessarily the same infants whose positive results would be reported under the new HEI_POS indicator. Dividing HEI_POS by PMTCT_EID will not provide a precise measure of positivity; however, a proxy positivity could be calculated over a longer time period. See "How to Review for Data Quality" for more information.

How to collect:

This indicator should be collected from the clinical source (i.e., HIV-exposed infant registers or patient records) to ensure unduplicated patient counting and patient care. HIV-exposed infant registers should be used to count HIV-infected infants whose results were returned in the reporting period and the age at the time of sample collection. (If available, information could come from electronic systems). If the standard report does not contain all the required information, individual patient files should be used. Additional supporting information for this indicator can be obtained from standard laboratory information systems (i.e., DNA PCR or POC/near POC log books or electronic systems) however, it will be important to ensure that repeat tests of the same sample or HIV-infected infants receiving a confirmatory virologic HIV test result are not counted twice. Please note that PMTCT_HEI_POS should include all HIV-positive infants identified at the facility in the quarter, regardless of entry point (i.e., not just those identified through the PMTCT entry point). Therefore, a PMTCT clinic may need to compile testing data from other entry points at the facility (e.g., inpatient wards, malnutrition program) to report accurately and completely on this indicator.

Only HIV-infected infants identified as infected by a virologic HIV test on a sample collected when they were between ages 0 through 12 months should be included in this indicator. Infants who initially were identified negative from a first virologic test but who were later identified as HIV-infected after a later virologic test should be included, as long as the infant was still aged 12 months or less at the time of sample collection. Currently, the most commonly used form of virologic testing or nucleic acid testing ("NAT") is HIV DNA PCR on dried blood spots (DBS) but this indicator also includes HIV-infected infants identified through POC testing (e.g., Alere, Xpert). Serologic testing or "rapid" testing cannot diagnose HIV infection in infant and so infants with a positive serologic test result and either no virologic test result or a negative virologic test result should not be included; however, infants with a positive serologic test result should be included.

The numerator is divided into HIV-infected infants who had their diagnostic sample collected for virologic testing between birth and 2 months of age and those whose diagnostic sample was collected between 2 and 12 months of age. The 0- ≤2 month and 2-12-month time periods are based on age at sample collection for virologic HIV testing, not on date of result available to the facility or caregiver. HIV-infected infants should be

reported in the quarterly time period in which they are identified, even if the sample was collected/sent in the previous quarter; their age should be reported by age at the time of collection of the sample that produced the positive result, and not the age when the result was available to the site.

Example scenario to clarify time period and age: an infant has a DBS collected in quarter 3, aged 11 months. Due to long turnaround times, the positive result returns to the site in quarter 4 and staff now identify him/her as HIV-infected at 13 months old. This infant should be counted in quarter 4 as HIV-infected, and his/her age should be reported as 11 months (2-12mo age band).

ART initiation: An additional disaggregate of the numerator is that the HIV positive infant is confirmed as having initiated ART. An HIV-infected infant reported as "ART initiation confirmed" should have documentation of an ART regimen in their record. An HIV-infected infant whose record includes documentation of "referred to ART" or an ART clinic number without evidence of receipt of an ART regimen should not be reported as "ART initiation confirmed." ART does **not** include infant ARV prophylaxis regimens for PMTCT.

How to review for data quality:

Linkage and ART Initiation:

- Compare the PMTCT_HEI_POS ART initiation confirmed (disaggregate) to the PMTCT_ HEI_POS numerator to calculate linkage to ART. Significantly <100% or >100% linkage of HIV-infected infants to ART may reflect referrals to different sites, program weakness, or poor data quality and requires review to confirm.
- TX_NEW comparison: HEI_POS_ART disaggregate is expected to be close in value to TX_NEW age <1; however, some discrepancies could be expected and significant discrepancies should be reviewed to confirm. These values may differ in part because the age disaggregate definitions for these indicators differs. TX_NEW age is based on age at ART initiation, while PMTCT_HEI_POS is based on age at virologic sample collection. Scenario: An infant's virologic sample was collected when the infant was 11 months old near the end of Q1. The infant's positive result was available to the site in Q2 and she started ART in Q2 at 13 months of age. Under PMTCT_HEI_POS in Q2, she would be reported as "Positive, ART initiation confirmed, age 2-12mo;" however, under TX_NEW in Q2 she would be reported in the 1-9-year age group.</p>

Proxy positivity: it is useful to review proxy positivity (PMTCT_HEI_POS / PMTCT_EID) across sites or locations to identify potential outliers for further review. Summing multiple quarters of data is recommended, as quarter-specific comparisons may provide a less accurate proxy. See "How to use" section for more considerations.

How to calculate annual total:

Sum results across quarters.

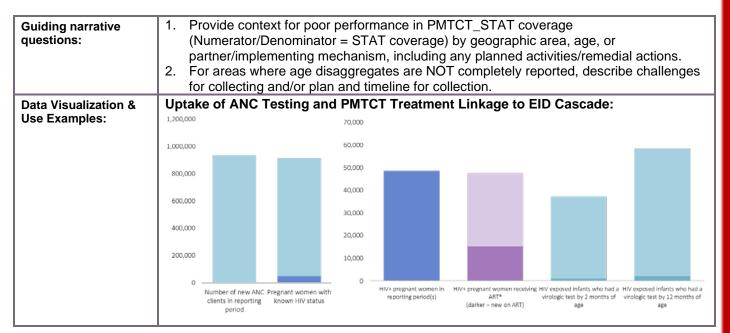
	ations:

Numerator Disaggregations: Disaggregate Groups Disaggregates Infant age at virologic Positive, 0 to ≤2 months sample collection, for Positive, 2 to 12 months positive infants [Required] Positive, confirmed initiated Positive, confirmed initiated ART, 0-2 months of age ART by age at virologic Positive, confirmed initiated ART, 2-12 months sample collection [Required] **Denominator Disaggregations:** Disaggregate Groups Disaggregates N/A N/A

Description of infant age at virologic sample collection for positive infants: For the Disaggregate descriptions & numerator to be calculated, implementing partners are required to report: definitions: HIV-infected infants identified in a quarter, disaggregated by the age at time of sample collection: 0-2 months of age, or between 2-12 months of age. These values will auto-sum to the numerator. Description of positive, confirmed initiated ART by age at virologic sample collection: Implementing partners are required to note HIV positive infants, disaggregated by age 0-≤2months and between 2-12 months, who are confirmed as initiating ART by: a. Positive, confirmed ART initiation, infant was between 0-2 months of age at age time of virologic sample collection b. Positive, confirmed ART initiation, infant was between 2-12 months of age at time of virologic sample collection Standard definition of DSD and TA-SDI used. PEPFAR-support definition: Provision of key staff or commodities for PMTCT include: commodities such as test kits (e.g., including but not limited to DBS bundles or collection kit, POC/near POC sample collection kits and testing devices), ARVs including infant prophylaxis, lab commodities; or funding for salaries of health care workers. Ongoing support for PMTCT service delivery improvement includes: training of PMTCT service providers, clinical mentoring and supportive supervision of PTMCT service sites, infrastructure/renovation of facilities, support for PMTCT service data collection, reporting. data quality, QI/QA of PMTCT services support, ARV consumption forecasting and supply management, support of lab clinical monitoring of patients, supporting patient follow-up/ continuity of treatment, support of mother mentoring programs. 1. Describe the data source used for reporting on this indicator, and any key information **Guiding narrative** questions: about data quality that is important for interpretation of quantitative results. 2. Linkage: (PMTCT_HEI_POS confirmed initiated ART (disaggregation) / PMTCT HEI POS total numerator). Please describe rates of linkage of positive infants (including young infants, ages 0-2 based on age of virologic sample collection) by subnational area. Please provide context for areas with low linkage rates, and describe activities aimed at improving infant ART initiation.

PWICI_SI	TAT (including PMTCT_STAT_		
Description:	Percentage of pregnant women with known HIV status at antenatal care (includes those who already knew their HIV status prior to ANC)		
Numerator:	Number of pregnant women with known HIV status at first antenatal care visit (ANC1) (includes those who already knew their HIV status prior to ANC1)	The numerator is the sum of the following two data elements: 1. The number of women with a previously known HIV status (both known HIV positive and known negative) attending their first ANC visit (ANC1) for a new pregnancy over the last reporting period. 2. The number of women attending ANC1 who were tested for HIV and received results	
Denominator:	Number of new ANC clients in reporting period	N/A	
Indicator changes (MER 2.0 v2.4 to v2.5):	None		
Reporting level:	Facility		
Reporting frequency:	Quarterly		
How to use:	Track progress toward ensuring that all pregnant women who attend PEPFAR-supported antenatal care (ANC) know their HIV status and those newly testing positive are initiated on ART.		
How to collect:	, ,		
How to review for data quality:	ANC1: Pregnancy/L&D/BF modality. The % should never be above 100% at a site, and therefore review of the method of data collection and correction of any errors at sites with greater than 100% coverage is important to ensuring data quality for this indicator. Retesting of HIV-negative women during pregnancy, at L&D, and through the postpartum period is an important program strategy and is collected under the HTS_TST Post ANC1: Pregnancy/L&D/BF modality. Please see the HTS_TST reference sheet for more information on collecting this information.		

How to calculate annual total:	Assuming site level records avoid double counting (as described above) across the annual reporting cycle, sum numerator and denominator across all reporting periods for the annual result.		
Disaggregations:	100aili	Numerator Disaggregations:	
	Disaggregate Groups	Disaggregates	
	Status and Age [Required] <u>Underlined portions auto-</u>	 Known Positives: <10, 10-14, 15-19, 20-24, 25-29, 30-34, 35-39, 40-44, 45-49, 50+, Unknown Age Newly Tested Positives: <10, 10-14, 15-19, 20-24, 25-29, 30-34, 35-39, 40-44, 45-49, 50+, Unknown Age 	
	populate into the PMTCT (ANC1-ONLY) HTS_TST modality.	 New Negatives: <10, 10-14, 15-19, 20-24, 25-29, 30-34, 35-39, 40-44, 45-49, 50+, Unknown Age Recent Negatives at Entry: <10, 10-14, 15-19, 20-24, 25-20, 20-24, 25-20, 20-24, 25-24	
		29, 30-34, 35-39, 40-44, 45-49, 50+, Unknown Age Denominator Disaggregations:	
	Disaggregate Groups	Disaggregates	
	Age [Required]	<10, 10-14, 15-19, 20-24, 25-29, 30-34, 35-39, 40-44, 45-49, 50+, Unknown Age	
descriptions & definitions:	Status and Age: • Known Positive at entry: Number of pregnant women attending ANC for a new pregnancy who were tested and confirmed HIV-positive at any point prior to the current pregnancy should be reported as known positive at entry. Pregnant women with known HIV status attending ANC for a new pregnancy may not need retesting if they are already on ART, or they may be required to be retested prior to initiating ART based on national guidelines. Known positives who are re-tested and confirmed to be HIV positive prior to initiating ART should still be documented as known positive at entry. • Newly Tested Positive: The number of women attending ANC1 who were tested for HIV and received a positive result. Women who tested negative prior to this pregnancy and are tested again at ANC1 for this new pregnancy should be counted in this indicator. • New Negatives: The number of women attending ANC1 who were tested for HIV and received a negative result. Women who tested negative prior to this pregnancy and are tested again at ANC1 should be counted in this indicator. • Recent Negative at entry: Number of pregnant women attending ANC for a new pregnancy who recently tested HIV negative and are not eligible – according to country clinical guidelines - for another HIV test at ANC1. For example, women who tested negative within three months of attending ANC1 may not be recommended for testing per country clinical guidelines. This is expected to be a less utilized disaggregate.		
PEPFAR-support definition:			



Description:	Percentage of new and relaps	e TB cases with	documented HIV status
Numerator:	Number of new and relapsed documented HIV status, during period	TB cases with	The numerator can be generated by counting the number of new and relapsed TB cases with documented HIV test results during the reporting period.
Denominator:	Total number of new and relap		The denominator can be generated by counting the number of new and relapse TB cases during the reporting period.
Indicator changes (MER 2.0 v2.4 to v2.5):	None		
Reporting level:	Facility		
Reporting frequency:	Quarterly		
How to use:	This indicator measures the person their HIV status.	erformance of th	e TB program in ensuring that TB cases
How to review for data quality:	The numerator and denominator can be obtained from basic management unit TB registers as well as additional data collection sources (i.e., HIV testing registers) that may contain relevant information (i.e., HIV test results, enrollment in HIV care programs). Programs should modify the register as needed to easily capture this information (<1 F, <1 M, 1-4 F, 1-4 M, 5-9 F, 5-9 M, 10-14 F, 10-14 M, 15-19 F, 15-19 M, 20-24 F, 20-24 M, 25-29 F, 25-29 M, 30-34 F, 30-34 M, 35-39 F, 35-39 M, 40-44 F, 40-44 M, 45-49 F, 45-49 M, 50+ F, 50+ M, Unknown age F, Unknown age M) and (Known HIV-positive at service entry). The data source is the TB register. There is a risk of double counting as TB patients could be tested multiple times during their TB treatment, therefore partners should ensure a data collection and reporting system is in place to minimize double counting. There is also a risk of undercounting if those patients who already knew their HIV status prior to attending TB clinic are not documented, therefore the TB register at a minimum should document "Known HIV-positive at service entry; Newly tested HIV-positive; Tested HIV negative." Only one disaggregation type is used for age and gender (fine age and gender disaggregations) • Denominator ≥ Numerator. • Numerator ≥ subtotal of each of the disaggregations.		
How to calculate	Denominator ≥ subtotal of each of the disaggregations		
annual total:	Sum results across quarters for	or both the nume	erator and denominator.
Disaggregations:	Numerator Disaggregations:		
	Disaggregate Groups		Disaggregates
	Status by Age/Sex [Required] <u>Underlined portions autopopulate into the TB</u> <u>HTS_TST modality.</u>	15-19 F/M, 40-44 F/M, • Newly Teste F/M, 15-19 F/M, 40-44 49 M, 50+ F • New Negati 19 F/M, 20-	itives: <1 F/M, 1-4 F/M, 5-9 F/M, 10-14 F/M, 20-24 F/M, 25-29 F/M, 30-34 F/M, 35-39 F/M, 45-49 F/M, 50+ F/M, Unknown Age F/M ed Positives: <1 F/M, 1-4 F/M, 5-9 F/M, 10-14 F/M, 20-24 F/M, 25-29 F/M, 30-34 F/M, 35-39 F/M, 45-49 F/M, 50+ F/M, Unknown Age F/M F, 50+ M, Unknown Age F/M ves: <1 F/M, 1-4 F/M, 5-9 F/M, 10-14 F/M, 15-24 F/M, 25-29 F/M, 30-34 F/M, 35-39 F/M, 45-49 F/M, 50+ F/M, Unknown Age F/M

				Denominator Disa	ggregations:	
	Dis	aggreg	ate Groups		Disaggregates	
	Age/S [Requ			F/M, 25-29 F/	F/M, 5-9 F/M, 10-14 F/ /M, 30-34 F/M, 35-39 I F/M, Unknown Age F/I	F/M, 40-44 F/M, 45-
Disaggregate descriptions & definitions:	N/A					
PEPFAR-support definition:				d TA-SDI used.		
	funding Health record routine Ongoir service infrasti data qu	g of test Care W s are ince M&E re ng supper provide ructure/ruality, Q	kits, ARVs, AR /orkers for TB/bcluded in this calequirements are ort for TB cases ers, clinical merenovation of facili/QA of TB/HIV	Ts, and lab common liv-related services attegory however state and included. Sereceiving HIV-relation and support includes, support of Terrivals services support, A	s receiving HIV-relate dities or funding of sal. Staff responsible for fulfil fresponsible for fulfil ted services includes: ve supervision of staff B/HIV service data consumption fore	training of TB/HIV at TB/HIV sites, llection, reporting, casting and supply
				rt of other TB/HIV p	f patients, supporting percents.	patient follow up/
Guiding narrative questions:	2. Ple 3. De PE fro	ease de escribe t EPFAR-s om non-l	scribe how the on the office the sources for the supported facilited FEPFAR suppo	denominator was do he data that you ar ies or do the data r rted facilities)?	, please explain why. etermined. e reporting (i.e., are the eflect national-level da	
Data Visualization & Use Examples:		FAT and	I ART Cascade	:		
•		70,000	•	-		TB_STAT
		60,000				
	3	50,000				
		30,000				
		20,000				
	14	10,000				
		0				
	Fiscal Year	Fiscal Quarter	New/Relapsed TB cases TB_STAT Denominator	TB cases with HIV status TB_STAT Numerator	TB cases with positive HIV status TB_STAT_POS	HIV-positive TB cases on ART TB_ART Numerator
	2018	Q2	40,027	39,025	11,220	10,862
	000000000000000000000000000000000000000	Target	73,967	70,510		23,309

2222222222

TREATMENT INDICATORS





CXCA_TX						
Description:	Percentage of cervical cancer screen-positive women who are HIV-positive and on ART eligible for cryotherapy, thermocoagulation or LEEP who received cryotherapy, thermocoagulation or LEEP					
Numerator:	Number of cervical cancer screen-positive women who are HIV-positive and on ART eligible for cryotherapy, thermocoagulation or LEEP who received cryotherapy, thermocoagulation or LEEP	The numerator captures the number of individual HIV-positive women on ART who required treatment for precancerous cervical lesions, who received that treatment.				
Denominator:	Number of HIV-positive women on ART at PEPFAR supported sites who are eligible for cryotherapy, thermocoagulation or LEEP, in other words CXCA_SCRN_POS.	See CXCA_SCRN_POS.				
Indicator changes (MER 2.0 v2.4 to v2.5):	Added clarifying language in the "How to sub-regional level	Use" section on data analysis at the district or				
Reporting level:	Facility					
Reporting frequency:	Semi-Annually					
How to use:	It is vital that all HIV-positive women on ART requiring treatment for precancerous lesions receive the treatment for which they are eligible. The purpose of this indicator is to monitor whether women requiring (and eligible for) treatment for precancerous lesions received treatment. CXCA_SCRN and CXCA_TX should be analyzed together at the district or subregional level that includes sites where both screening and treatment would occur, in order to monitor the percentage of positive women who receive treatment while accounting for patient referrals between facilities. The globally accepted benchmark of at least 90% eligible for treatment of precancerous lesions receiving treatment should be used when monitoring performance (WHO, 2013; ACCP, 2004).					
How to collect:	The primary data sources for this indicator are registers or logbooks in use at the point of precancerous lesion treatment service delivery. Client and facility level data collection tools should include the data elements required for disaggregation. Data for the numerator should be generated by counting the total number of HIV-positive women on ART who received precancerous lesion treatment (cryotherapy, thermocoagulation or LEEP or other) who were eligible for that treatment. Challenges may arise in counting when women are referred for LEEP, but who are found eligible for cryotherapy (or thermocoagulation) upon presenting at the LEEP service delivery point. It is vital that facility level data collection and program monitoring tools capture the data elements necessary to identify this key performance issue, which can lead to data quality issues for this indicator.					
How to review for data quality:	The numerator for this indicator should not be equal to 100% or less of the CXCA_SCRN_F cancer).					
How to calculate annual total:	Sum results across both reporting periods for the numerator.					
Disaggregations:	Numerator D	isaggregations:				
	Disaggregate Groups	Disaggregates				
	Screening Visit Type and Treatment Type by Age [Required] • 1st time screened (cryotherapy, thermocoagulat LEEP) by: 15-19, 20-24, 25-29, 30-34, 35-39, 40 49, 50+, Unknown Age					

	 Rescreened after previous negative (cryotherapy, thermocoagulation or LEEP) by: 15-19, 20-24, 25-29, 30-34, 35-39, 40-44, 45-49, 50+, Unknown Age Post-treatment follow-up (cryotherapy, thermocoagulation or LEEP) by: 15-19, 20-24, 25-29, 30-34, 35-39, 40-44, 45-49, 50+, Unknown Age
	Denominator Disaggregations:
Disaggregate Groups	Disaggregates
See CXCA SCRN POS.	See CXCA SCRN POS.

Disaggregate descriptions & definitions:

Treatment Type

- Cryotherapy
 - The primary outpatient ablative treatment for small precancerous cervical lesions.
 - By applying a highly cooled metal disc (cryoprobe) to the cervix and freezing the abnormal areas (along with normal areas) covered by it, cryotherapy eliminates precancerous areas on the cervix by freezing.
- Thermocoagulation
 - An outpatient ablative treatment for small precancerous cervical lesions that is used instead of cryotherapy in some settings.
 - It uses electricity to generate temperatures of 100–120 °C for ablation of cervical lesions and can be used for all stages of cervical cancer.
- LEEP
 - o The primary outpatient treatment for large precancerous cervical lesions.
 - The removal of abnormal areas from the cervix and the entire transformation zone, using a loop made of thin wire powered by an electrosurgical unit; the loop tool cuts and coagulates at the same time; this is followed by use of a ball electrode to complete the coagulation.

Screening Visit Type

- 1st Time screening
 - This disaggregate allows the monitoring of screening service provision (and positivity rate) in the screening-naïve HIV-positive population – only women being screened for the first time in their lifetime should be counted under this disaggregate.
- · Rescreening after previous negative result
 - This disaggregate allows the monitoring of screening service provision (and positivity rate) in the population of HIV-positive women who have received at least one cervical cancer screening test in their lifetime, and who received a negative result on their most recent screening test.
 - WHO recommends that HIV-positive women or women of unknown HIV status who receive a negative cervical cancer screening test result be rescreened every 3 years; however, the results of PEPFAR modelling exercises led to the current PEPFAR recommendation of a screening interval (for women with a negative result) of every 2 years for HIV-positive women.
 - As a program matures, countries should consider adding an additional performance indicator which measures whether women that should return for routine rescreening in a given time period are returning in that time period (e.g., number of rescreened women in a given time period, over the number of women who were expected to be rescreened in the same time period).
- · Post-treatment follow-up screening
 - This disaggregate allows the monitoring of screening service provision (and positivity rate) in the population of HIV-positive women who have received at least one cervical cancer screening test in their lifetime, and who received precancerous lesion treatment due to a positive screening result on their last screening test.
 - Some national guidelines require post-treatment follow-up screening at intervals other than or in addition to 1 year (e.g., 6 months and 12 months) programs should use additional indicators to monitor the additional follow-up time points, and this should be noted in the narrative.

PEPFAR-support definition:

Standard definition of DSD and TA-SDI used.

For precancerous cervical lesion treatment services, direct service delivery includes: ongoing procurement of critical treatment related commodities such as carbon dioxide or nitrous oxide gas or requisite materials (cryotips, specula, spatulas and swabs, exam gloves, etc.), or funding for salaries of precancerous lesion treatment service providers including program managers, supervisors, and/or coordinators. Staff who are responsible for the completeness and quality of routine patient records (paper or electronic) can be counted here; however, staff who exclusively fulfill MOH and donor reporting requirements cannot be counted.

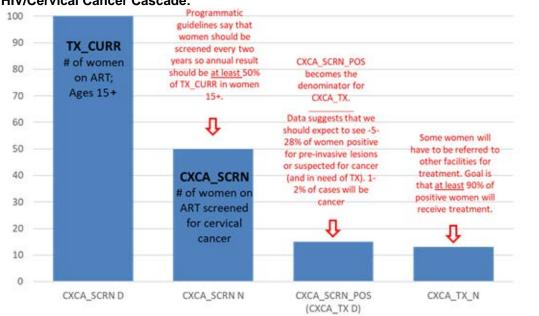
For precancerous cervical lesion treatment services, ongoing support for service delivery improvement includes: clinical mentoring/supportive supervision, cryotherapy, thermocoagulation or LEEP training, guidance development, infrastructure/renovation of facilities, site level QI/QA, routine support of M&E and reporting, or commodities consumption forecasting and supply management.

Guiding narrative questions:

- 1. Please describe challenges with the provision of same day treatment and/or with the return of women who postpone precancerous lesion treatment.
- 2. At sites where both thermocoagulation and cryotherapy are offered, what if any context is given by women choosing one treatment option over the other?
- 3. Please provide a summary of the outcomes of all women with suspected invasive cervical cancer. How many were seen at the referral site, how many were found to have invasive cancer? Of those with invasive cancer, how were they treated? Have there been any deaths from cervical cancer among women on ART? What are the barriers to diagnosis and treatment?

Data Visualization & Use Examples:





Description:	Percentage of HIV-positive pregnant women who received ART to reduce the risk of mother-to-child-transmission (MTCT) during pregnancy						
Numerator:	Number of HIV-positive pregnant women who received ART to reduce the risk of mother-to-child-transmission during pregnancy	Auto-Calculated indicator in DATIM, sum of: 1) New on life-long ART, 2) Already on life-long ART at the beginning of the current pregnancy					
Denominator:	PMTCT_STAT_POS (see PMTCT_STAT)	Collected as part of PMTCT_STAT. Calculated indicator in DATIM, sum of: 1) New Positives, 2) Known Positive at entry (see PMTCT_STAT, Disaggregate Group Positivity Status for more details)					
Indicator changes (MER 2.0 v2.4 to v2.5):	None						
Reporting level:	Facility						
Reporting frequency:	Quarterly						
How to use:	Track progress toward ensuring that all pregnant women who attend PEPFAR-supported antenatal care (ANC) know their HIV status and are initiated on ART.						
How to collect:	Data source is the ANC or PMTCT register depending on country context (in many high HI prevalence settings information on the number of women receiving ART regimens is integrated into the ANC register). There is a risk of double counting, as a pregnant woman receiving ART at ANC should have multiple visits for each pregnancy. Therefore partners should ensure a data collection and reporting system is in place to minimize double counting of the same pregnant woman across visits including a paper based longitudinal ANC or PMTCT register (meaning a register that is able to record all information about 1 pregnancy in one location, with rows or columns that allow for recording information on multiple visits during that pregnancy) or an electronic medical record/patient tracking system. There is also a risk of undercounting if those women who are already on ART prio to attending ANC are not documented, therefore the ANC register should document both "New on ART" and "Already on ART at the beginning of the current pregnancy". Note: Those women reported in PMTCT_ART including newly enrolled on ART and alread on ART at the beginning of pregnancy should also be reported in the TX_NEW and TX_CURR indicators, respectively. Women who are already on ART should not be counted in TX_NEW. PMTCT_ART is about initiation of ART (yes/no) or already on ART (yes/no). This will most likely be captured at ANC1 but may be captured at a future ANC visit. Women initiated on ART during L&D or breastfeeding should not be reported under PMTCT_ART but should still be reported under TX_NEW. Review any site with over 100% coverage or very low coverage to ensure they reflect						
quality:	expected results. In general, services should be reported at the site where they are delivered (however PMTCT_ART- "already on treatment" and PMTCT_STAT_POS "known positive at entry" are exceptions, see details under description of disaggregate below). Therefore, coverage at site level must be understood within the context of the service delivery model at that site. For example, in local areas where ART is integrated into ANC and low volume PMTCT sites are only testing for HIV and then referring women to other facilities for ART, the expectation is that for one individual PMTCT_STAT_POS (newly tested) will be documented at one facility and PMTCT_ART (new on ART) would be documented at another facility leading to the appearance of greater than >100% coverage at one site and 0% coverage at another.						
How to calculate annual total:	Sum results across quarters for both the num	nerator and denominator.					

Disaggregations:	Numerator Disaggregations:							
	Disaggregate Groups	Disaggregates						
	Maternal Regimen Type and Age [Required]	 New on ART by: <10, 10-14, 15-19, 20-24, 25-29, 30-34, 35-39, 40-44, 45-49, 50+, Unknown Age Already on ART at the beginning of current pregnancy by: <10, 10-14, 15-19, 20-24, 25-29, 30-34, 35-39, 40-44, 45-49, 50+, Unknown Age 						
	Denominator Disaggregations:							
	Disaggregate Groups	Disaggregates						
	N/A	See PMTCT_STAT_POS.						
Disaggregate descriptions & definitions:	 The number of HIV-positive counted in a regimen categ ART should not be counted has started again during the treatment. The number of HIV-positive May be counted even if AR a woman who is already on because she is HIV-positive clinic should be counted with ART at another facility during the counted with the counted wit	lated, implementing partners are required to report: e pregnant women newly initiated on ART should only be ory if she actually received the regimen. Referral alone for l. Additionally, a woman who temporarily stopped ART and e same pregnancy should not be counted as new on e pregnant women already on ART at beginning of pregnancy: T is continuing to be received at another facility. For example, treatment becomes pregnant and enrolls in ANC/PMTCT but is continuing to receive her ART at a nearby treatment thin this disaggregate. However, if a woman was initiated on the one of this pregnancy and then transfers-in to the ANC site, she can be same pregnant women already counted at the first ANC site for this						
PEPFAR-support definition:	Standard definition of DSD and TA-SDI used. Provision of key staff or commodities for PMTCT include: commodities such as test kits, ARVs, lab commodities, or funding for salaries of health care workers. Ongoing support for PMTCT service delivery improvement includes: training of PMTCT service providers, clinical mentoring and supportive supervision of PTMCT service sites, infrastructure/renovation of facilities, support for PMTCT service data collection, reporting, data quality, QI/QA of PMTCT services support, ARV consumption forecasting and supply management, support of lab clinical monitoring of patients, supporting patient follow-up/							
Guiding narrative questions:	 Provide context for low PN ART coverage) by geogral planned activities/remedia Describe activities related period. If additional data a rates of interruption in trea ART as of ANC1. Explain any differences in 	rt of mother mentoring programs. ATCT_ART coverage (PMTCT_ART / PMTCT_STAT_POS = phic area or partner/implementing mechanism, including any I actions. to ensuring continuity of treatment through the breastfeeding vailable in country, describe continuity of treatment rates or atment (IIT) among pregnant women continuing or starting PMTCT_ART coverage among newly identified HIV positive pared to known positives already on ART.						

TB_ART						
Description:	Proportion of HIV-positive new and relapsed TB cases on ART during TB treatment					
Numerator:	Number of TB cases with doci positive status who start or co during the reporting period	ntinue ART	The numerator is generated by counting the total number of TB patients (new and relapse TB cases) with documented HIV-positive status during TB treatment who are newly initiated or already on ART.			
Denominator:	TB_STAT_POS (see <u>TB_STAT</u>): Number of registered TB cases with documented HIV-positive status during the reporting period. Denominator is not collected as part of the indicator, but is TB_STAT_POS.					
Indicator changes (MER 2.0 v2.4 to v2.5):	None					
Reporting level:	Facility					
Reporting frequency:	Quarterly					
How to use:	This indicator will measure the extent to which programs effectively link HIV-infected TB patients to appropriate HIV treatment. The HIV status of TB patients is often determined at the TB clinics (and will be captured with TB_STAT), but ART for TB cases is frequently provided by the HIV program. Therefore, provision of ART for this population often implies successful linkage between the TB and HIV program, which should be followed from TB STAT POS to TB ART.					
How to collect:	The numerator is generated by counting the total number of TB patients (new and relapse TB cases) with documented HIV-positive status during TB treatment who are newly initiated or already on ART.					
How to review for data quality:	Only one disaggregation type is used for age/sex. Numerator ≥ subtotal of each of the disaggregation.					
How to calculate annual total:	Sum results across quarters.					
Disaggregations:	Numerator Disaggregations:					
	Disaggregate Groups Disaggregates					
	ART Status by Age/Sex [Required]	 New on ART: <1 F/M, 1-4 F/M, 5-9 F/M, 10-14 F/M, 15 19 F/M, 20-24 F/M, 25-29 F/M, 30-34 F/M, 35-39 F/M, 40-44 F/M, 45-49 F/M, 50+ F/M, Unknown Age F/M Already on ART: <1 F/M, 1-4 F/M, 5-9 F/M, 10-14 F/M, 15-19 F/M, 20-24 F/M, 25-29 F/M, 30-34 F/M, 35-39 F/ 40-44 F/M, 45-49 F/M, 50+ F/M, Unknown Age F/M 				
		Denominator D	isaggregations:			
	Disaggregate Groups		Disaggregates			
	TB_STAT_POS (See TB_STAT).	TB_STAT_PO	S (See <u>TB_STAT</u>).			
Disaggregate descriptions & definitions:			at the date of initiation on ART or current age,			
	during the reporting period (th were already on it at the begin	is should also be nning of the repo	should distinguish those who started ART e reported under TX_NEW) from those who orting period.			
PEPFAR-support definition:	Standard definition of DSD an	d TA-SDI used.				
	funding of test kits, ARVs, AR	Ts, and lab com	ases receiving HIV-related services includes: modities or funding of salaries or provision of ces. Staff responsible for maintaining patient			

records are included in this category however staff responsible for fulfilling reporting and routine M&E requirements are not included.

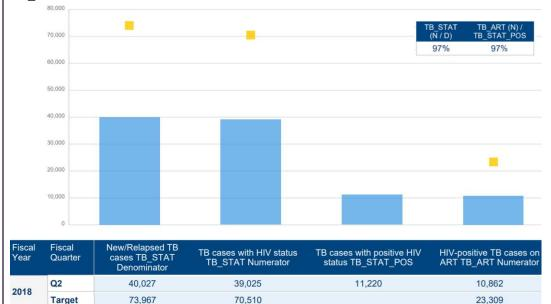
Ongoing support for TB cases receiving HIV-related services includes: training of TB/HIV service providers, clinical mentoring and supportive supervision of staff at TB/HIV sites, infrastructure/renovation of facilities, support of TB/HIV service data collection, reporting, data quality, QI/QA of TB/HIV services support, ARV consumption forecasting and supply management, support of lab clinical monitoring of patients, supporting patient follow up/continuity of treatment, support of other TB/HIV programs.

Guiding narrative questions:

- 1. If % coverage for TB_ART / TB_STAT_POS is less than 90%, please explain why.
- 2. Describe the sources for the data that you are reporting (i.e., are the data from just PEPFAR-supported facilities or do the data reflect national-level data, including those from non-PEPFAR supported facilities)? As above, please describe the sources of the data you are reporting.

Data Visualization & Use Examples:

TB_STAT and ART Cascade:



Description:	Number of adults and children currently receiving antiretroviral therapy (ART)						
Numerator:	Number of adults and children currently receiving antiretroviral therapy (ART)	Count the number of adults and children who are currently receiving ART.					
Denominator:	N/A	The same same same same same same same sam					
Indicator changes (MER 2.0 v2.4 to v2.5):	None						
Reporting level:	Facility						
Reporting frequency:	Quarterly						
How to use:	against the number of PLHIV that are estim track the response to the epidemic in specif populations as well as at the national level. understand which populations are at epider	o in the HIV service cascade and assesses igible HIV-positive individuals when reviewed ated to be eligible for treatment. It allows us to ic geographic areas and among specific Disaggregations by age and sex can help better nic control and which populations are lagging s on ARV dispensing quantity can be used to					
	with the nationally approved treatment prote the reporting period. Importantly, patients weeks (i.e., 28 days) of their last missed The following should also be considered: Patients on ART who initiated or transfer counted. Patients that pick up 3 or more months were monthed dispensation) should also be counted. However, if it is determined that a patient from the TX_CURR results. HIV-positive pregnant women who are for their own treatment should be counted lifelong ART through PMTCT (Option Beindicator. These include HIV-infected promates a limit of the counter of the protect of the counter of the protect of	drug pick-up should not be counted. Tred-in during the reporting period should be of anti-retroviral drugs at one visit (i.e., multinted as long as they have received enough period at a minimum. In that died, they should immediately be removed eligible for and are receiving antiretroviral drugs and HIV-positive pregnant women initiating and women who: The count as "current" on ART under this against women who: The current pregnancy are count are patients who died, stopped treatment, in treatment (IIT). Patients who have not a days) of their last missed drug pick-up are to died a clinical visit or drug pick-up should					
	Patients who have not received ARVs within four weeks of their last missed drug pick-up should be described further in the reporting of the TX_ML indicator. Patients that restart treatment after four weeks or more of being off ARVs should also be counted under TX_RTT in the reporting period in which the patient returns to care and restarts ARVs.						

TX_CURR should be reported from both PEPFAR-supported sites in the private and/or public sector. Patients currently receiving treatment from mobile clinics can be reported in two ways. Firstly, if the mobile clinic is associated with (e.g., receives commodities, reports to, is staffed by) a nearby health facility, then these individuals should be reported by that facility. Secondly, if a mobile clinic is stationary for more than 2 reporting periods, it should be added to the PEPFAR facility list with geocodes and data should be reported for this mobile clinic directly.

DO NOT include: Patients who receive ARVs for post-exposure prophylaxis (PEP) or short-term ART only for prevention (PrEP) should not be reported in this indicator.

See Appendix J for a visual representation of TX_CURR, TX_ML, TX_NEW, and TX_RTT.

Key Populations (KPs):

Both KP-specific and clinical partners should complete these KP disaggregations, but only if safe to maintain these files and to report. Reporting of the key population disaggregation should be consistent with what is described under the KP_PREV "How to review for data quality" section on mutual exclusivity of an individual who falls under multiple KP categories (e.g., FSW who injects drugs). In such instances, the individual should only be reported in ONE KP disaggregation category with which this person is most identified. See Appendix A to support the identification of key populations at service delivery.

The first priority of data collection and reporting of treatment among key populations must be to <u>do no harm</u>. These data must be managed confidentially to ensure the identities of individuals are protected and to prevent further stigma and discrimination of key populations.

How to review for data quality:

- Confirm that TX CURR ≥ TX NEW.
- Confirm that TX CURR ≥ TX RTT.
- Confirm that TX_CURR ≥ Disaggregates for ARV Dispensing Quantity.

How to calculate annual total:

This is a snapshot indicator. Results are cumulative at each reporting period.

					s:	

Disaggregate Groups Disaggregates Age/Sex <1 F/M, 1-4 F/M, 5-9 F/M, 10-14 F/M, 15-19 F/M, 20-24 [Required] F/M, 25-29 F/M, 30-34 F/M, 35-39 F/M, 40-44 F/M, 45-49 F/M, 50+ F/M, Unknown Age F/M Key Population Type People who inject drugs (PWID) [Required] Men who have sex with men (MSM) Transgender people (TG) Female sex workers (FSW) People in prison and other closed settings ARV Dispensing Quantity by <3 months of ARVs (not MMD) dispensed to patient by: Coarse Age/Sex <15 F/M, 15+ F/M, Unknown Age F/M [Required] 3-5 months of ARVs dispensed to patient by: <15 F/M, 15+ F/M, Unknown Age F/M 6 or more months of ARVs dispensed to patient by: <15 F/M, 15+ F/M, Unknown Age F/M **Denominator Disaggregations:**

Numerator Disaggregations:

Disaggregate descriptions & definitions:

For age /sex disaggregates:

N/A

Disaggregate Groups

CURRENT is a state defined by treatment status when last seen, so it is expected that characteristics of these clients would be updated each time they are seen by a program. Age represents an individual's age at the end of the reporting period or when last seen at

Disaggregates

N/A

the facility. For example, a 14-year-old child will be counted as currently receiving treatment in the <15 age category at the end of reporting period "A". During reporting period "B" the child turns age 15 and so at the end of this reporting period the child will be counted under the 15+ age category.

For ARV dispensing quantity by coarse age/sex disaggregates:

Patients should be categorized by the coarse age disaggregates while being further categorized by the months of ARVs dispensed: <3 months of ARVs dispense to the patient, 3-5 months of ARVs dispensed to the patient, or 6 or more months of ARVs dispensed to the patient. By definition, patients dispensed just one or two months of ARVs are not receiving MMD. However to ensure data completeness and quality, they are collected herein.

NOTE: MMD should not be confused with multi-month prescriptions. For example, patients receiving 6-month prescriptions that the facility fulfills in two refills of a 3 month supply can be counted as receiving MMD in the 3-5 month MMD disaggregate. Inversely, patients receiving 6-month prescriptions that the facility fulfills in six refills of a 1 month supply would be counted in the <3 months disaggregated and would not be considered as receiving MMD

PEPFAR-support definition:

Standard definition of DSD and TA-SDI used.

Provision of key staff or commodities for PLHIV receiving ART includes: the provision of key staff and/or commodities can include ongoing procurement of critical commodities, such as ARVs, or funding for salaries of HCW who deliver HIV treatment services. Staff who are responsible for the completeness and quality of routine patient records (paper or electronic) can be counted here; however, staff who exclusively fulfill MOH and donor reporting requirements cannot be counted.

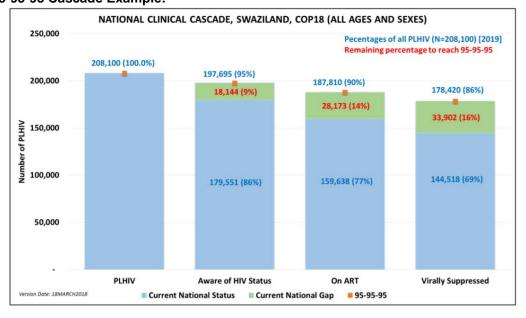
Ongoing support for PLHIV receiving ART service delivery improvement includes: clinical mentoring and supportive supervision of staff at HIV sites providing ART, support for quality improvement activities, patient tracking system support, routine support of ART M&E and reporting, commodities consumption forecasting and supply management

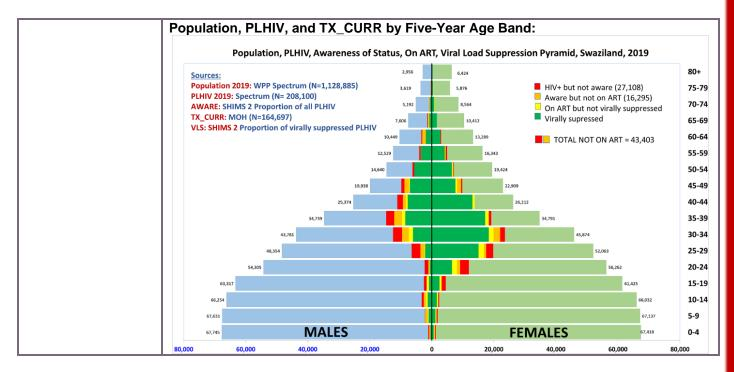
Guiding narrative questions:

- 1. What percentage of clients are picking up their ART drugs on a quarterly basis? On a semi-annual basis?
- 2. What percentage of clients are being seen for clinical follow-up visits on a quarterly basis? On a semi-annual basis? On an annual basis?
- 3. Describe differences in MMD uptake across age and sex groups and sites/SNUs.

Data Visualization & Use Examples:

95-95-95 Cascade Example:





TX_ML		
Description:	Number of ART patients (who were on ART a period or initiated treatment during the reporti since their last expected contact	
Numerator:	Number of ART patients (currently on ART or newly initiating ART) with no clinical contact or ARV pick-up for greater than 28 days since their last expected clinical contact or ARV pick-up	Clinical contact is defined as any clinical interaction with the patient, such as clinical assessment by a healthcare worker or provision of medication.
Denominator:	N/A	•
Indicator changes (MER 2.0 v2.4 to v2.5):	 on treatment during the reporting period r Added clarifying language to the "How to TX_RTT. 	ion section to state that patients who initiated may be counted in TX_ML. Collect" section to clarify the relationship with ntered language of interruption in treatment
Reporting level:	Facility	
Reporting frequency:	Quarterly	
How to use:	or steady growth in TX_CURR over time, (2) has had no clinical contact for greater than 28 promote timely identification of patient outcome clinical visits or drug pickups. PEPFAR impler programmatic action is being taken to locate programmatic should be made to reengage any surpose of death, mortality data should be analyzed and mortality data should be analyzed and maintain viral suppredisease transmission. Not uncommonly, paties interruption in treatment may have died or have facility; as such, it is important to understand require different programmatic interventions. Serious attempts should be made to reengage services or drug pick-up and return them to translyzed and investigated to determine cause intervention (e.g., TB, opportunistic infection,	a days since their last expected contact and (3) hes among patients known to have missed menting partners must ensure that immediate patients that have had no clinical contact for diclinical contact. Serious and repeated inchipatients and return them to treatment. In zeed and investigated to determine causes of adherence and continuity of treatment are ession and ultimately reduce or eliminate ents who appear to have experienced an early ve self-transferred to another health care and make these distinctions as each one may are any patient that has not returned for clinical eatment, and mortality data should be ess of death amenable to programmatic cervical cancer). In monitoring indicator. TX_ML is meant to be extern understand fluctuations or steady growth
now to collect:	Clinical contact is defined as reporting to the or a documented community visit with a community. Attempts to reach and re-engage paties a patient misses a clinical visit. When a patient has missed their most recent related staff should attempt to reach and reen	reporting period. clinic for ART pick-up or clinical assessment, munity health worker or peer from an ART refillents into treatment should be made as soon as

be removed from TX_CURR, the clinic should again attempt to reach and re-engage the patient, and his/her current outcome should be determined. The outcomes are defined as not currently on ART at the facility if the patient:

- 1. Died
- 2. Interruption in treatment (IIT)
 - a. On treatment for <3 months when experienced IIT
 - b. On treatment for 3+ months when experienced IIT
- 3. Transferred out
- 4. Refused (stopped) treatment

See Disaggregates and Descriptions section below for definitions of each of these outcomes.

Included in the classification of IIT are the following: patients for whom tracing is not attempted, and patients for whom tracing is attempted but unsuccessful or for whom status cannot otherwise be determined (i.e., patient may have died or may have silently transferred, but status is unknown). A facility may wish to further distinguish these classifications, but they are not required for MER reporting. It is assumed that tracing will be attempted for every patient who has missed clinical visits at both <28 days and >28 days since the last expected clinical contact or ARV pick-up.

This indicator seeks to reconcile the status of patients who are TX_CURR during the reporting period and then fall off of ART, i.e., into the classification of >28 day since clinical contact or ARV pick-up status DURING THE REPORTING PERIOD. This includes those ART patients who continue treatment from the prior reporting period (TX_CURR at the beginning of the reporting period), and those who newly initiate in this reporting period (TX_NEW).To reiterate, this indicator should not count or report those patients who were already lost and not counted in TX_CURR at the beginning of the reporting period.

If a patient is re-engaged and restarted ART after >28 days of being off treatment, and remains on treatment until the end of the reporting period, then the patient should be added back to <u>TX_CURR</u>, but should not be counted in TX_ML. The patient may also be reported in TX_RTT provided they were not counted in TX_CURR during the previous reporting period. (See TX_RTT for additional information.) Facilities should make every attempt to continue to contact persons who experienced IIT from a prior reporting period and return them to care, an outcome which would be reflected in the TX_RTT indicator.

Note that TX_ML requires that a patient is on treatment at the beginning of the reporting period or newly initiates treatment during the reporting period, while TX_RTT requires that a patient is not on treatment at the beginning of the reporting period and excludes patients who newly initiate treatment during the reporting period. Therefore, a patient cannot be counted in TX_ML and TX_RTT in the same reporting period.

See Appendix J for a visual representation of TX_CURR, TX_ML, TX_NEW, and TX_RTT.

It is widely acknowledged that even where reporting is required, mortality data, especially cause of death, are often underreported or inaccurate. In addition, it may take some time for a clinic to discover that a patient has died. Thus, a clinic may classify a patient as TX_ML_IIT in the quarter the patient gets to >28 days past the expected clinical contact, but later discover that the patient died. If it is later discovered that the patient died, they do not need to be recounted or reclassified in this indicator in a later quarter. Data on deaths should only be reported, if available, in the quarter when the patient gets to >28 days past the expected clinical contact.

Program data available on deaths and the cause of death disaggregate under this indicator should be triangulated with mortality surveillance, where available, to understand causes of death among PLHIV. For more information on routine mortality monitoring, refer to Appendix H.

How to review for data quality:	should be routinely checked. T	missed appointment reports, and other available sources These comparisons will help programs understand where reprove and/or ensure completeness of reporting.
How to calculate annual total:	TX_CURR results but the num	al. Data for this indicator are intended to provide context for herator should NOT be summed across reporting periods due obtential reclassification of patients.
Disaggregations:		Numerator Disaggregations:
	Disaggregate Groups	Disaggregates
	Cause of death by age/sex (sub-disaggregate of the	 Died by: <1 M/F, 1-4 M/F, 5-9 M/F, 10-14 M/F, 15-19 M/F, 20-24 M/F, 25-29 M/F, 30-34 M/F, 35-39 M/F, 40-44 M/F, 45-49 M/F, 50+ M/F, Unknown Age M/F Interruption in Treatment (IIT) by: IIT After being on Treatment for <3 months by: <1 M/F, 1-4 M/F, 5-9 M/F, 10-14 M/F, 15-19 M/F, 20-24 M/F, 25-29 M/F, 30-34 M/F, 35-39 M/F, 40-44 M/F, 45-49 M/F, 50+ M/F, Unknown Age M/F IIT After being on Treatment for >3 months by: <1 M/F, 1-4 M/F, 5-9 M/F, 10-14 M/F, 15-19 M/F, 20-24 M/F, 25-29 M/F, 30-34 M/F, 35-39 M/F, 40-44 M/F, 45-49 M/F, 50+ M/F, Unknown Age M/F Transferred Out by: <1 M/F, 1-4 M/F, 5-9 M/F, 10-14 M/F, 15-19 M/F, 20-24 M/F, 25-29 M/F, 30-34 M/F, 35-39 M/F, 40-44 M/F, 45-49 M/F, 50+ M/F, Unknown Age M/F Refused (Stopped) Treatment by: <1 M/F, 1-4 M/F, 5-9 M/F, 30-34 M/F, 35-39 M/F, 40-44 M/F, 15-19 M/F. 20-24 M/F, 25-29 M/F, 30-34 M/F, 35-39 M/F, 40-44 M/F, 45-49 M/F, 50+ M/F, 50+ M/F, Unknown Age M/F HIV disease resulting in TB by: <1 M/F, 1-4 M/F, 5-9 M/F, 10-14 M/F, 15-19 M/F, 20-24 M/F, 25-29 M/F, 30-M/F, 30-M/F, 15-19 M/F, 20-24 M/F, 25-29 M/F, 30-M/F, 10-14 M/F, 15-19 M/F, 20-24 M/F, 25-29 M/F, 30-M/F, 30-M/F, 10-14 M/F, 15-19 M/F, 20-24 M/F, 25-29 M/F, 30-M/F, 30-M/F, 10-14 M/F, 15-19 M/F, 20-24 M/F, 25-29 M/F, 30-M/F, 30-M/F,
	'died' outcome above) [Optional]	 34 M/F, 35-39 M/F, 40-44 M/F, 45-49 M/F, 50+ M/F, Unknown Age M/F HIV disease resulting in cancer by: <1 M/F, 1-4 M/F, 5-9 M/F, 10-14 M/F, 15-19 M/F, 20-24 M/F, 25-29 M/F, 30-34 M/F, 35-39 M/F, 40-44 M/F, 45-49 M/F, 50+ M/F, Unknown Age M/F HIV disease resulting in other infectious and parasitic disease by: <1 M/F, 1-4 M/F, 5-9 M/F, 10-14 M/F, 15-19 M/F, 20-24 M/F, 25-29 M/F, 30-34 M/F, 35-39 M/F, 40-44 M/F, 45-49 M/F, 50+ M/F, Unknown Age M/F Other HIV disease, resulting in other diseases or conditions leading to death by: <1 M/F, 1-4 M/F, 5-9 M/F, 30-34 M/F, 35-39 M/F, 40-44 M/F, 20-24 M/F, 25-29 M/F, 30-34 M/F, 35-39 M/F, 40-44 M/F, 45-49 M/F, 50+ M/F, Unknown Age M/F Other natural causes by: <1 M/F, 1-4 M/F, 5-9 M/F, 10-14 M/F, 15-19 M/F, 20-24 M/F, 25-29 M/F, 30-34 M/F, 35-39 M/F, 40-44 M/F, 45-49 M/F, 50+ M/F, Unknown Age M/F Non-natural causes by: <1 M/F, 1-4 M/F, 5-9 M/F, 10-14 M/F, 15-19 M/F, 20-24 M/F, 25-29 M/F, 30-34 M/F, 35-39 M/F, 40-44 M/F, 45-49 M/F, 50+ M/F, Unknown Age M/F Non-natural causes by: <1 M/F, 1-4 M/F, 5-9 M/F, 10-14 M/F, 15-19 M/F, 20-24 M/F, 25-29 M/F, 30-34 M/F, 35-39 M/F, 40-44 M/F, 45-49 M/F, 50+ M/F, Unknown Age M/F Non-natural causes by: <1 M/F, 1-4 M/F, 5-9 M/F, 10-14 M/F, 15-19 M/F, 20-24 M/F, 25-29 M/F, 30-34 M/F, 35-39 M/F, 40-44 M/F, 45-49 M/F, 50+ M/F, Unknown Age M/F

	• Unknown Cause by <1 M/F, 1-4 M/F, 5-9 M/F, 10-14 M/F, 15-19 M/F, 20-24 M/F, 25-29 M/F, 30-34 M/F, 35-39 M/F, 40-44 M/F, 45-49 M/F, 50+ M/F, Unknown Age M/F
	Denominator Disaggregations:
Disaggregate Groups	Disaggregates

Disaggregate descriptions & definitions:

Outcome definitions:

N/A

- Died: Patient was confirmed as dead by direct observation or by unambiguous report of family or close contact (neighbors, co-workers, etc.); it should not be presumed.
- Interruption in Treatment: Patient status has not or cannot be assessed (did not attempt to trace or traced but unable to locate). Regardless of whether the patient was on treatment for <3 months or greater than 3 months, IIT is defined as:
 - Traced patient (unable to locate): Exhaustive attempts (e.g., phone calls, home visits, triangulation with other health facilities) were made to locate the patient, but patient was still not located through these efforts. Exhaustive attempts means completing more than 3 attempts to contact or locate the patient using multiple methods.

N/A

- Did not attempt to trace patient: No attempt was made to trace the patient during the reporting period.
- Transferred Out: Patient was confirmed to be successfully transferred to another health facility during the reporting period, this includes both "silent transfers" and "down-referrals." A 'down-referral' refers to those instances where a patient is initiated at one facility (counted as TX_NEW and possibly TX_CURR at the initiating facility) and then transferred to a lower level facility for ongoing ART. "Silent transfer" refers to those clients that are lost to treatment at one facility, but have reentered treatment at another facility without notifying the original departing facility. Through active tracing, the originating facility may learn that a patient has silently transferred.
- Refused (Stopped) ART: Patient was contacted and confirmed to have stopped ART during this reporting period. Reasons that the patient stopped ART should be investigated and well documented in the narratives for this indicator (e.g., stigma and discrimination, faith healing, etc.).

This indicator was originally introduced in FY19 and marked the first time PEPFAR collected mortality information through routine program data. Mortality is an essential measure to assess the impact of the health sector more broadly, and the HIV program in particular. Mortality data should be compared between sites and districts as well as by age and sex to determine the geographic and demographic areas where intensified interventions are most needed. Particularly, determining the cause-of-death (COD) or conditions experienced at the time of death among PLHIV can be used to help identify programmatic gaps and focus resources on interventions aimed at reducing preventable deaths.

Appendix I describes the ICD codes associated with the cause of death categories outlined below.

Cause of death definitions:

- HIV disease resulting in TB: Any patient with known or presumed TB (pulmonary and/or extra-pulmonary) at the time of death without another identified COD
- HIV disease resulting in other infectious and parasitic disease: Any patient who died from any infectious cause other than TB; this includes infections not otherwise specified
- HIV disease resulting in cancer: Any patient with known or presumed cancer at the time of death

Other HIV disease, resulting in other diseases or conditions leading to death: Any patient who died from a non-infectious, non-malignant cause that was related to HIV, such as acute HIV infection syndrome, (persistent) generalized lymphadenopathy, hematological and immunological abnormalities, etc.
 Other natural causes: Any patient who died from natural causes (including certain cancers and infections, etc.) that were not directly related to HIV disease.
 Non-natural causes: Any patient who died from non-natural causes (e.g., trauma, accident, suicide, war, etc.)
 Unknown Cause: Patients in whom cause of death was truly not known

PEPFAR-support definition:

Standard definition of DSD and TA-SDI used.

<u>Provision of key staff or commodities for PLHIV receiving ART include</u>: the provision of key staff and/or commodities can include ongoing procurement of critical commodities, such as ARVs, or funding for salaries of HCW who deliver HIV treatment services. Staff who are responsible for the completeness and quality of routine patient records (paper or electronic) can be counted here; however, staff who exclusively fulfill MOH and donor reporting requirements cannot be counted.

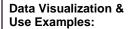
Ongoing support for PLHIV receiving ART service delivery improvement includes: clinical mentoring and supportive supervision of staff at HIV sites providing ART, support for quality improvement activities, patient tracking system support, routine support of ART M&E and reporting, commodities consumption forecasting and supply management.

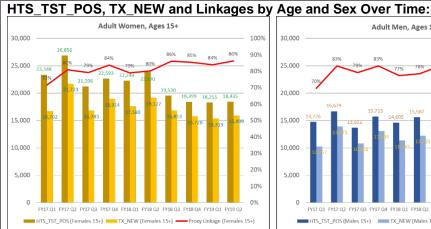
Guiding narrative questions:

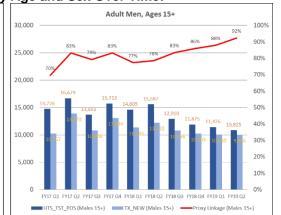
- 1. Describe patient tracing efforts in more detail. When does patient tracing occur (e.g., within 1 week of missed contact, within 4 weeks of missed contact, etc.)?
- 2. For all clients that refused (stopped ART), what reasons were cited for refusal [e.g., discrimination by the health facility, unfriendly services, inconvenient services (e.g., long wait times, asked to come back too frequently), faith healing, etc.]? How is the partner or country team working to address these issues and reengage these clients on life-saving ART?
- 3. What percentage of IIT patients (patients with no clinical contact for ≥ 28 days) received an active follow-up visit during the reporting period?
- 4. What is being done to address facilities with above average mortality? Or a higher than average number of patients who were untraceable?

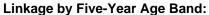
Description:	Number of adults and children newly enrolled	on antiretroviral therapy (ART)	
Numerator:	Number of adults and children newly enrolled on antiretroviral therapy (ART)	The indicator measures the ongoing scale- up and uptake of ART programs.	
Denominator:	N/A		
Indicator changes (MER 2.0 v2.4 to v2.5):	None		
Reporting level:	Facility		
Reporting frequency:	Quarterly		
How to use:	is critical to monitor along with number of pati number of PLHIV that are estimated to be elig program's response to the epidemic in specif	gible for treatment to assess progress in the ic geographic areas and populations as well as al in the context of current revisions to country-	
	PEPFAR program levels is critical to monitori successful linkage between HIV diagnosis an	ng the HIV services cascade, specifically the	
	Disaggregation of new on ART by age/sex at ART initiation is important to understand the priority populations. Note that pregnancy star PMTCT_ART indicator.	percentage of new ART initiations coming from	
How to collect:	 are newly enrolled in ART in the reporting approved treatment protocol (or WHO/UN) Patients who known to transfer in from an therapy and have started again should not patients who have been off treatment from counted in TX_RTT. They should not be a NEW is a state defined by an individual it is expected that the characteristics on newly initiate life-long ART. For example prophylaxis (PEP), short term ART only 	nting the number of adults and children who g period, in accordance with the nationally NAIDS standards). nother facility, or who temporarily stopped of be counted as new patients. m >28 days and restart ART should be counted in TX_NEW. all initiating ART during the reporting period of new clients are recorded at the time they ble, patients who receive post-exposure by for prevention (PrEP), or ART starter int individuals reached with this indicator. e for and are newly receiving antiretroviral	
	initiating lifelong ART through PMTCT (Option TX_CURR.		
	See Appendix J for a visual representation of	TX_CURR, TX_ML, TX_NEW, and TX_RTT.	
	Key Populations (KPs): Both KP-specific and clinical partners should safe to maintain these files and to report. Repshould be consistent with what is described to		

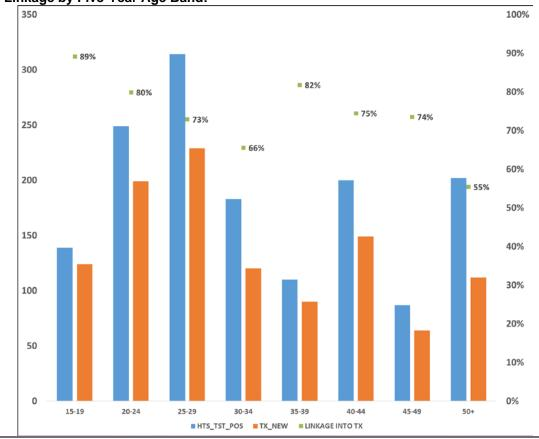
How to review for data quality: How to calculate annual total:	 (e.g., FSW who injects drugs). ONE KP disaggregation categ to support the identification of The first priority of data collect be to <u>do no harm</u>. These data individuals are protected and t populations. Numerator ≥ subtotal of eanewly enrolled on ART shows 	lusivity of an individual who falls under multiple KP categories In such instances, the individual should only be reported in ory with which this person is most identified. See Appendix A key populations at service delivery. ion and reporting of treatment among key populations must a must be managed confidentially to ensure the identities of o prevent further stigma and discrimination of key ach disaggregation: The total number of adults and children ould be greater or equal to the sum of all of the age/sex nancy/ breastfeeding status. TX_NEW.
Disaggregations:		Numerator Disaggregations:
	Disaggregate Groups	Disaggregates
	Age/Sex [Required] Breastfeeding status at ART initiation	 <1 F/M, 1-4 F/M, 5-9 F/M, 10-14 F/M, 15-19 F/M, 20-24 F/M, 25-29 F/M, 30-34 F/M, 35-39 F/M, 40-44 F/M, 45-49 F/M, 50+ F/M, Unknown Age F/M Breastfeeding at initiation of ART
	[Required] Key Population Type [Required]	 People who inject drugs (PWID) Men who have sex with men (MSM) Transgender people (TG) Female sex workers (FSW) People in prison and other closed settings
		Denominator Disaggregations:
	Disaggregate Groups	Disaggregates
Disaggregate descriptions & definitions:	N/A Age/Sex: Age is defined as the age at the date of reporting.	N/A e age of the patient at the date of initiation on ART, not the
PEPFAR-support definition: Guiding narrative questions:	Standard definition of DSD and TA-SDI used. Provision of key staff or commodities for PLHIV receiving ART includes: the provision of ke staff and/or commodities can include ongoing procurement of critical commodities, such as ARVs, or funding for salaries of HCW who deliver HIV treatment services. Staff who are responsible for the completeness and quality of routine patient records (paper or electronic) can be counted here; however, staff who exclusively fulfill MOH and donor reporting requirements cannot be counted. Ongoing support for PLHIV receiving ART service delivery improvement includes: clinical mentoring and supportive supervision of staff at HIV sites providing ART, support for quality improvement activities, patient tracking system support, routine support of ART M&E and reporting, commodities consumption forecasting and supply management. 1. If TX_NEW does NOT equal HTS_TST_POS, explain why. 2. If TX_NEW result is markedly different from targets, explain why. 3. Describe your rationale for reporting TX_NEW vs. TX_RTT. How are you ensuring that patients that transferred in, experienced an interruption in treatment (IIT), or stopped treatment are NOT being counted in TX_NEW at the time they reinitiate treatment?	











Description:	Number of ART patients who experienced an previous reporting period, who successfully re remained on treatment until the end of the rep	started ARVs within the reporting period and
Numerator:	Number of ART patients who experienced IIT during any previous reporting period, who successfully restarted ARVs within the reporting period and remained on treatment until the end of the reporting period.	These are individuals who were previously on ART who restarted ARVs after being off treatment for ≥28 days (and therefore experienced IIT).
Denominator:	N/A	
Indicator changes (MER 2.0 v2.4 to v2.5):	 (IIT). See definition below. Changed indicator to include additional cri Only patients who experienced IIT in a quarter or earlier quarters) should be 	any previous reporting period (the prior
Reporting level:	Facility	
Reporting frequency:	Quarterly	
	TX_RTT counts those individuals who fulfill all start of the reporting period, (2) were not on the period after experiencing an interruption in treexpected clinical contact), (3) restarted ARVs on treatment at the end of the reporting period identify those PLHIV who were diagnosed and experienced an interruption in treatment (IIT). clinical contact or ARV drug pickup for greater Clinical contact is defined as reporting to the or a documented community visit with a commigroup. This indicator seeks to encourage ongoing continterruption in treatment and/or to encourage stherapy. It also seeks to encourage identificati with a history of ART but are currently lost or continual clinical guidelines typically recommer on ARVs, rather than newly initiate clients as it many clinics – lacking sufficient clinical history with prior ART history. From a public health perspective, treatment are essential to achieve and maintain viral suppred disease transmission. Serious attempts should treatment any patient that has not returned for the patient does not have their expected clinic patients who do not attend an appointment or reporting period but return to treatment within TX_RTT but will be reflected in strong quarter metrics. TX_RTT can be used to monitor successories are interruption in treatment in any opportunities for reengaging patients earlier.	eatment at the beginning of the reporting atment (i.e. more than 28 days since the last during the reporting period, and (4) remained. Monitoring this indicator may also help to a started ART in the past but have Interruption in treatment (IIT) is defined as not than 28 days since the last expected contact assessment, and that patients who experience supportive services to facilitate restarting AR on and the return to treatment of those PLHI unknown to the health care system. Indeed that patients with ART history are restarted they were treatment-naïve. Nonetheless, or or documentation – newly initiate patients and decent the clinical services or drug pick-up as soon as all contact. Successful reengagement of experience interruption in treatment within the same period will not be counted under ly continuity of treatment metrics and/or proxessful reengagement of patients who

How to collect:

When a patient experiences interruption in treatment, (i.e. more than 28 days since their most recent expected clinical contact), the clinic or other related staff should attempt to reach and reengage the patient as soon as possible. A patient is counted under TX_RTT in the reporting period in which s/he returns to treatment and restarts ARVs.

In order to be counted under TX_RTT, the patient must be returned to treatment during the current reporting period, and they must remain alive and on treatment until the end of the reporting period. Additionally, a patient should not have been counted under TX_CURR in the previous reporting period. The reason for not being counted under TX_CURR in the previous reporting period could include having experienced interruption in treatment (IIT) in the previous reporting period, having experienced interruption in treatment at an earlier time point, or having stopped/refused treatment.

A newly initiated patient who experiences IIT and is returned to treatment within the same reporting period should not be counted in TX_RTT. A newly initiated patient who experiences IIT and is not on treatment at the end of a reporting period may be counted in TX_RTT during the next reporting period only if they are successfully returned to treatment during that next reporting period.

A patient should not be counted as TX_RTT if they have been traced and returned to treatment within 28 days of the last expected contact (clinical or ARV pick up). Furthermore, a patient should not be counted as TX_RTT if they do not remain current on ART at the end of the reporting period. For example, if a patient returns in the current reporting period after experiencing IIT in the previous reporting period, but again experiences IIT by the end of the current reporting period, the patient should not be counted as part of TX_RTT within the same reporting period.

- A patient who is counted on TX_RTT must be counted in TX_CURR in the same reporting period.
- A patient who was counted in TX_CURR in the previous reporting period cannot be accounted in TX_RTT in the current reporting period.
- A patient cannot be counted on TX NEW and TX RTT in the same reporting period.
- A patient cannot be counted on TX_ML and TX_RTT in the same reporting period.
- A patient counted in TX_RTT should have been counted in TX_ML at some point in time, but not necessarily in the previous reporting period.

Interruption in treatment (IIT) is defined as no clinical contact or ARV drug pickup for greater than 28 days since the last expected contact. <u>Clinical contact is defined as reporting to the clinic for ART pick-up or clinical assessment, or a documented community visit with a community health worker or peer from an ART refill group.</u>

See Appendix J for a visual representation of TX_CURR, TX_ML, TX_NEW, and TX_RTT.

Key Populations (KPs):

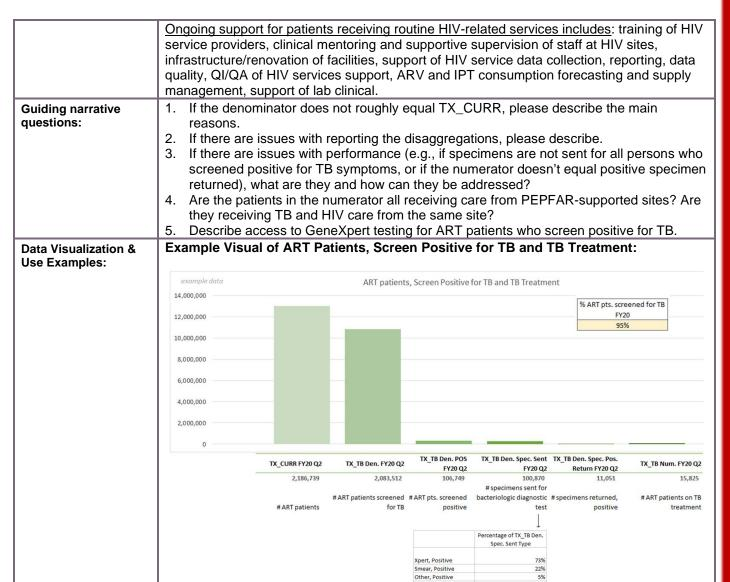
Both KP-specific and clinical partners should complete these KP disaggregations, but only if safe to maintain these files and to report. Reporting of the key population disaggregation should be consistent with what is described under the KP_PREV "How to review for data quality" section on mutual exclusivity of an individual who falls under multiple KP categories (e.g., FSW who injects drugs). In such instances, the individual should only be reported in ONE KP disaggregation category with which this person is most identified. See Appendix A to support the identification of key populations at service delivery.

The first priority of data collection and reporting of treatment among key populations must be to **do no harm**. These data must be managed confidentially to ensure the identities of individuals are protected and to prevent further stigma and discrimination of key populations.

How to review for data quality:	Confirm that TX_CURR ≥ T	X_RTT.
How to calculate annual total:	Data for this indicator can be s	summed across reporting periods.
Disaggregations:	Numerator Disaggregations:	
	Disaggregate Groups	Disaggregates
	Age/Sex [Required]	• <1 M/F, 1-4 M/F, 5-9 M/F, 10-14 M/F, 15-19 M/F, 20-24 M/F, 25-29 M/F, 30-34 M/F, 35-39 M/F, 40-44 M/F, 45-49 M/F, 50+ M/F, Unknown Age M/F
	Key Population Type [Required]	 People who inject drugs (PWID) Men who have sex with men (MSM) Transgender people (TG) Female sex workers (FSW) People in prison and other closed settings
		Denominator Disaggregations:
	Disaggregate Groups	Disaggregates
	N/A	N/A
Disaggregate descriptions & definitions:		
PEPFAR-support definition:	Provision of key staff or commodities for PLHIV receiving ART include: the provision of key staff and/or commodities can include ongoing procurement of critical commodities, such as ARVs, or funding for salaries of HCW who deliver HIV treatment services. Staff who are responsible for the completeness and quality of routine patient records (paper or electronic) can be counted here; however, staff who exclusively fulfill MOH and donor reporting requirements cannot be counted. Ongoing support for PLHIV receiving ART service delivery improvement includes: clinical mentoring and supportive supervision of staff at HIV sites providing ART, support for quality improvement activities, patient tracking system support, routine support of ART M&E and reporting, commodities consumption forecasting and supply management.	
Guiding narrative questions:	 How long were people off of ARVs for 12 months or more. What portion of an increase reporting period? Taken together, what does 	of ARV? What percentage of PLHIV returned to care were off ee? What interventions supported their return to care? In TX_CURR is attributable to TX_RTT (vs. TX_NEW) in the TX_NEW, TX_ML, TX_CURR, TX_NET_NEW, and equality of the treatment program at the facility?

Description:	Proportion of ART patients screened for TB in treatment.	the semiannual reporting period who start TB		
Numerator:	Number of ART patients who were started on TB treatment during the semiannual reporting period.	The numerator can be generated by counting the number of screened ART patients who were diagnosed with TB and started on anti-TB therapy during the reporting period.		
Denominator:	Number of ART patients who were screened for TB at least once during the semiannual reporting period. The denominator can be generated by counting the number of ART patients who were screened for TB symptoms at least once during the reporting period.			
Indicator changes (MER 2.0 v2.4 to v2.5):	Clarifying language was added to the Disa for the "Age/Sex by ART Status" disaggree	aggregate descriptions & definitions section gate.		
Reporting level:	Facility			
Reporting frequency:	Semi-Annually			
How to use:	This indicator documents the TB screening of were diagnosed and started on TB therapy. The from screening to testing and can be used to activities. The denominator can be generated by counting the counting to the testing and can be used to be activities.	he disaggregates demonstrate the cascade dentify gaps and challenges in TB diagnostic		
	ART is started. For PLHIV new to HIV care, th started on anti-TB therapy before they initiate recommendations). Regardless of when they and initiation of TB therapy should be included who started ART at any time during the report Further information on how to use and collect following guidelines: "Latent Tuberculosis Infefor Programmatic Management."	the number of ART patients screened for TB anti-TB therapy during the reporting period. Ers as well as additional data collection sters or forms, TB specimen registers, TB collection systems) that may contain relevant ecimen testing results). Programs should e this information. Everally collected in patient charts but may also derated data source. Everapy might not happen at the same time that lose who are diagnosed with TB are usually ART (e.g., 2-8 weeks as per current occur relative to ART initiation, TB screening d for all patients who were currently on ART or ing period. These data is provided by WHO in the ction: Updated and Consolidated Guidelines		
How to review for data quality:	Only one disaggregation type is used for age (Numerator ≥ subtotal of each of the disaggreg			
How to calculate annual total:	TX_TB Denominator is a snapshot indicator (i. intended to capture a clinical event (screening Denominator should be compared to TX_CUR TX_TB Numerator, if analyzed on its own, couperiods to conclude the number of ART patienthe fiscal year.), and not unique patients. This is why TX_TB RR, another snapshot indicator. Note that the lid be summed across semiannual time		

Disaggregations:		Numerator Disaggregations:
	Disaggregate Groups	Disaggregates
	ART Status (Current/New on ART) by Age/Sex [Required]	 Number of patients starting TB treatment who newly started ART during the reporting period: <15 F/M, 15+ F/M, Unknown Age F/M Number of patients starting TB treatment who were already on ART prior to the start of the reporting period: <15 F/M, 15+ F/M, Unknown Age F/M
		Denominator Disaggregations:
	Disaggregate Groups	Disaggregates
	Start of ART by Screen Result by Age/Sex [Required]	 New on ART/Screen Positive: <15 F/M, 15+ F/M, Unknown Age F/M New on ART/Screen Negative: <15 F/M, 15+ F/M, Unknown Age F/M Previously on ART/Screen Positive: <15 F/M, 15+ F/M, Unknown Age F/M Previously on ART/Screen Negative: <15 F/M, 15+ F/M, Unknown Age F/M
	Specimen Sent [Required]	Number of ART patients who had a specimen sent for bacteriologic diagnosis of active TB disease.
	Diagnostic Test (Disaggregation of Specimen Sent) [Required]	 GeneXpert MTB/RIF assay (with or without other testing) Smear microscopy only Additional test other than GeneXpert
	Positive Result Returned [Required]	Number of ART patients who had a positive result returned for bacteriologic diagnosis of active TB disease.
Disaggregate descriptions & definitions:	 Age/Sex by ART Status: Number of patients starting TB treatment who newly started ART during the reporting period: These individuals initiated TPT within 6 months of being enrolled on ART; data to be submitted by the following disaggregates: <15F/M, 15+F/M Unknown Age F/M Number of patients starting TB treatment who were already on ART prior to the start of the reporting period: These individuals initiated TPT at least 6 months (or longer) after being enrolled on ART; data to be submitted by the following disaggregates: <15F/M, 15+F/M, Unknown Age F/M 	
	reporting period and who speriod. • Age/Sex/New on ART/Screin the reporting period and period. • Age/Sex/Previously on AR prior to the reporting period. • Age/Sex/Previously on AR Age/Sex/Previously on AR	reen Result: een Positive: The number of patients who started ART in the screened with least one positive symptom during the reporting een Negative: The number of ART patients who started ART who had all negative symptom screens during the reporting ext/Screen Positive: The number of patients who were on ART d and who had at least one positive symptom screen during ext/Screen Negative: The number of ART patients who were ng period and who had all negative symptom screens during
PEPFAR-support	Standard definition of DSD an	d TA-SDI used.
definition:	provision of critical re-occurrin therapy and diagnostic/screen Workers for HIV clinic services	g costs or commodities (such as ARVs, TB preventive ing tests) or funding of salaries or provision of Health Care s. Staff responsible for maintaining patient records in both HIV this category however staff responsible for fulfilling reporting are not included.



2222222222

VIRAL SUPPRESSION INDICATORS





Description:	Percentage of ART patients with a suppressed documented in the medical or laboratory record the past 12 months	rds/laboratory information systems (LIS) within
Numerator:	Number of ART patients with suppressed VL results (<1,000 copies/ml) documented in the medical or laboratory records/LIS within the past 12 months	 If there is more than one VL result for a patient during the past 12 months, report the most recent result. Only patients who have been on ART for at least 3 months should be considered.
Denominator:	Number of ART patients with a VL result documented in the medical or laboratory records/LIS within the past 12 months.	Only patients who have been on ART for at least 3 months should be considered.
Indicator changes (MER 2.0 v2.4 to v2.5):	Added language in the "How to Use" secti pregnant women.	on on the estimation of viral load coverage for
Reporting level:	Facility	
Reporting frequency:	Quarterly	
How to use:	VL SUPPRESSION OUTCOMES: This indicator monitors the proportion of docur pediatric ART patients who have been on ART national guidelines) with a suppressed result (to monitor individual and overall programmatic suppression. This indicator will provide data of the past 12 months and the percentage who we test. VL TESTING COVERAGE: Comparison of the denominator for this indicate months earlier (i.e., two quarters prior) can be supported by PEPFAR. For example, a compart denominator for TX_PVLS and FY19 Q3 TX_C and included in TX_CURR in FY19 Q4 and FY In calculating this estimate, it is important to experted for TX_PVLS. VL testing coverage for comparing the TX_PVLS denominator "Pregnational quarters of PMTCT_ART "Already on ART" distinctly described by PMTCT_ART "New on ART" and Analyzing both VL testing coverage and suppressed implementing mechanisms is essential for	If for at least 3 months (or according to <a>(<a>(<a>(<a>(<a>(<a>(<a>(<a>(<a>(<a>(
How to collect:	Real-time review of VL results should trigger a patients who are not suppressed (i.e., VL ≥100 This indicator should be collected from clinical records), where possible, to ensure de-duplical inform patient care. Ideally, data for this indical medical records system (EMR) to minimize data are informing patient care. If data collection from the collected from paper-based registers or repatient registers do not contain all the required be reviewed.	100). I sources (e.g., electronic or paper patient ated patient counting and receipt of results to ator should be collected from an electronic ata collection errors and ensure that results om an EMR is not possible, indicator data may ports that reflect the VL results. If standard

If a clinical source does not exist or does not contain the desired information, data may be extracted from an electronic laboratory information system (LIS). VL results from an LIS must be linked to back to the individual patients and their record at sites.

NOTE: If patient-linked VL results from LIS is used for reporting, it is incumbent that the implementing partner ensure this information is transcribed into the patient record for timely VL results utilization/patient management.

The data source used for reporting on this indicator should be specified and data reported should be de-duplicated and used to inform patient care at sites. If the LIS is used, please explain why clinical sources could not be used to report on this indicator in the narrative (see guiding narrative question section below).

VL results should be reported for patients who have been on ART for at least 3 months (or according to national guidelines). It is important to ensure that the data sources used to collect and aggregate data are updated to be able to report VL results data for patients who have been on ART for at least 3 months.

Beginning in FY19, this indicator moved from annual to quarterly collection. The reporting period still covers a 12-month period and may include data from the previous fiscal year (see visual below). For example, when reporting data in FY20 Q1, country teams will be required to report data for FY19 Q2+ FY19 Q3+FY19 Q4+ FY20 Q1.

TV DV/IC Domenting		FY 2019			FY:	2020	
TX_PVLS Reporting Timeframe	FY19 Q2	FY19 Q3	FY19 Q4	FY20 Q1	FY20 Q2	FY20 Q3	FY20 Q4
Timerranie	Jan Feb Mar	Apr May Jun	July Aug Sep	Oct Nov Dec	Jan Feb Mar	Apr May Jun	Jul Aug Sep
FY20 Q1 Reporting		FY20 Q1: 12 Months Reportir					
FY20 Q2 Reporting		FY20 Q2: 12 Ma		onths Reporting			
FY20 Q3 Reporting				FY20 Q3 12 Months Reporting			
FY20 Q4 Reporting					FY20 Q4: 12 M	onths Reporting	

Both only VL tests with recorded results and VL results that are linked back to patients should be included in the numerator and denominator of this indicator. This indicator should be reported for all PEPFAR-supported treatment sites (i.e., from all reporting TX_CURR). VL monitoring result utilization should be promoted for individual patient, site, and program use. If a PEPFAR-supported treatment site (i.e., a site that has reported TX_CURR) has not collected any samples for VL testing, "0" should be entered for both the numerator and denominator.

Where more than one result is available for the reporting period, the most recent result should be reported. Programs should describe the method(s) of data collection and the results de-duplication methodology utilized in their narratives.

Key Populations (KPs):

Both KP-specific and clinical partners should complete these KP disaggregations, but only if safe to maintain these files and to report. Reporting of the key population disaggregation should be consistent with what is described under the KP_PREV "How to review for data quality" section on mutual exclusivity of an individual who falls under multiple KP categories (e.g., FSW who injects drugs). In such instances, the individual should only be reported in ONE KP disaggregation category with which this person is most identified. See Appendix A to support the identification of key populations at service delivery.

The first priority of data collection and reporting of treatment among key populations must be to **do no harm**. These data must be managed confidentially to ensure the identities of individuals are protected and to prevent further stigma and discrimination of key populations.

How to review for data quality:

- Denominator ≥ Numerator: The number of VL results from adults and children on ART
 must be greater than or equal to the number of VL results from adult and pediatric ART
 patients with a VL <1,000 copies/ml.
- Numerator ≥ subtotal of each disaggregation: The total number of VL results from adult and pediatric ART patients with a VL <1,000 copies/ml should be greater than or equal

	status, and test indication)): TX_CURR should be greater than or equal to the number		
How to calculate annual total:	This is a snapshot indicator. Results are cumulative at each reporting period.			
Disaggregations:	Numerator Disaggregations:			
	Disaggregate Groups	Disaggregates		
	Indication by Age/Sex [Required]	 Routine by: <1 F/M, 1-4 F/M, 5-9 F/M, 10-14 F/M, 15-19 F/M, 20-24 F/M, 25-29 F/M, 30-34 F/M, 35-39 F/M, 40-44 F/M, 45-49 F/M, 50+ F/M, Unknown Age F/M Targeted by: <1 F/M, 1-4 F/M, 5-9 F/M, 10-14 F/M, 15-19 F/M, 20-24 F/M, 25-29 F/M, 30-34 F/M, 35-39 F/M, 40-44 F/M, 45-49 F/M, 50+ F/M, Unknown Age F/M 		
	Indication by Pregnant/Breastfeeding [Required]	 Routine by: Pregnant or Breastfeeding Targeted by: Pregnant or Breastfeeding 		
	Indication by Key Population Type [Required]	 Routine by: People who inject drugs (PWID); Men who have sex with men (MSM); Transgender people (TG); Female sex workers (FSW); or People in prison and other closed settings Targeted by: People who inject drugs (PWID); Men who have sex with men (MSM); Transgender people (TG); Female sex workers (FSW); or People in prison and other closed settings 		
	Denominator Disaggregations:			
I				
	Disaggregate Groups	Disaggregates		
	Disaggregate Groups Indication by Age/Sex [Required]	 Disaggregates Routine by: <1 F/M, 1-4 F/M, 5-9 F/M, 10-14 F/M, 15-19 F/M, 20-24 F/M, 25-29 F/M, 30-34 F/M, 35-39 F/M, 40-44 F/M, 45-49 F/M, 50+ F/M, Unknown Age F/M Targeted by: <1 F/M, 1-4 F/M, 5-9 F/M, 10-14 F/M, 15-19 F/M, 20-24 F/M, 25-29 F/M, 30-34 F/M, 35-39 F/M, 40-44 F/M, 45-49 F/M, 50+ F/M, Unknown Age F/M 		
	Indication by Age/Sex [Required] Indication by Pregnant/Breastfeeding [Required]	 Routine by: <1 F/M, 1-4 F/M, 5-9 F/M, 10-14 F/M, 15-19 F/M, 20-24 F/M, 25-29 F/M, 30-34 F/M, 35-39 F/M, 40-44 F/M, 45-49 F/M, 50+ F/M, Unknown Age F/M Targeted by: <1 F/M, 1-4 F/M, 5-9 F/M, 10-14 F/M, 15-19 F/M, 20-24 F/M, 25-29 F/M, 30-34 F/M, 35-39 F/M, 40-44 F/M, 45-49 F/M, 50+ F/M, Unknown Age F/M Routine by: Pregnant or Breastfeeding Targeted by: Pregnant or Breastfeeding 		
	Indication by Age/Sex [Required] Indication by Pregnant/Breastfeeding	 Routine by: <1 F/M, 1-4 F/M, 5-9 F/M, 10-14 F/M, 15-19 F/M, 20-24 F/M, 25-29 F/M, 30-34 F/M, 35-39 F/M, 40-44 F/M, 45-49 F/M, 50+ F/M, Unknown Age F/M Targeted by: <1 F/M, 1-4 F/M, 5-9 F/M, 10-14 F/M, 15-19 F/M, 20-24 F/M, 25-29 F/M, 30-34 F/M, 35-39 F/M, 40-44 F/M, 45-49 F/M, 50+ F/M, Unknown Age F/M Routine by: Pregnant or Breastfeeding 		
Disaggregate descriptions & definitions:	Indication by Age/Sex [Required] Indication by Pregnant/Breastfeeding [Required] Indication by Key Population Type [Required] Indication Disaggregate Def • Routine: Refers to VL tests monitor virologic response National guidelines but sho ART) and includes follow-u • Targeted: refers to viral loa	 Routine by: <1 F/M, 1-4 F/M, 5-9 F/M, 10-14 F/M, 15-19 F/M, 20-24 F/M, 25-29 F/M, 30-34 F/M, 35-39 F/M, 40-44 F/M, 45-49 F/M, 50+ F/M, Unknown Age F/M Targeted by: <1 F/M, 1-4 F/M, 5-9 F/M, 10-14 F/M, 15-19 F/M, 20-24 F/M, 25-29 F/M, 30-34 F/M, 35-39 F/M, 40-44 F/M, 45-49 F/M, 50+ F/M, Unknown Age F/M Routine by: Pregnant or Breastfeeding Targeted by: Pregnant or Breastfeeding Routine by: People who inject drugs (PWID); Men who have sex with men (MSM); Transgender people (TG); Female sex workers (FSW); or People in prison and other closed settings Targeted by: People who inject drugs (PWID); Men who have sex with men (MSM); Transgender people (TG); Female sex workers (FSW); or People in prison and other closed settings 		

Provision of key staff or commodities for PLHIV on ART who receive VL monitoring includes: the provision of key staff and/or commodities can include ongoing procurement of critical commodities, such as ARVs, or funding for salaries of HCW who deliver VL monitoring services. Staff who are responsible for the completeness and quality of routine patient records (paper or electronic) can be counted here; however, staff who exclusively fulfill MOH and donor reporting requirements cannot be counted.

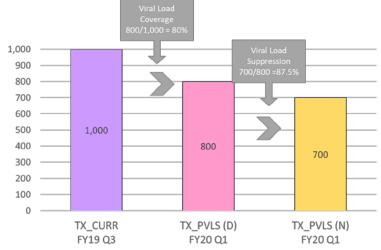
Ongoing support for PLHIV receiving ART VL monitoring improvement includes: clinical mentoring and supportive supervision of staff at HIV sites providing ART and VL monitoring services, support for quality improvement activities, patient tracking, enhanced adherence counseling system support, routine support of VL related M&E and reporting, VL related commodities consumption forecasting and supply management

Guiding narrative questions:

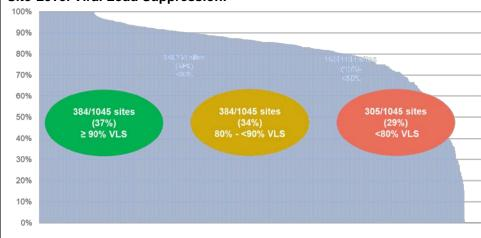
- 1. Briefly describe the VL testing algorithm used in country. Please ensure that the description includes any differences in the VL monitoring algorithm for different subpopulations (e.g., pregnant women, breastfeeding women, children etc.).
- 2. Specify and briefly describe the data sources used to report on this indicator (e.g., EMR, LIS, DHIS 2 etc.). If the LIS is used, please explain why clinical sources could not be used to report on this indicator.
- 3. What efforts are made to ensure individuals, not tests are being reported (e.g., processes of de-duplicating data to reflect unique individuals being tested and outcomes). Please describe the de-duplication methodology used, if applicable.
- 4. Describe the overall coverage of VL testing in the country, with any differences by region or age.
- 5. Describe any association of ART regimen type with TX_PVLS.

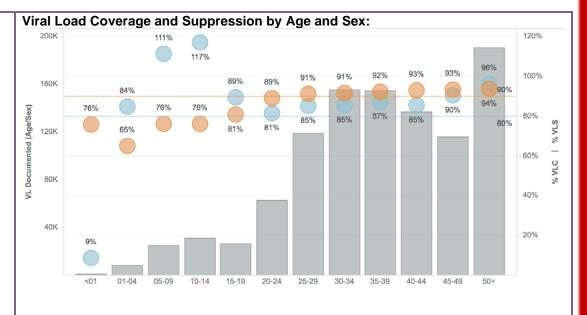
Data Visualization & Use Examples:

Viral Load Coverage and Suppression Cascade:

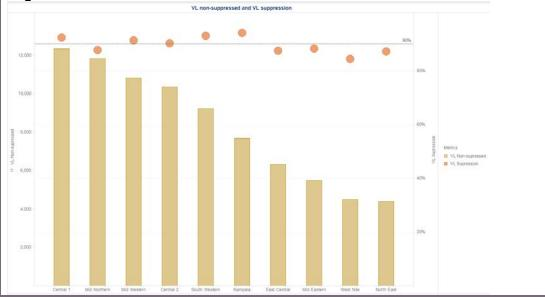


Site-Level Viral Load Suppression:





Number of Viral Load Non-Suppressed Clients and Viral Load Suppression Rate by Region:



2222222222

HEALTH SYSTEMS INDICATORS





EMR_SITE			
Description:	Number of PEPFAR-supported facilities that have an electronic medical record (EMR) system within the following service delivery areas: HIV Testing Services, Care & Treatment, Antenatal or Maternity Services, Early Infant Diagnosis or Under Five Clinic, or TB/HIV Services		
Numerator:	Number of PEPFAR-supported facilities that have an electronic medical record (EMR) system within the following service delivery points: HIV Testing Services, Care & Treatment, Antenatal or Maternity Services, Early Infant Diagnosis or Under Five Clinic, or TB/HIV Services	Answer recorded separately for each service delivery point (or area).	
Denominator:	N/A		
Indicator changes (MER 2.0 v2.4 to v2.5):	None		
Reporting level:	Facility by service delivery point (or area).		
Reporting frequency:	Annually		
How to use:	This indicator can be used as a cross-sectional indicator at Q4. It can be used to better understand PEPFAR's investments in Strategic information and to support a broader understanding of data quality challenges for other indicators. Timely access to up-to-date patient information plays a vital role in the provision of effective clinical care by health professionals. Diagnosis and treatment can be improved if health professionals have easy access to accurate and comprehensive medical records of patients.		
How to collect:	Definition of an Electronic Medical Record (EMR): An EMR is a longitudinal electronic record of an individual patient's health information that can assist health professionals with decision-making and treatment. Data found in a record may include patient demographics, past medical history, vital signs, examination and progress notes, medications, allergies, immunizations, laboratory test results, other test results. It can also support the collection of data for other uses such as quality management, public health disease surveillance and reporting. EMR can include real-time point-of-care data entry as well as retrospective data entry. An EMR is a digital version of a paper chart that contains key information in a patient's medical history from one service delivery point or site. The implementing partner should indicate whether the PEPFAR-supported service delivery		
	areas have implemented and are actively using an electronic medical record system to assist clinical service provision or patient/program monitoring and reporting. Specifically, for PEPFAR reporting a minimum of 6 months of retrospective data should be included in the EMR. (For example, an ART EMR set up in September 2018 to contain at least 6 months of retrospective data (current patients that have been enrolled on ART) could be counted in the reporting at FY18 APR.		
	Individual service delivery area/point EMR EMRs are typically for all health areas, but PE whether EMRs are available for the service delif a service delivery area is incorporated in a laincluded this indicator. If two or more service a should be included in this indicator. A site servithis indicator if the EMR is on site (i.e., server central server at a hub facility, that includes all catchment area. As long as the data for patien EMR system as one source.	PFAR is interested in better understanding elivery areas where PEPFAR focuses its work. arger integrated health EMR, then it should be areas are in an integrated EMR, both areas vice delivery area should be reported under and computer entry screen or there is a I data from all the "spokes" for that facility's	

	For example, if services are	integrated, for example EID service delivery is integrated into
	treatment services, then as long as EID data is captured in the treatment services EMR (or a separate EMR for EID is available within these services), then the EMR could be counted under both the treatment and EID service delivery areas.	
	Registries: Some sites maintain types of e-Registers (which might provide basic functionality like reporting, default tracing, etc.). However, if these e-Registers do not capture longitudinal clinical information, they should not be included in this indicator.	
How to review for data quality:	If a site does not report for a specific service delivery area (e.g., the site is not a PEPFAR-supported ART site reporting TX_CURR), then it should not be included as having an EMR in that service delivery area (e.g., EMR for C&T services – N/A should be selected in this case).	
How to calculate annual total:	N/A. Data is reported only on	ce annually at Q4.
Disaggregations:		Numerator Disaggregations:
	Disaggregate Groups	Disaggregates
	Service Delivery Area [Required]	 HIV Testing Services: (yes, no, N/A) Care & Treatment (includes Pediatric and Adolescent Care and Treatment Services: (yes, no, N/A) Antenatal and/or Maternity Services: (yes, no, N/A) Early Infant Diagnosis and/or Under Five Clinic (not Pediatric ART Services): (yes, no, N/A) TB/HIV Services: (yes, no, N/A)
		Denominator Disaggregations:
	Disaggregate Groups	Disaggregates
	N/A	N/A
Disaggregate descriptions & definitions:	 Service Delivery Area: HIV Testing services: includes counselling (pre-test information and post-test counselling); linkage to appropriate HIV services; and coordination with laboratory services to support quality assurance and the delivery of correct results. Treatment services: includes services where ART is initiated and monitored. Antenatal/maternity services: HIV Testing and treatment in an ANC and/or maternity setting EID services: HIV testing and care for infants of HIV positive women, often linked to <5 children services and/or maternity services, but can also be part of an ART clinic, but with its own EMR EID TB/HIV services: includes routine screening, diagnosis, treatment, and prevention of TB among PLWHA or routine HIV testing and counseling and appropriate referral in persons with TB 	
PEPFAR-support definition:	The PEPFAR support categories of DSD and TA-SDI do not apply to this indicator. To report results for this indicator, it is expected that PEPFAR provides support to the HIV service delivery area. PEPFAR did not have to support the development of the EMR in order for it to be counted. EMRs supported by other donors or Ministries of Health should be included in this indicator. It is highly recommended that service delivery areas that have functional EMRs use these both for patient management as well as reporting. Definitions: What is a PEPFAR supported site for the purpose of this indicator? "PEPFAR supported site" for the purpose of this indicator should include any facility in the PEPFAR master facility list in DATIM which also reported any programmatic target or result during the same reporting period. What is a PEPFAR-Supported Service Delivery area at a site for the purpose of this	
	indicator?	

	PEPFAR-supported facility-based service delivery area uses PEPFAR funds to provide HIV-related services at service delivery points within the facility. It offers one or more HIV-related services including but not limited to: HIV testing and counseling; prevention of mother-to-child transmission of HIV (PMTCT); anti-retroviral treatment (ART) and TB/HIV services. Examples include different HIV services within clinics, hospitals, health facilities and community-based organizations (government, private or NGO). These can also include fixed locations and/or mobile operations offering routine and/or regularly scheduled services.	
Guiding narrative questions:	1. In the narrative, implementing partners should describe the primary EMR(s) in use for each the service delivery areas within the sites they support. Indicate the platforms that these EMRS were created on and who the primary partner, developer, or donor is that is responsible for maintaining these EMRs at the sites.	

HRH_PRE		
Description:	Number of new health workers who graduated from a pre-service training institution or program as a result of PEPFAR-supported strengthening efforts, within the reporting period, by select cadre	
Numerator:	Number of new health workers who graduated from a pre-service training institution or program as a result of PEPFAR-supported strengthening efforts, within the reporting period, by select cadre	The numerator is the sum of new health workers from the host country who graduated from a pre-service training institution within the reporting period with full or partial PEPFAR support. Individuals may be in pre-service training over a number of years but can be counted as graduated when they have completed their program. Graduates do not need to attend a formal ceremony – completing the program and receiving documentation is sufficient.
Denominator:	N/A	
Indicator changes (MER 2.0 v2.4 to v2.5):	None	
Reporting level:	Above-Site	
Reporting frequency:	Annually	
How to use:	It is widely acknowledged that the lack of trained health workers is a major barrier to scaling up health services. The lack of a sufficient workforce in countries presents a serious challenge to every area of health. The data will tell us the number of new health workers who are available to enter the health workforce each year as a result of PEPFAR support.	
How to collect:	Training under this indicator is defined as "pre-service" training – the training of "new" health workers (see definition below). Training generally occurs prior to the individual entering the health workforce in his or her new position (with the exception of certain training that may occur on-the job but that prepares health workers to function as a new cadre or with an expanded scope of practice in the health system). A health worker who advances to a higher cadre (e.g., a clinical assistant who completes training to become a clinical officer) shall be counted as a "new" health worker for the purposes of this indicator. The HRH goal is to expand the number of workers in the workforce and increase access to care through the advancement of current workers to higher level cadres through additional training and education.	
	Pre-service training institutions are university-based or affiliated schools of medicine, nursing, public health, social work, laboratory science, pharmacy, and other health-related fields. Non-professional or paraprofessional training would be any accredited and nationally recognized pre-service program that is a requirement for this cadre's entry into the workforce.	
	"In-service" and "continuing education" training should not be included in the count for this indicator but continue to be encouraged. These types of training may be captured by other indicators within program areas (e.g., supply chain).	
	In order to count, the duration of training mus example, community health workers who rece counted here. The training duration may be a time to arrive at six months.	
	A pre-service training program must be nation national and international standards. The propositives, a course curriculum, expected knows by participants, as well as documented minim	gram must also have specific learning by by by learning specific learning by l

duration and intensity of training will vary by cadre; however, all training programs should have at a minimum the criteria listed above.

Individuals may be in training over many reporting periods; however, only participants who have successfully completed their training should be counted.

Successful completion of training may be documented by diploma, certificate or other evidence of completion of the program and subsequent eligibility to enter service.

Individuals not meeting these documented requirements should not be counted in this indicator.

"Health workers" refers to individuals involved in safeguarding and contributing to the prevention, promotion and protection of the health of the population (both professional and auxiliary-professionals). The categories below describe the different types of health workers to be considered under this indicator. This is not an exhaustive list of all health workers and position titles may vary from country to country. For the purposes of this indicator, health workers may include the following but is not limited to:

- Clinical professionals, including doctors, nurses, midwives, laboratory scientists, pharmacists, medical technologists, and psychologists. They usually have a tertiary education and most countries have a formal method of certifying their qualifications.
- Clinical officers, medical and nursing assistants, lab and pharmacy technicians, auxiliary nurses, auxiliary midwives, T&C counselors. They should have completed a diploma or certificate program according to a standardized or accredited curriculum and support or substitute for university-trained professionals.
- Workers in a health ministry, hospital and facility administrators, human resource managers, monitoring and evaluation advisors, epidemiologists and other professional staff critical to health service delivery and program support.
- Social service workers including social workers, child and youth development workers, social welfare assistants.

PEPFAR support includes funding in the areas of curriculum development, teacher training and support, tuition/scholarships, infrastructure, materials/equipment, and practica/internships. For example, full or partial support of student tuition or scholarships, teacher salaries, and expansion/refurbishment of pre-service training facilities could all count under this indicator depending on the investment.

Data sources: MOH Human Resource Information Systems (HRIS), pre-service training institutions, Ministry of Education, Public Service, and/or private sector HRIS, Ministry of Social Welfare HRIS, professional boards and councils, alumni or graduate networks.

How to review for data quality:

N/A

How to calculate annual total:

N/A. Data is reported only once annually at Q4.

Disaggregations:	Numerator Disaggregations:	
	Disaggregate Groups	Disaggregates
	By Cadre: [Required]	 Doctors Nurses Midwives Social Service Workers Laboratory Professionals Other

	Denominator Disaggregations:	
	Disaggregate Groups	Disaggregates
	N/A	N/A
Disaggregate descriptions & definitions:	As a service delivery area indicator, the PEPFAR support categories of DSD and TA-SDI do not apply. To report results for this indicator, it is expected that PEPFAR provides support for this activity as defined below. New health worker graduates of pre-service training institution or program will be counted as PEPFAR supported when PEPFAR is supporting the training of new health worker graduates, including: • Tuition and fees - At least 50% of the students' tuition and fees were or will be provided	
	 by PEPFAR for at least six months of their education Curriculum development - The students received or will receive training where PEPFAR curriculum development was essential to qualify them for their trained role 	
	Infrastructure - The students received or will receive six months or more of education at an institution that could not have supported their education without PEPFAR-supported infrastructure improvements (classrooms, dormitories, utilities)	
	 Faculty support - The students received or will receive six months of more of education at an institution that could not have supported their education without one or more faculty members present and qualified due to PEPFAR support Practica / internship support - The students would not have received or will not receive adequate practica or internship training without PEPFAR support (including transportation to or sufficient resources at the practicum facility) 	
		le students would not have received or will not receive ls or equipment (including books and supplies) provided by
	PEPFAR educational prog students received or will re	grams (for non-university-based training institutions) - The eceive their education in a PEPFAR-funded, non-university-for one or more courses without which they would not or the intended role
PEPFAR-support definition:	No additional requirements needed outside of the standard definition.	
Guiding narrative questions:	certification/accreditation (nature of education (university, professional school), types of (e.g., RN, LPN, ADN, BSN, NP, PA). now training is leading to employment and service gap filling IV epidemic control.

LAB_PTC	QI	
Description:	Number of PEPFAR-supported laboratory-based testing and/or Point-of-Care Testing (POCT) sites engaged in continuous quality Improvement (CQI) and proficiency testing (PT) activities.	
Numerator:	 Number of PEPFAR-supported laboratory-based testing and/or Point-of-Care Testing sites engaged in CQI activities. Number of PEPFAR-supported laboratory-based testing and/or Point-of-Care Testing sites engaged in PT activities. Number of specimens received for testing at all PEPFAR-supported laboratory-based testing and/or Point-of-Care Testing sites within a testing category. 	The numerator is generated by counting the number of PEPFAR-supported laboratory-based testing and point-of-care testing sites for each testing category by their level of engagement in CQI and PT activities; and the number of specimens received for testing at laboratory-based testing and point-of-care testing sites within each testing category.
Denominator:	N/A	
Indicator changes (MER 2.0 v2.4 to v2.5):	None	
Reporting level:	Facility	
Reporting frequency:	Annually	
How to use:	·	

specimens received may also be used to monitor the capacity of testing sites and scaleup efforts over time.

• Assessing the Clinic-Lab Interface: The number of specimens received for testing may be used in conjunction with other indicators to monitor the clinic-lab interface.

How to collect:

Which facilities are counted?

Collect data for the LAB_PTCQI indicator, both laboratory and POCT, at facilities with PEPFAR-supported laboratories or POCT sites. A PEPFAR-supported laboratory or testing site is defined as a facility that receives direct service delivery (DSD) or technical assistance for service delivery improvement (TA-SDI) from PEPFAR, is the recipient of specimens from PEPFAR-supported clinics, and/or receives proficiency testing panels via PEPFAR support. See definitions for 'laboratory' and 'POCT site' below.

How many laboratory-based testing sites are in the facility?

A facility may have one laboratory-based testing site (e.g., HIV Viral Load laboratory-based testing site), multiple laboratory-based testing sites with different testing categories (e.g., HIV Serology/Diagnostic and HIV Viral Load laboratory-based testing sites), and/or multiple laboratory-based testing sites with the same testing category (e.g., Two HIV Viral Load laboratory-based testing sites - each under a distinct entity/department within the facility).

How many POCT sites are in the facility?

A facility may have one POCT site (e.g., HIV Rapid Test POCT site), multiple POCT sites with different testing categories (e.g., HIV Rapid Test POCT site and CD4 POCT site), and/or multiple POCT sites with the same testing category (e.g., Two HIV Serology/Diagnostic test POCT sites – one associated with the PMTCT program and the other associated with the TB program).

Where can data for this indicator be found?

Data on engagement in CQI and PT can be obtained from program records of PEPFAR-funded partners. Additionally, laboratory-based testing and POCT site-level documentation can be used to assess CQI engagement and PT results. Data on the number of specimens received for testing can be obtained from specimen registers/log books and/or laboratory information systems (LIS).

How are data interpreted and reported (Laboratory-Based Testing)?

Identify the level of engagement in CQI activities for each laboratory-based testing site by choosing one of the following:

- Performs this test but does not participate in CQI (see definition of 'CQI participation' below).
- Performs this test and participates in CQI but has not been externally audited (see definition of 'external audit' below).
- Performs this test, participates in CQI, and has been externally audited, but does not meet full accreditation standards (see definition of 'accreditation' below).
- Performs this test, participates in CQI, has been externally audited, and is fully accredited.

Identify the level of engagement in PT activities for each laboratory-based testing site by choosing one of the following:

- Performs this test but does not participate in PT (see definition of 'PT participation' below).
- Performs this test, participates in PT, but did not pass the last round (see definition of 'passing PT' below).
- Performs this test, participates in PT, and passed the last round.

Sum the number of specimens received for testing at all laboratory-based testing sites within a testing category. See definition for 'specimens received for testing'.

How are data interpreted and reported (Point-of-Care Testing)?

Identify the level of engagement in CQI activities for each POCT site by choosing one of the following:

- Performs this test but does not participate in CQI.
- Performs this test and participates in CQI but has not been externally audited.
- Performs this test, participates in CQI, has been externally audited, and achieved a score of 0-1 (≤ 59%).
- Performs this test, participates in CQI, has been externally audited, and achieved a score of 2-3 (60%-89%).
- Performs this test, participates in CQI, has been externally audited, and achieved a score of 4-certified (≥ 90%).

Identify the level of engagement in PT activities for each POCT site by choosing one of the following:

- Performs this test but does not participate in PT (see definition of 'PT participation' below).
- Performs this test, participates in PT, but did not pass the last round (see definition of 'passing PT' below).
- Performs this test, participates in PT, and passed the last round.

Sum the number of specimens received for testing at all POCT sites within a testing category. See definition for 'specimens received for testing'.

DEFINITIONS (LABORATORY-BASED TESTING SITES):

Laboratory:

- A. Having dedicated physical laboratory infrastructure
- B. Having dedicated trained laboratory professionals performing testing
- C. Conducting laboratory testing in one or more of the following areas:
 - Diagnosis of HIV infection with rapid test kits, EIA, WB or other molecular methods
 - b. Infant Virologic Testing / Early Infant Diagnosis (IVT/EID)
 - c. HIV viral load
 - d. TB diagnostics: Xpert, AFB, or culture
 - e. CD4 testing
 - f. Rapid Test for Recent Infection

Note: If a point-of-care assay (such as a rapid diagnostic test or Pima CD4) is performed at a laboratory-based testing site, as defined above, data should be reported in the laboratory portion of the indicator LAB_PTCQI indicator.

Laboratory-based testing site:

A point within a facility (with a PEPFAR-supported laboratory) that performs one of the tests defined in the testing categories within a laboratory.

Blood centers/banks:

Perform any service involved in blood donor recruitment, blood and plasma collection, testing, processing, storage, and distribution of blood and blood products. Stand-alone blood center/banks conducting testing such as screening and/or cross-matching are considered laboratories for this indicator.

CQI Participation:

CQI activities implement, improve, or maintain a Quality Management System (QMS). A functioning QMS is essential to provide accurate and reliable results with safety, efficiency, monitoring, and accountability throughout the testing process.

A laboratory-based testing site is counted as participating in CQI if they are engaged in activities within the testing category that are supported by a locally, nationally, regionally or internationally recognized CQI or accreditation preparedness program.

Examples of recognized programs:

- A. Strengthening Laboratory Management Towards Accreditation (SLMTA)
- B. Other established programs that utilize an auditing process such as WHO AFRO Stepwise Laboratory Quality Improvement Process Towards accreditation (SLIPTA)

- stepwise processes or CDC/PAHO Caribbean Laboratory Quality Management System Stepwise Improvement Process towards Accreditation (CDC/PAHO LQMS-SIP).
- C. Locally-recognized basic laboratory quality management system programs
- D. Locally-recognized laboratory mentorship programs
- E. Participation in laboratory accreditation programs based on recognized laboratory standards such as African Society for Blood Transfusion (AfSBT), College of American Pathologists (CAP), or International Organization for Standardization (ISO).

External Audit:

Refers to a documented assessment conducted by a qualified external auditor. External audits can either be those for accreditation or those to assess readiness for accreditation such as WHO AFRO Stepwise Laboratory Quality Improvement Process Towards Accreditation (SLIPTA) and CDC/PAHO Caribbean Laboratory Quality Management System Stepwise Improvement Process towards Accreditation (CDC/PAHO LQMS-SIP). Internal assessments and audits, including those conducted as part of a training program curriculum; do not count towards this indicator.

Accreditation:

Refers to accreditation by a national, regional or internationally recognized accreditation body, such as College of American Pathologists (CAP), International Organization for Standardization (ISO) accreditation programs, regional accreditation bodies such as the South African National Accreditation System (SANAS), African Society for Blood Transfusion (AfSBT), or other approved accreditation organizations. A laboratory-based testing site is assessed by a standardized set of criteria defined by an acceptable national, regional, or international organization. Accreditation certificates are a formal recognition that a laboratory is competent to perform clinical testing. Laboratory-based testing site accreditation status must be current.

PT Participation:

Defined as enrollment/participation in a local, national, regional, and/or international external quality assurance or proficiency testing program at any time during the reporting period.

Passing PT:

A laboratory-based testing site is counted as passing PT if the last scheduled and completed PT panel was received within the reporting period and was scored as acceptable, successful, or satisfactory by the PT provider. Be aware that scoring systems between PT providers and across test categories may differ. All testing sites that are enrolled in PT should receive a score from the PT provider for each round of PT that is distributed, regardless of whether or not the site reported results.

Specimen received for testing:

A specimen is received for testing if its arrival at the laboratory-based testing site was recorded in a register/log book and/or LIS within the reporting timeframe. A specimen received for testing may or may not have been tested/analyzed.

DEFINITIONS (POINT-OF-CARE TESTING SITES):

POCT site:

- A. The site performs testing near or at the place of interaction with the patient/client.
- B. The site performs testing in an environment which does not have a formal laboratory infrastructure.
- C. Testing at the POCT site is performed by healthcare workers who may not be laboratorians.
- D. Conducting POCT in one or more of the following areas:
 - a. HIV rapid test
 - b. Infant Virologic Testing / Early Infant Diagnosis (IVT/EID)
 - c. HIV viral load
 - d. TB diagnostics: Xpert or AFB
 - e. CD4 testing
 - f. Rapid Test for Recent Infection

Notes: Sites conducting HIV rapid testing are considered POCT unless the testing is conducted in a laboratory (see definition of laboratory) by laboratorians. A laboratory-based

testing site and POCT site may both be present at a facility. If a point-of-care assay (such as an HIV rapid test or Pima CD4) is performed at a laboratory-based testing site, CQI and PT data should be reported in the laboratory portion of the indicator (LAB_PTCQI (Laboratory)). LAB_PTCQI reporting only applies to facility-based testing. Data on CQI engagement, PT participation, or the number of specimens received for HIV rapid testing (or other POCT) that is conducted outside of a designated health facility (e.g., at a community-level service delivery point) should not be reported for LAB_PTCQI.

CQI Participation:

A POCT site is counted as participating in CQI if they are engaged in activities within the defined test category that are supported by a locally, nationally, regionally or internationally recognized CQI or certification preparedness program.

Examples of POCT CQI programs:

- A. Rapid Testing Continuous Quality Improvement (RT-CQI)
- B. Other established programs that utilize WHO/CDC Stepwise Process for Improving the Quality of HIV rapid testing (SPI-RT) or the WHO/CDC Stepwise process for Improving the Quality of HIV-Related Point-of-Care-Testing (SPI-POCT) Checklists to audit the POCT sites.
- C. Locally-recognized basic quality management system programs
- D. Locally-recognized laboratory mentorship programs

External Audit or Certification:

Refers to a documented assessment conducted by a qualified external auditor. These audits include those for national POCT site certification or for a stepwise quality improvement approaches such as the WHO/CDC Stepwise Process for Improving the Quality of HIV rapid testing (SPI-RT) or the WHO/CDC Stepwise process for Improving the Quality of HIV-Related Point-of-Care-Testing (SPI-POCT) Checklists. Internal assessments and audits, including those conducted as part of a training program curriculum; do not count towards this indicator.

PT Participation:

Defined as enrollment/participation in a local, national, regional, and/or international external quality assurance or proficiency testing program within the reporting period.

Passing PT:

A POCT site is counted as passing PT if the last scheduled and completed PT panel was received within the reporting period and scored as acceptable, successful, or satisfactory by the PT provider (see 'Passing PT' under laboratory testing for more information). For HIV rapid testing, if multiple testers at a POCT site participate in the same round of PT, >90% of testers must receive a passing PT score of 100% for the POCT site to be reported as passing PT. If the HIV rapid testing PT program provides one PT panel for the site (as opposed to one PT panel for each tester), the POCT site must have a PT score of 100% to be reported as passing PT.

Specimen received for testing:

serology/diagnostic testing,

A specimen is received for testing if its arrival at the POCT site was recorded in a register/log book and/or LIS within the reporting timeframe. A specimen received for testing may or may not have been tested/analyzed.

How to review for data quality:

The total numerator is automatically summed across the CQI and PT data elements for each laboratory-based testing category. This sum should equal the total number of laboratory-based testing and/or POCT sites for in each testing category at the facility and should be the same between the CQI and PT sections.

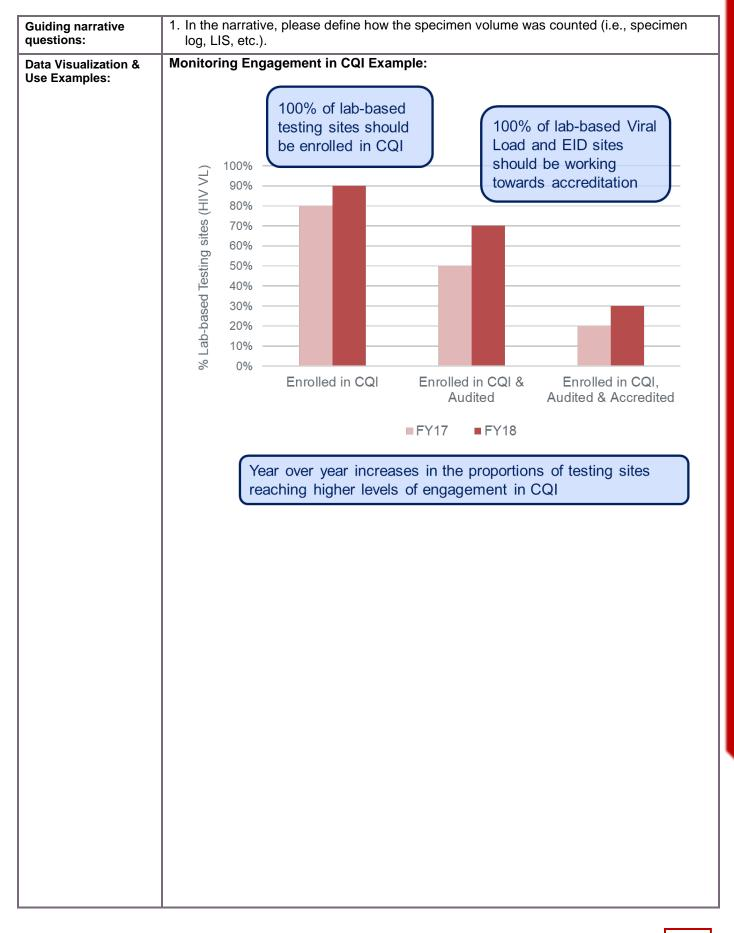
but have not been externally audited or accredited?

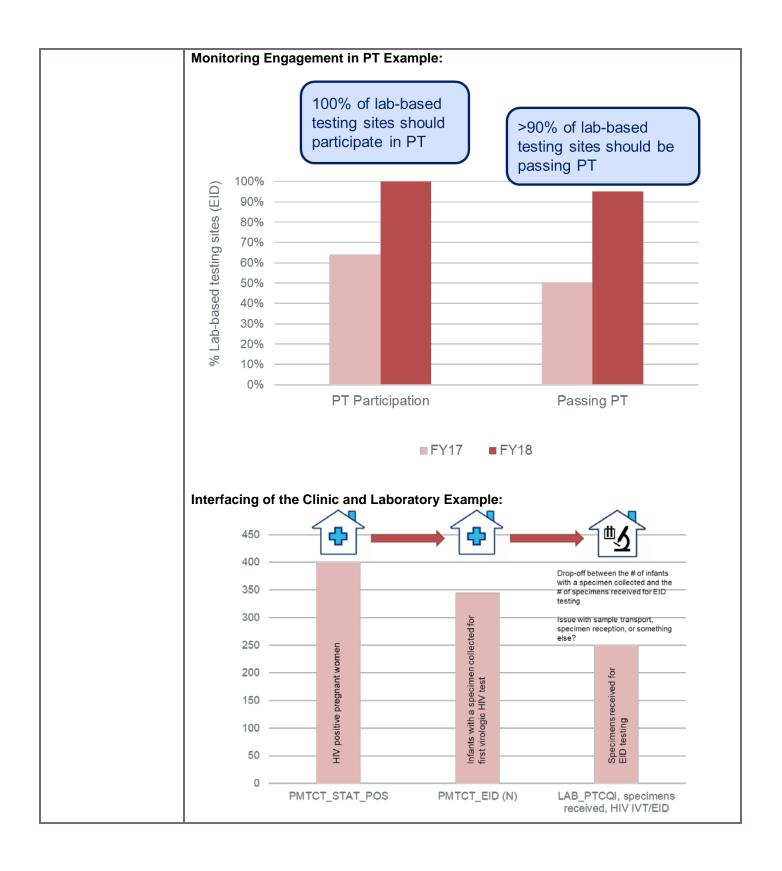
How to calculate annual total:

N/A. Data is reported only once annually at Q4.

Disaggregations: Disaggregate Groups CQI at laboratory-based testing sites by test category: HIV Numerator Disaggregations: Disaggregates 1. How many sites perform this test but do not participate in CQI? 2. How many sites perform this test and participate in CQI,

	HIV IVT/EID, HIV Viral Load, TB Xpert, TB AFB, TB Culture, CD4, Rapid Test for Recent Infection) [Required] CQI at point-of-care-based testing sites by test category: HIV serology/diagnostic testing, HIV IVT/EID, HIV Viral Load, TB Xpert, TB AFB, TB Culture, CD4, Rapid Test for Recent Infection) [Required] PT at laboratory-based testing sites by test category: HIV serology/diagnostic testing, HIV IVT/EID, HIV Viral Load, TB Xpert, TB AFB, TB Culture, CD4, Rapid Test for	 How many sites perform this test, participate in CQI, have been externally audited, but do not meet full accreditation standards? How many sites perform this test, participate in CQI, have been externally audited & are fully Accredited? How many POCT sites perform this test but do not participate in CQI? How many POCT sites perform this test and participate in CQI, but have not been externally audited or certified? How many POCT sites perform this test, participate in CQI, and have been externally audited & achieved a score of 0-1 (≤ 59%)? How many POCT sites perform this test, participate in CQI, have been externally audited & achieved a score of 2-3 (60%-89%)? How many POCT sites perform this test, participate in CQI, have been externally audited & achieved a score of 4-certified (≥ 90%)? How many sites performed this test but do not participate in PT? How many sites perform this test and participate in PT, but did not pass last round? How many sites perform this test, participate in PT and passed last round?
	Recent Infection) [Required] PT at point-of-care-based testing sites by test category: HIV serology/diagnostic testing, HIV IVT/EID, HIV Viral Load, TB Xpert, TB AFB, TB Culture, CD4, Rapid Test for Recent Infection)	How many POCT sites performed this test but do not participate in PT? How many POCT sites perform this test and participate in PT, but did not pass last round? How many POCT sites perform this test, participate in PT and passed last round?
	[Required] Testing Volume (By laboratory vs. point-of-care testing and test category: HIV serology/diagnostic testing, HIV IVT/EID, HIV Viral Load, TB Xpert, TB AFB, TB Culture, CD4, Rapid Test for Recent Infection) [Required]	Number of specimens received for testing at all PEPFAR-supported laboratory-based testing sites within a testing category
		Denominator Disaggregations:
	Disaggregate Groups N/A	Disaggregates N/A
Diaggragata		
Disaggregate descriptions & definitions:	 For both CQI and PT disaggregate groups, testing category disaggregations are only applicable if specific test category is performed by the laboratory. The most recent PT panel with a score must be satisfactory/acceptable/successful to be counted as a passing score. 	
PEPFAR-support definition:	Standard definition of DSD and TA-SDI used.	

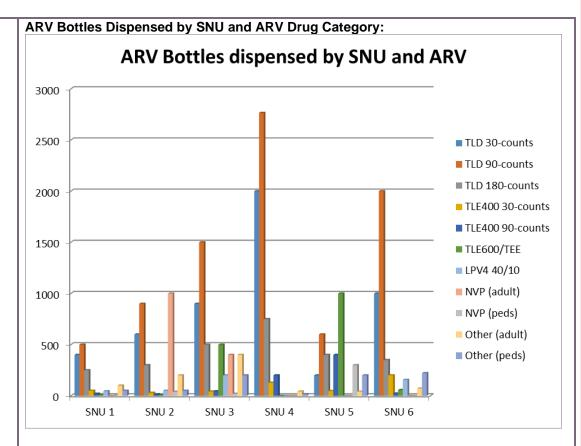




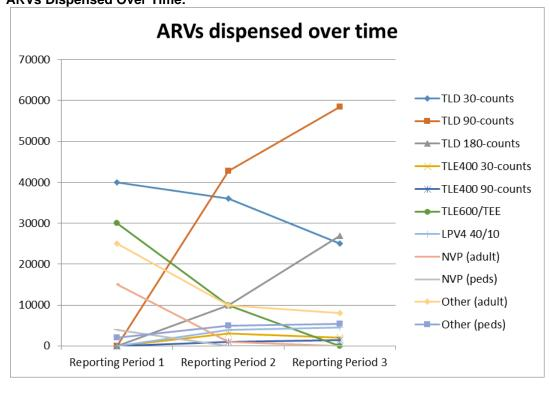
SC_ARVDI	SP	
Description:	The number of adult and pediatric ARV bottles (units) dispensed by ARV drug category at the end of the reporting period	
Numerator:	Number of ARV bottles (units) dispensed within the reporting period by ARV drug category Number of bottles of ARVs by category dispensed to patients	
Denominator:	N/A	
Indicator changes (MER 2.0 v2.4 to v2.5):	None	
Reporting level:	Facility	
Reporting frequency:	Semi-Annually	
How to use:	This indicator measures the number of ARV bottles of several types of ARVs dispensed from a facility. These data should be used to help understand uptake, transition and maintenance of patients to optimized ARV regimens, as well as the phasing out of non-optimal regimens. By reviewing trends over time by each ARV category, programs should monitor coverage of DTG-based regimens relative to other regimens down to the implementing partner and facility level. In addition, data from this indicator should prompt action to investigate any specific sites dispensing regimens which may not be supported by the WHO Standard Treatment Guidelines (STGs).	
How to collect:	action to investigate any specific sites dispensing regimens which may not be supported by	

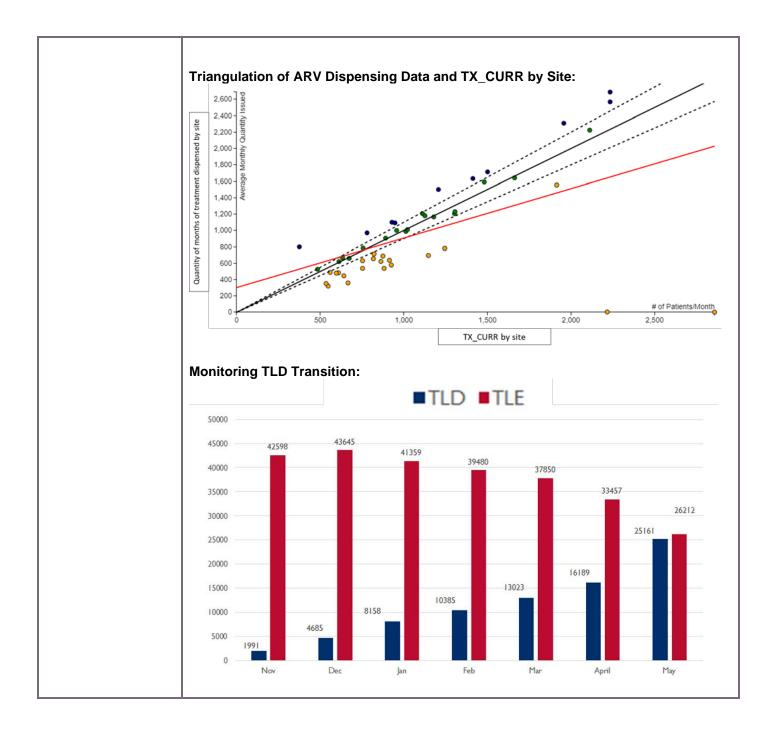
How to review for data quality: How to calculate annual total:	include the following in the narrative: (1) rationale for the data discrepancy and (2) which months are included in the data reported. If an OU does not support any of the ARV drug categories in the disaggregates list, enter zero for each ARV category and provide an explanation in the narrative. Do not include any PrEP commodities in this indicator reporting. At each facility: ensure that the number of drugs dispensed is not greater than the stock issued to the site. Sum results across reporting periods. This indicator represents the number of ARV bottles dispensed during each reporting period. At Q2, report the total number of bottles dispensed in the first six months of the fiscal year (i.e., Q1 and Q2). At Q4, report the total number of bottles dispensed in the last six months of the fiscal year (i.e., Q3, and Q4).		
Disaggregations:	Numerator Disaggregations: Disaggregate Groups Disaggregates		
	Drug Categories [Required] • TLD 30-count bottles • TLD 180-count bottles • TLE/400 30-count bottles • TLE/400 90-count bottles • TLE 600/TEE bottles • LPV/r 40/10 (pediatrics) bottles • NVP (Adult) bottles • NVP (Pediatric) bottles • Other (Adult) bottles • Other (Pediatric) bottles		
	Denominator Disaggregations:		
	Disaggregate Groups Disaggregates N/A N/A		
Disaggregate descriptions & definitions:	For Drug categories: • "Other" categories includes medications like Abacavir or Lopinavir/Ritonavir (stronger than 40/10). These are expected to be a much smaller proportion of the total than Tenofovir-based regimens		
PEPFAR-support definition:	Nonstandard definition of DSD and TA-SDI: All facilities that report on TX_CURR (whether DSD or TA_SDI) are required to report on this indicator. Reporting is required regardless of which entity (PEPFAR, Global Fund, host country, etc.) supports the procurement of drugs for the facility.		
Guiding narrative questions:	 What data source(s) are used for this indicator? Specify whether the quantities reported are those which are dispensed to the patients (preferred) or issued to the facilities from a distribution center. Describe data on ARV dispensation data are reported through the system and how orders are calculated? Is the system managed through an 'informed push'? Is it a pull system? Is ARV dispensation data reported actual or is it an average/calculated/estimated? If an LMIS is available, how often do facilities report into the LMIS (e.g., monthly, quarterly)? How does SC_ARVDISP compare to TX_CURR? What is the ratio between the two? How do the quantities associated with 90 and 180 count bottles align with multi-month dispensation data? If more frequent dispensation data are available (monthly or quarterly LMIS data, for example), especially data from the SC-FACT reporting system (as was recommended in the COP guidance), utilize that to further explain the data reported. 		

Data Visualization & Use Examples:









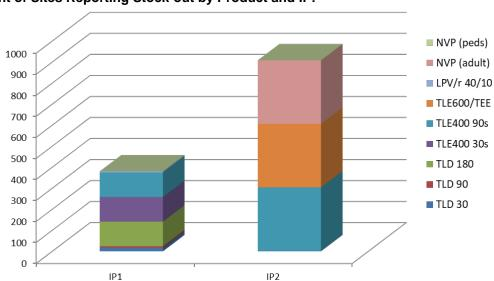
SC_CURR			
Description:	The current number of ARV drug units (bottles) at the end of the reporting period by ARV drug category		
Numerator:	The number of ARV drug units (bottles) at the end of the reporting period by ARV drug category		
Denominator:	N/A	N/A	
Indicator changes (MER 2.0 v2.4 to v2.5):	None		
Reporting level:	PEPFAR-supported facilities as well as intermediate or central warehouses and/or locations where ARVs are held in inventory)		
Reporting frequency:	Semi-Annually		
How to use:	This indicator measures the number of ARV drug units available at the time of reporting. This can serve as an indication of the current stock levels at PEPFAR-supported facilities. The indicator is designed to provide insight into the 'on-the-shelf' availability of crucial products, required for HIV treatment. Data from this indicator may be coupled with SC_ARVDISP to determine how long the quantity of stock will last based on past ARV dispensation records. Similarly, data from this indicator can be used with forecasting data to illustrate that either sufficient stock are		
	Data from SC_CURR can be used in many ways, such as: (1) to justify a change in the supply plan (i.e., if one ARV drug category is overstocked while another is understocked), (2) to illustrate if a ARV drug category is not being dispensed as anticipated, (3) to determine if an ARV drug category is overstocked, (4) to determine where ARVs may be overstocked, (5) to identify bottlenecks or sites where stock is available and, when coupled with SC_ARVDISP, not dispensed. Data can also be used to examine the relationship between facilities dispensing to patients and sites providing ARVs to dispensing sites (i.e., warehouses) to determine if quantities held at any site are reasonable.		
How to collect:	This indicator should be collected from facility dispensing registers or stock records, reported at the site level, based on data available to the facility-based implementing partner, but could include host government-supported Warehouse or Logistics Management Information System(s) (LMIS) as well. Operational Units (OUs) should work with IPs supporting facilities and/or the supply chain IPs to access facility dispensing registers or the LMIS to consolidate dispensing data by site and ARV category for reporting. Data should be reported, as indicated, in the categories below: TLD 30-count bottles TLD 90-count bottles TLE/400 30-count bottles TLE/400 30-count bottles TLE/400 90-count bottles TLE/401 (pediatric) bottles TLE 600/TEE bottles LPV/r 40/10 (pediatric) bottles NVP (adult) bottles NVP (pediatric), (not including NVP 10) bottles Other (adult) bottles Other (pediatric) bottles		
	This indicator should be used to describe any unable to extend their treatment coverage due should utilize monthly data on each ARV drug	e to supply constraints. In addition, programs	

	FACT).	data are collected for donor organization and collaboration (such as the PPMR-HIV or SC-FACT). • If any OU does not support one of the drugs in the disaggregate list, report zero and	
	note it in your narrative.		
	Do not include PrEP commodities in this indicator.		
How to review for data quality:	N/A		
How to calculate annual total:	This is a snapshot indicator measuring the number of units of ARV drugs currently available at the end of reporting period.		
Disaggregations:	Numerator Disaggregations:		
	Disaggregate Groups	Disaggregates	
	Drug Categories [Required]	 TLD 30-count bottles TLD 90-count bottles TLD 180-count bottles TLE/400 30-count bottles TLE/400 90-count bottles TLE 600/TEE bottles LPV/r 40/10 (pediatric) bottles NVP (adult) bottles NVP (pediatric) bottles Other (adult) bottles Other (pediatric) bottles 	
		Denominator Disaggregations:	
	Disaggregate Groups	Disaggregates	
	N/A	N/A	
Disaggregate descriptions & definitions:	The "Other" categories include medications like single molecule Abacavir or Lopinavir/Ritonavir (stronger than 40/10) which are expected to be a much smaller proportion of the total than Tenofovir-based regimens.		
PEPFAR-support definition:	Nonstandard definition of DSD and TA-SDI: All facilities that report on TX_CURR (whether DSD or TA_SDI) are required to report on this indicator. Reporting is required regardless of which entity (PEPFAR, Global Fund, host country, etc.) supports the procurement of drugs for the site. All warehouses that supply drugs to PEPFAR-supported sites are required to report on this indicator.		
Guiding narrative questions:	 What data source(s) are used to report on this indicator? Specify whether the data source is: the LMIS, Forecasting software or database, the central medical stores warehouse information system, the PPMR-HIV (Procurement Planning and Monitoring Report for HIV), and/or another source. Report when the quantification was done and if the forecast or supply plan have been updated recently, if so, provide a date and whether or not the data from SC_CURR informed that action. Describe the drug distribution period (e.g., monthly, bi-monthly, etc.)? If the SC_CURR data plus an outside forecast or quantification demonstrates that a stock out will occur for any medication at the central or intermediate levels, please describe why and what is being done to mitigate that stock out or if it was planned, i.e., a product no longer recommended in the standard treatment guidelines. If the data shows waste, please describe why and what is being done to mitigate this event as well as any plans for environmentally safe destruction. Likewise, if funding is unavailable for destruction, please describe that. 		

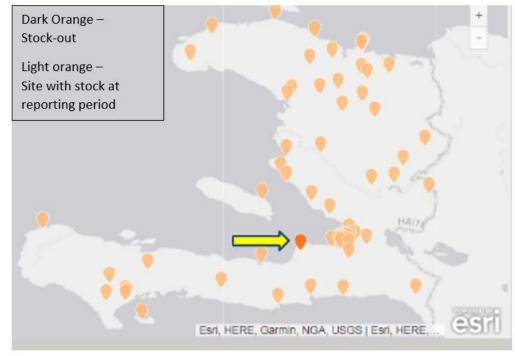
- 6. Are stock-outs a problem at the time of report? Use the data to determine why the stock-out occurred. If data outside SC_CURR and SC_ARVDISP are used to determine why the stock-out occurred, please describe that analysis and actions taken to mitigate.
- 7. During the reporting period, have stock-outs been a problem?
- 8. Use the data to show any anticipated gaps, needed shipments, under- or overstocks, or stock appropriate situations based on current and expected consumption/dispensed to patients.

Data Visualization & Use Examples:

Count of Sites Reporting Stock-out by Product and IP:



Sites with Stock-Outs vs. Stock:



2222222222

HOST COUNTRY INDICATORS



DIAGNOSE	D_NAT	
Description:	Percentage of people living with HIV who know their HIV status	
Numerator:	Number who know their HIV status	
Denominator:	Number of people living with HIV (PLHIV Estimate)	
Indicator changes (MER 2.0 v2.4 to v2.5):	None	
Reporting level:	National and Sub-national: Data should be entered for all SNUs, regardless of PEPFAR-funded support for these geographical areas; so that the total of the sub-national number should equal the total number of national number.	
Reporting frequency:	Annually	
How to use:	Diagnosed is the first 90 of the global targets. To ensure people living with HIV receive the care and treatment required to live healthy, productive lives, and to reduce the chance of transmitting HIV, it is critical that they know their status. In many countries, targeting testing and counselling at locations and populations with the highest HIV burden will be the most efficient way to reach people living with HIV and ensure they are aware of their status. This indicator captures the efficacy and coverage of HIV testing interventions. This indicator is harmonized with GAM indicator "People living with HIV who know their HIV status"	
How to collect:	There are multiple methods to estimate the number of people living with HIV who know their status. Case-based surveillance: In countries with well-functioning HIV reporting systems, the number of people diagnosed can be estimated from national case-based data. The number of deaths among PLHIV must be subtracted from the cumulative number diagnosed to calculate the number of people living with HIV who know their status. Survey-based reporting: Certain population-based surveys include questions about known HV status. Although this information may be subject to under-reporting bias, when combined with survey-related HIV testing it can provide an estimate of known status among survey respondents. Many population-based surveys include questions on HIV testing history. These questions can provide a range for the proportion of PLHIV with known status. The percentage of people living with HIV in the survey who have been tested in the past 12 months and received the results provides the upper range of known status (there will be a small proportion equal to the annual incidence rate – less than 2% in most cases – of people who might have converted in the 12 months after being tested). The percentage of people living with HIV in the survey who have ever been tested and received the results provides the lower range of known status. When using survey-based methods, note that: Household surveys are often restricted to respondents of reproductive age (15–49), and so may not be representative of people living with HIV <15	
	years and >49 years. Because household surveys are typically only done every five years, data from non-recent surveys may not reflect current levels of testing coverage.	
Disaggregations:	Numerator Disaggregations:	
	Disaggregate Groups Disaggregates	
	Age/Sex [Required] Sex-Only • <15 F/M, 15+ F/M • Female	
	[Conditional, if age/sex reporting is not possible] • Male	

	Denominator Disaggregations:	
	Disaggregate Groups Disaggregates	
	PLHIV Estimates	Denominator is not collected as part of indicator, but rather is submitted in DATIM during COP planning [PLHIV estimates submitted in the PEPFAR Implementation and Planning Attributes].
Data entered by:	This data should be entered in DATIM by the USG country team.	
Guiding narrative questions:	Describe how the number of individuals diagnosed was calculated or estimated.	

TX_CURR_	NAT	
Description:	Percentage of people living with HIV receiving antiretroviral therapy	
Numerator:	Number of PLHIV on ART at the end of the reporting period	
Denominator:	Number of people living with HIV (PLHIV Estimate)	
Indicator changes (MER 2.0 v2.4 to v2.5):	Changed language of LTFU to patient-centered language of interruption in treatment (IIT).	
Reporting level:	National and Sub-national: Data should be entered for all SNUs, regardless of PEPFAR-funded support for these geographical areas; so that the total of the sub-national number should equal the total number of national number.	
Reporting frequency:	Annually	
How to use:	ART coverage is the second 90 of the global target, and an important step in ending the AIDS epidemic. Antiretroviral therapy has been shown to reduce HIV-related morbidity and mortality among those living with HIV, and onward HIV transmission. Studies have also shown that early initiation, regardless of an individual's CD4 cell count, can enhance treatment benefits and save lives, and WHO currently recommends treatment for all. The percentage of adults and children receiving antiretroviral therapy among all adults and children living with HIV provides a benchmark for monitoring global targets over time and comparing progress across countries. It is one of the 10 global indicators in WHO's 2015 Consolidated strategic information guidelines for HIV in the health sector.	
	This indicator is harmonized with GAM indicator "People living with HIV on antiretroviral therapy." It is imperative that country teams use the host country indicator narrative to describe what definition of interruption in treatment/loss to follow-up is being used for TX_CURR reporting. Does the host country result assume an IIT/LTFU definition of <28 days or <90 days?	
How to collect:	This indicator measures the progress towards providing antiretroviral therapy to all people living with HIV. The data source for this indicator is ART program monitoring tools, such as ART patient registers, pharmacy dispensing records, and summary reporting forms. The number of adults and children receiving treatment can be obtained through data from facility- based antiretroviral therapy registers or drug supply management systems. Data should be collected continuously and aggregated on a monthly or quarterly basis to obtain subnational and national totals. The most recent full year of data should be used for annual reporting. Data should be collected from health facility recording and reporting forms, program data, health information system. This indicator can be generated by counting the number of adults and children receiving antiretroviral therapy at the end of the reporting period. This value should equal the number of adults and children who have ever started antiretroviral therapy minus those not currently on treatment prior to the end of the reporting period. This will exclude those who died, stopped treatment or were experienced interruption in treat during the year. Some people pick up several months of antiretroviral medicines (ARVs) at one visit, which could cover the last months of the reporting period. Efforts should be made to include these people in the numerator as receiving antiretrovirals even if they do not attend the clinic in the last month of the reporting period. When disaggregating the numerator by age, people receiving antiretroviral therapy should be reported in the relevant age category based on their age at the end of the reporting year. HIV- positive pregnant women who are on antiretroviral therapy should be included in the	

	People receiving antiretroviral therapy in the private and public sectors should be included where data are available.	
Disaggregations:		Numerator Disaggregations:
	Disaggregate Groups	Disaggregates
	Age/Sex (Fine) [Required, if possible]	• <1 F/M, 1-4 F/M, 5-9 F/M, 10-14 F/M, 15-19 F/M, 20-24 F/M, 25-29 F/M, 30-34 F/M, 35-39 F/M, 40-44 F/M, 45-49 F/M, 50+ F/M
	Age/Sex (Coarse) [Conditional, if finer is not possible]	• <15 F/M, 15+ F/M
	Sex-Only [Conditional, if both fine age/sex and coarse age/sex are not possible]	Female Male
	Denominator Disaggregations:	
	Disaggregate Groups	Disaggregates
	PLHIV Estimates	Denominator is not collected as part of indicator, but rather is submitted in DATIM during COP planning [PLHIV estimates submitted in the PEPFAR Implementation and
		Planning Attributes].
Data entered by:	This data should be entered in	Planning Attributes]. n DATIM by the USG country team.
Data entered by: Guiding narrative questions:	Does the host country TX <90 days? Describe the d and subnational levels to Outline any work that the figures are accurate (i.e.,	CURR result assume an IIT/LTFU definition of <28 days or ata systems and methods of aggregation used at the national report treatment data. host country government has done to ensure that the reported data quality assessments, results adjustment, etc.).

VL_SUPPR	RESSION_NAT	
Description:	Percentage of people living with HIV who have suppressed viral loads at the end of the reporting period	
Numerator:	Number of people living with HIV and on ART [in the reporting period] who have a suppressed viral load (<1000 copies/mL)	
Denominator:	Number of people living with HIV (PLHIV Estimate)	
Indicator changes (MER 2.0 v2.4 to v2.5):	None	
Reporting level:	National and Sub-national: Data should be entered for all SNUs, regardless of PEPFAR-funded support for these geographical areas; so that the total of the sub-national number should equal the total number of national number.	
Reporting frequency:	Annually	
How to use:	Viral suppression is the third and last 90 of the global target, and the ultimate goal of the HIV treatment cascade. Patients on ART who achieve and maintain viral suppression minimize their risk of disease progression and HIV transmission. Viral suppression is a critical quality of service quality; unsuppressed viral load can be indicative of suboptimal treatment adherence and can lead to the development and spread of drug resistance. This indicator is harmonized with GAM indicator "People living with HIV who have suppressed viral loads."	
How to collect:	The numerator can be generated by counting the number of adults and children receiving antiretroviral therapy who have a suppressed viral load at the end of the reporting period. Count the patient if, during the reporting months, viral load has been recorded and is <1000 copies/ml. For countries with other thresholds (e.g., undetectable <50 copies/ml or <400 copies/ml), preliminary evidence from several studies suggests the proportion of those with 50 copies/ml or above and less than 1000 copies/ml is small, so no adjustment is required. The testing threshold value should be reported in the narrative for countries with thresholds other than <1000 copies/ml. Viral-load testing should be routine rather than targeted (e.g., when treatment failure is suspected). If multiple viral-load tests are done annually for a person, only the last routine test result should be reported. Results from targeted viral loads should not be reported. If viral-load testing coverage is less than 75% of those receiving antiretroviral therapy in the reporting year, results should be interpreted with caution. Tools for measuring viral load may vary across countries. Routine viral-load suppression tests from clinical and program data should be reported where available. In countries where such data are not available, results from HIV population-based surveys or drug-resistance surveys based on a random sample of people on antiretroviral therapy may be reported. Countries should report the source of the numerator and denominator data, and data from both sources should be reported if available, although clinical and program data are preferred. If results from a survey are used, that should be included when reporting. Where clinical and program data are available from routine monitoring systems, results will be recorded in patient files or in a laboratory system. Data should be de-duplicated where patients receive multiple viral-load tests in a year. If an HIV population-based or drug-resistance survey is used in place of routine program m	

Disaggregations:		Numerator Disaggregations:
	Disaggregate Groups	Disaggregates
	Age/Sex (Fine) [Required, if possible]	• <1 F/M, 1-4 F/M, 5-9 F/M, 10-14 F/M, 15-19 F/M, 20-24 F/M, 25-29 F/M, 30-34 F/M, 35-39 F/M, 40-44 F/M, 45-49 F/M, 50+ F/M
	Age/Sex (Coarse) [Conditional, if finer is not possible]	• <15 F/M, 15+ F/M
	Sex-Only [Conditional, if both fine age/sex and coarse age/sex are not possible]	Female Male
	I	Denominator Disaggregations:
	Disaggregate Groups	Disaggregates
	PLHIV Estimates	Denominator is not collected as part of indicator, but rather is submitted in DATIM during COP planning [PLHIV estimates submitted in the PEPFAR Implementation and Planning Attributes].
Data entered by:	This data should be entered in DATIM by the USG country team.	
Guiding narrative questions:	 Describe the data systems and methods of aggregation used at the national and subnational levels to report treatment data. Outline any work that the host country government has done to ensure that the reported 	
figures are accurate (i.e., data quality assessments, results adjustment, etc 3. Discuss progress towards aligning host-country age/sex disaggregations to five-year age and sex bands? 4. For targets, please describe the host country target setting process.		data quality assessments, results adjustment, etc.). aligning host-country age/sex disaggregations to standard ds?

PMTCT_ST	AT_NAT	
Description:	Percentage of pregnant women with known HIV status	
Numerator:	Number of pregnant women attending antenatal clinics (ANC) and/or had a facility-based delivery and were tested for HIV during pregnancy, or already knew they were HIV positive	
Denominator:	Number of pregnant women who attended ANC or had a facility-based delivery in the past 12 months	
Indicator changes (MER 2.0 v2.4 to v2.5):	None	
Reporting level:	National and Sub-national: Data should be entered for all SNUs, regardless of PEPFAR-funded support for these geographical areas; so that the total of the sub-national number should equal the total number of national number.	
Reporting frequency:	Annually	
How to use:	The risk of mother-to-child transmission (MTCT) can be significantly reduced by providing ARVs to the mother during pregnancy, delivery and (if applicable) breastfeeding. This indicator provides information on coverage of the first step in the prevention of mother-to-child transmission (PMTCT) cascade. High coverage enables early initiation of care and treatment for HIV-positive mothers. The total number of identified HIV-positive women provides the facility-specific number of pregnant women with HIV to start a facility-based PMTCT cascade. This indicator is harmonized wit GAM indicator "Percentage of pregnant women with known HIV status."	
How to collect:	For the numerator and denominator: The data source is ANC, PMTCT and L&D program monitoring tools, such as patient registers and summary reporting forms. Numerator: Count all women who were enrolled in ANC during the 12-month reporting period whose HIV status is known positive, or who received an HIV test result (positive or negative) during ANC. Reconcile with all women in the L&D register who whose date of delivery was in the 12 months reporting period and whose HIV status at L&D was known positive, or who received an HIV test result (positive or negative) at ANC or L&D to avoid double counting. The numerator is a composite of the following two data components: 1. The number of women with known (positive) HIV infection attending ANC for a new pregnancy over the last reporting period 2. The number of women attending ANC, L&D who were tested for HIV and received results The numerator can be summed from categories a-d below: a. Number of pregnant women with unknown HIV status attending ANC who received an HIV test and result during the current pregnancy b. Pregnant women with known HIV infection attending ANC for a new pregnancy c. Number of pregnant women with unknown HIV status attending L&D who received an HIV test and result during their current pregnancy d. Women with unknown HIV status attending postpartum services within 72 hours of delivery who were tested for the first time in the current pregnancy and received results. A "status" is defined as a confirmed test result from a test during this pregnancy (either positive or negative) or already known HIV infection at antenatal clinic entry. An indeterminate test result should not be counted or reported as a part of this indicator. For the denominator: Count all women who were enrolled in ANC during the 12-month reporting period OR delivered at the facility (recorded in the L&D register), reconciling the latter with the former using the ANC No. to avoid double counting.	
	As per global guidance (see GARPR link above), it is expected that the national program can reconcile information collected from ANC with L&D records. However, in MER 2.0 the PEPFAR indicator for PMTCT_ART has been simplified to collect information only at	

Diagramantiana	antenatal care (ANC) sites to better align with 2016 WHO Consolidated ARV guidelines, reduce burden on data collection, and improve data quality. Therefore, in reporting this indicator PEPFAR operating units should 1) utilize the national system whether it is able avoid double counting or not and are not expected to collect or report this information through a separate system 2) if it this is not possible to report individuals from both ANC and L&D, please include an explanation in the narrative whether the data is from ANC, L&D and/or both. Pregnant women's HIV status should be counted only once per pregnancy. This may be difficult if national guidelines recommend testing a pregnant woman more than once during a pregnancy or if a woman seroconverts during her pregnancy and has multiple tests.		
Disaggregations:	Numerator Disaggregations:		
	Disaggregate Groups	Disaggregates	
	Disaggregated by Status [Required]	Known positivesNew positivesNew negatives	
	Denominator Disaggregations:		
	Disaggregate Groups Disaggregates		
	None	None	
Data entered by:	This data should be entered in DATIM by the USG country team.		
Guiding narrative questions:	 Narratives should include information on how national and subnational totals have been derived for both results and targets. Provide context for poor performance in PMTCT_STAT coverage (Numerator/Denominator = STAT coverage) by geographic area. Include any planned activities/remedial actions. 		

PMTCT_AF	RT_NAT	
Description:	Percentage of HIV-positive pregnant women who received antiretroviral medicine (ARV) during pregnancy to reduce the risk of mother-to-child transmission	
Numerator:	Number of HIV-positive pregnant women who delivered and received ARV to reduce the risk of mother-to- child transmission during pregnancy and delivery.	
Denominator:	Estimated number of HIV-pos	itive pregnant women
Indicator changes (MER 2.0 v2.4 to v2.5):	None	
Reporting level:		ta should be entered for all SNUs, regardless of PEPFAR- graphical areas; so that the total of the sub-national number of national number.
Reporting frequency:	Annually	
How to use:	The risk of mother-to-child transmission can be significantly reduced by providing ARVs for the mother during pregnancy and delivery, with antiretroviral prophylaxis for the infant, and antiretroviral medicines to the mother or child if breastfeeding, and the use of safe delivery practices and safer infant feeding. The data will be used to track progress towards global and national goals of eliminating mother-to-child transmission; to inform policy and strategic planning; for advocacy; and for leveraging resources for accelerated scale-up. It will help measure trends in coverage of antiretroviral prophylaxis and treatment, and when disaggregated by regimen type, will also assess progress in implementing more effective antiretroviral therapy regimens. As the indicator usually measures ARVs dispensed and not those consumed, it is not possible to determine adherence to the regimen in most cases. This indicator is harmonized with GAM indicator "Percentage of pregnant women living with	
How to collect:	HIV who received antiretroviral medicine to reduce the risk of MTCT of HIV." For the numerator: the source of this information is national program records aggregated from program monitoring tools, such as patient registers and summary reporting forms. The numerator can be generated by counting the number of HIV-positive pregnant women who received antiretrovirals to reduce MTCT in the reporting period, by regimen. For the denominator: Two methods can be used to estimate the denominator: an estimation model, such as Spectrum, using the output, number of pregnant women needing PMTCT; or, if Spectrum estimates are not available, by multiplying the number of women giving birth in the past 12 months (which can be obtained from estimates of the central statistics office, UN Population Division or pregnancy registration systems) by the most recent national estimate of HIV prevalence in pregnant women (which can be derived from HIV sentinel	
Disaggregations:	surveillance in ANC and appropriate adjustments related to coverage of ANC surveys). Numerator Disaggregations:	
	Disaggregate Groups Maternal Regimen Type [Required] • New on ART • Already on ART Denominator Disaggregations: Disaggregate Groups None None	
Data entered by:		
Data entered by: Guiding narrative questions:	 This data should be entered in DATIM by the USG country team. Narratives should include information on how national and subnational totals have been derived for both results and targets. Provide context for low PMTCT_ART coverage (PMTCT_ART_NAT / PMTCT_STAT_POS_NAT = ART coverage) by geographic area or partner/implementing mechanism, including any planned activities/remedial actions. 	

VMMC_CIF	RC_NAT		
Description:	Number of males circumcised	during the reporting period according to national standards	
Numerator:	Number of males circumcised during the reporting period according to national standards		
Denominator:	N/A		
Indicator changes (MER 2.0 v2.4 to v2.5):	None		
Reporting level:		ta should be entered for all SNUs, regardless of PEPFAR- raphical areas; so that the total of the sub-national number of national number.	
Reporting frequency:	Annually		
How to use:	There is compelling evidence that male circumcision provided by well-trained health professionals in properly equipped settings is safe and can reduce the risk of heterosexually acquired HIV infection in men by approximately 60%. WHO/UNAIDS recommendations emphasize that male circumcision should be considered an efficacious intervention for HIV prevention in countries and regions in which heterosexual activity plays a significant role in HIV transmission. This indicator is harmonized with GAM indicator "Number of male circumcisions performed according to national standards during the past 12 months." Males should be provided with circumcision as part of the VMMC for HIV prevention program and in accordance with the WHO/UNAIDS/Jhpiego Manual for Male Circumcision Under Local Anesthesia, or other WHO normative guidance (in the case of device-based VMMC), and per national standards by funded programs/sites in the reporting period meet		
	the definition for the numerator. Males who are provided with circumcision using a medical device by funded programs/sites in the reporting period also meet the definition for the		
How to collect:	numerator as long as the device used is recognized or pre- qualified by WHO. This indicator measures the progress in scaling up male circumcision services and should be calculated by counting male clients documented as having received VMMC within the reporting period from VMMC Registries or clients' medical records maintained by programs at Priority SNU level. Data should be collected from health facility recording and reporting forms, program data, health information system, or data maintained at Priority SNU level.		
Disaggregations:		Numerator Disaggregations:	
	Disaggregate Groups	Disaggregates	
	Age (Fine) [Required, if possible] Age (Coarse) [Conditional, if finer is not possible]	 <1, 1-4, 5-9, 10-14, 15-19, 20-24, 25-29, 30-34, 35-39, 40-44, 45-49, 50+ <15, 15-29, 30+ 	
	Denominator Disaggregations:		
	Disaggregate Groups	Disaggregates	
	N/A	N/A	
Data entered by:	This data should be entered in	DATIM by the USG country team.	
Guiding narrative questions:	 Narratives should include information on how national and subnational totals have been derived for both results and targets. What barriers are there to further scaling up VMMC services in the country? 		

Description:	TALCIRC_NAT Percentage of men ever circumcised		
Numerator:	Total number of men ever circ		
Denominator:			
Indicator changes	Total population of men in the	corresponding age category	
(MER 2.0 v2.4 to v2.5):	None		
Reporting level:		ata should be entered for all SNUs, regardless of PEPFAR- graphical areas; so that the total of the sub-national number of national number.	
Reporting frequency:	Annually		
How to use:	There is compelling evidence that male circumcision provided by well-trained health professionals in properly equipped settings is safe and can reduce the risk of heterosexually acquired HIV infection in men by approximately 60%. WHO/UNAIDS recommendations emphasize that male circumcision should be considered an efficacious intervention for HIV prevention in countries and regions in which heterosexual activity plays a significant role in HIV transmission. This indicator is harmonized with GAM indicator "Percentage of men 15–49 that are circumcised."		
How to collect:	Estimates derived from population-based surveys (Demographic and Health Survey, AIDS Indicator Survey, Multiple Indicator Cluster Surveys or other representative surveys); this indicator will help to determine male circumcision prevalence. The total number of men circumcised should include all men circumcised regardless if circumcised at birth, as part of the VMMC program or at any other time during their lifetime. The denominator for this indicator is the number of male populations estimates, disaggregated by age (<15, 15-29, 30+). This information is collected under the population estimates indicator in the IMPATTS (Implementation and Planning Attributes). A guide to indicators for male circumcision programs in the formal health care system. Geneva, World Health Organization/UNAIDS, 2009.		
Disaggregations:	http://whqlibdoc.who.int/publications/2009/9789241598262_eng.pdf Numerator Disaggregations:		
ougg.ogunons.	Disaggregate Groups Disaggregates		
	Age • <15, 15-29, 30+		
		। Denominator Disaggregations:	
	Disaggregate Groups Disaggregates		
	Male Population Estimates, Disaggregated by Age	See guidance for inputting population estimates into DATIM. Denominator is not collected as part of indicator, but rather is submitted in DATIM during COP planning [Population estimates submitted in the PEPFAR Implementation and Planning Attributes].	
Data entered by:	This data should be entered in	This data should be entered in DATIM by the USG country team.	
Guiding narrative questions:	Narratives should include information on how national and subnational totals have been derived for both results and targets.		

HRH_STAF	FF_NAT
Description:	Number of health workers who are working on any HIV-related activities (i.e., prevention, treatment and other HIV support) based out of PEPFAR-supported facility sites.
Numerator:	Number of health workers who are working on any HIV-related activities (i.e., prevention, treatment and other HIV support) based out of PEPFAR-supported facility sites.
Denominator:	N/A
Indicator changes (MER 2.0 v2.4 to v2.5):	None
Reporting level:	Report at all PEPFAR-supported site: This indicator is the number of occupied positions working on HIV based out of PEPFAR facility sites.
Reporting frequency:	Annually
How to use:	This indicator is the total number of staff working on HIV based out of PEPFAR facility sites. This includes staff engaged in community work, but who are supported and based out of a PEPFAR supported facility. This includes but is not limited to Community Health Workers (CHWs) engaged in outreach, ARV delivery, or working as Linkage Officers, Peer Navigators, or Adherence Group coordinators.
	This is NOT a cumulative total, but a one-time count undertaken during the final quarter. Only filled staff positions at respective facility should be counted. For this indicator, a "PEPFAR supported site" should include any facility site in the PEPFAR geographic organizational hierarchy list in DATIM, which also reported any site-level programmatic target or result during the same reporting period. Omit facilities which were previously supported by PEPFAR but were not assigned any targets nor reported any results for any program area during the same reporting period. Include all health care workers irrespective of whether any or all are receiving PEPFAR support. We do NOT need any workers reported at the community level for this indicator; workers supported by the government or other organizations, but not based out of a PEPFAR supported facility should not be reported.
	HIV/AIDS has placed significant demands on the already constrained health workforce in many low-income countries. The rapid scale-up of ART is placing additional demands on the health workforce.
	In the majority of PEPFAR countries, there are overall shortages of HRH, particularly in rural and remote areas, leading to insufficient numbers of health workers according to internationally recommended levels (2.3 doctors, nurses, midwives/1,000 population). Many countries experience HRH shortages and/or imbalances by population densities (e.g., HRH shortages in rural areas) that are not related to population health needs, including HIV epidemiology. Addressing density, distribution, and overall utilization of HRH is important in increasing access to HIV services.
	This indicator allows PEPFAR to analyze the availability of staff to provide HIV services at PEPFAR supported facilities. Data should be reviewed against site target achievement and investment. The first year of data collection will serve as an Integral benchmark for continued analysis.
	Teams can also look at this indicator in conjunction with data from the HRH Inventory that captures number of PEPFAR supported workers at PEPFAR-supported sites. This will allow PEPFAR to conduct analysis to determine if the number of PEPFAR-supported staff is appropriate vis-à-vis the number of other staff at the facility providing HIV services. There is no universal benchmark against which to measure these data and no ideal PEPFAR to non-PEPFAR ratio. However, over time we would hope to see a decrease in the number of PEPFAR-supported staff. As this happens countries should carefully monitor any changes total number of staff working in HIV service delivery at sites and quality of services.

How to collect:	A "PEPFAR supported site" for the purpose of this indicator includes any facility site in the PEPFAR master facility list in DATIM which also reported any programmatic target or result during the same reporting period. Report all HRH at those sites who are working in HIV-related activities, regardless of whether they are supported by PEPFAR or not. PEPFAR team should collect and report on this data during the last quarter of the year. Ideally this data would come from a MoH HRIS/HRID system, or a payroll system from a Ministry of Finance. Total number of health workers should be reported. Report HRH who are actively working on services or programs related to HIV at the time of data collection, not including staff who have resigned, absconded, are dismissed, are pending hiring, or are on extended leave (e.g., for graduate studies). Unfilled positions or vacancies should not be included. If possible, avoid collecting data across a period which spans across a major budgetary change or a health worker graduation and placement period.		
	a a garage and a grand and plants		
Disaggregations:	Numerator Disaggregations:		
	Disaggregate Groups	Disaggregates	
	By Cadre Category Type: [Required]	 Clinical Pharmacy Laboratory Management Social service Lay Other HCWs 	
	Denominator Disaggregations:		
	Disaggregate Groups Disaggregates		
	N/A	N/A	
Data entered by:	This data should be entered in	This data should be entered in DATIM by the USG country team.	
Guiding narrative questions:	For all categories of workers, including other, please provide description of specific cadres in the narrative when reporting.		

KP_MAT_N	NAT		
Description:	Percentage of people who inje	ect drugs (PWID) on medication assisted therapy	
Numerator:	Number of people who inject drugs (PWID) on medication assisted therapy		
Denominator:	Estimated number PWID		
Indicator changes (MER 2.0 v2.4 to v2.5):	None		
Reporting level:		ta should be entered for all SNUs, regardless of PEPFAR- raphical areas; so that the total of the sub-national number of national number.	
Reporting frequency:	Annually		
How to use:	Medication assisted therapy programs should be an access point for PWID and the program should refer and link to ARV treatment programs, PMTCT for female PWID and a range of other prevention services. It is important to know how many people are reached in order to monitor how well programs are reaching PWIDs with medication-assisted treatment. This information can be used to plan and make decisions on how well the PWID audience is being reached with medication-assisted treatment. If a small percentage of the intended audience is being reached, then it would be recommended that activities are adjusted to improve reach. If a large percentage		
	of the intended audience is being reached, then headquarters staff would want to take these lessons learned and disseminate them to other countries. The country can use the information to improve upon the quality of the program as well as scale-up successful models. This indicator is harmonized with GAM indicator "Percentage of people who inject drugs"		
	receiving opioid substitution therapy."		
How to collect:	The numerator is generated by counting the total number of individuals who have been on treatment for at least 6 months since initiation of medication-assisted treatment (e.g., using methadone or buprenorphine to treat drug dependency) at any point in time within the reporting period. The numerator should equal the number of adults who initiated and remain on medication-assisted treatment for at least 6 months prior to the end of the reporting period.		
Disaggregations:	Numerator Disaggregations:		
	Disaggregate Groups	Disaggregates	
	Sex		
	1	Denominator Disaggregations:	
	Disaggregate Groups	Disaggregates	
	Estimated number PWID	See guidance for inputting population estimates into DATIM.	
		Denominator is not collected as part of indicator, but rather is submitted in DATIM during COP planning [Population estimates submitted in the PEPFAR Implementation and Planning Attributes].	
Data entered by:		n DATIM by the USG country team.	
Guiding narrative questions:	 Narratives should include information on how national and subnational totals have been derived for results. Narratives should discuss the national policy environment and future plans for MAT at the national level. 		

22222222222

MONITORING SPECIAL INITIATIVES



DREAMS

Relevant DREAMS guidance and resources that can be found at the DREAMS Sharepoint Page include:

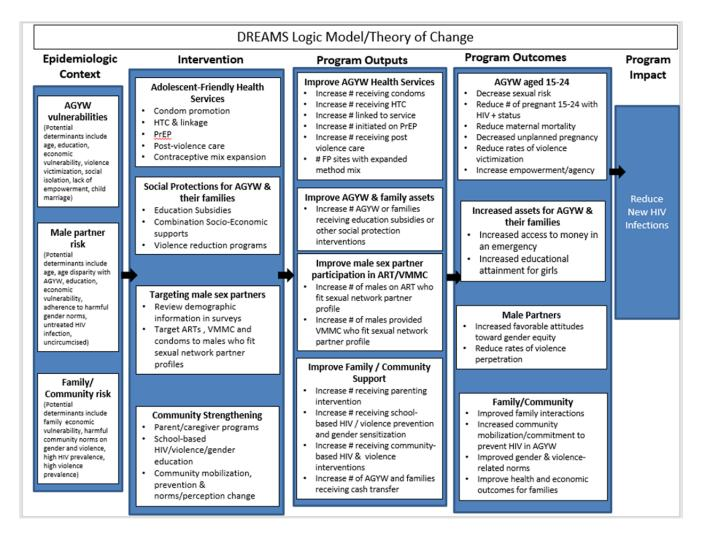
- Current DREAMS Guidance: details the rationale behind DREAMS and the interventions implemented as part of the DREAMS core package
- <u>DREAMS Program Completion and Saturation Document</u>: addresses when DREAMS as a package of comprehensive interventions can be considered complete at the individual level, and how OUs can document that DREAMS has saturated at the SNU level among all relevant age groups of AGYW
- AGYW_PREV Indicator Reference Sheet: details reporting guidance on the newest DREAMS indicator that monitors layering within DREAMS programs

The DREAMS Monitoring & Evaluation (M&E) Framework provides a conceptual model for the monitoring and evaluation of DREAMS implementation and outlines key questions and data sources. It is both a reference and resource for the fifteen DREAMS countries.

DREAMS M&E Framework			
	Key Questions	Data Sources	
MONITORING: How well are we implementing DREAMS?	 Are we reaching targets for DREAMS indicators? Are we reaching the most vulnerable AGYW? Is layering happening as intended for all AGYW receiving DREAMS services? Are programs being implemented evidence-based and of high quality? Are sex partners of AGYW being linked to VMMC, testing, and treatment services as needed? 	 PEPFAR MER indicators Semiannual AGYW_PREV & DREAMS narratives (submitted in DATIM) OU layering databases & custom indicators Population Council implementation science projects 	
EVALUATION: IS DREAMS making a difference?	 Is there a reduction in new diagnoses and/or infections among females 15-24 in DREAMS geographic locations? Are there changes in other outcomes important to the lives of AGYW (e.g. secondary school enrollment and completion, GBV, teen pregnancy)? Have layered DREAMS interventions mitigated vulnerability and led to improved health outcomes for AGYW? 	 Directly observed changes in incidence through special studies Modeling of new diagnoses in ANC settings Recency testing Survey data (PHIAs, IBBS, VACs, DHS, OVC essential surveys) Administrative data (e.g. school enrollment and matriculation, pregnancy rates) Evaluative assessment of socio-economic, behavioral and health outcomes among AGYW and young men (before, during, after DREAMS interventions) 	

Logic Model

As illustrated within the PEPFAR DREAMS Guidance, DREAMS follows a logic model that guides how programs are monitored and evaluated. The logic model lays out the epidemiologic and sociologic context that puts AGYW at higher risk of HIV infection, interventions proposed to address these contextual factors, expected outputs and outcomes of these interventions, and the overall projected impact of those interventions when implemented jointly. The logic model is purposely high level as it applies to all 15 DREAMS countries, but may be adapted to fit specific country plans, context, and M&E frameworks.



Reporting Requirements

To monitor and evaluate DREAMS programming and progress, 13 MER indicators are reviewed on a quarterly, semi-annual, and annual basis per PEPFAR MER v2.5 guidelines and are required for reporting by DREAMS countries. DREAMS programming should be taken into account when setting targets for all of the DREAMS-related indicators. It is essential that all implementing partners in DREAMS SNUs set targets with finer age/sex disaggregates. The table below details the specific disaggregates of each indicator that are used by HQ and field staff to monitor DREAMS programming. Results from these indicators are also used to inform evaluation of DREAMS programming and implementation.

DREAMS countries are also required to complete semi-annual narratives about AGYW_PREV and DREAMS implementation (both found in DATIM under AGYW_PREV). DREAMS countries are encouraged to monitor interventions progress using custom indicators for program components that do not have existing MER indicators (e.g. education support, contraceptive method mix, condom promotion and provision). AGYW_PREV is a semi-annual indicator introduced for reporting beginning in FY19. AGYW_PREV is a DREAMS-specific indicator meant to track layering within DREAMS, specifically the percentage of active DREAMS beneficiaries that have completed the DREAMS primary package of evidence-based services/interventions to ensure that they remain HIV-free. This indicator will require that all DREAMS countries have a system to track individual AGYW's receipt of DREAMS services including unique identifiers for all AGYW.

This indicator is entered at the community level by the USG team, not implementing partners, reflecting that successful implementation of layering involves multiple implementing partners over time. Please see the AGYW_PREV indicator reference sheet for detailed information on this indicator.

	DREAMS MER Indicators & Disaggregates	
Indicator	Required Disaggregates for DREAMS	Who should report?
AGYW_PREV	LAYERING/TIME in DREAMS by AGE/SEX	USG inputs into DATIM based on data
	Age/sex: Females 10-14, 15-19, 20-24, 25-29	from all DREAMS implementing partners
	<u>Layering</u> : # AGYW completed at least one DREAMS service; completed	
	full primary package; completed full primary package and additional	
	secondary service	
	Time in DREAMS: 0-6 months, 7-12 months, 12-24 months, 25+ months	
GEND_GBV	VIOLENCE SERVICE TYPE by AGE/SEX	All partners delivering post violence care
	Sexual Violence	services
	Females: 10-14, 15-19, 20-24	
	Physical and/or emotional violence	
LITC TCT	Females: 10-14, 15-19, 20-24	All partners delivering LITC
HTS_TST	SERVICE DELIVERY MODALITY/AGE/SEX/RESULT Service Delivery Modalities	All partners delivering HTS
	Index testing, Home-based testing, Mobile testing, VCT testing, Other	
	community testing platforms, Inpatient, PMTCT (ANC1 only), PMTCT	
	(Post ANC1) TB, VMMC, other PITC, VCT, Index testing	
	*For each service delivery modality listed above, disaggregate by	
	Age/Sex/Result below:	
	Males/ Females	
	Positive: 10-14, 15-19, 20-24, 25-29, 30-34, 35-39, 40-49, 50+	
	Negative: 10-14, 15-19, 20-24, 25-29, 30-34, 35-39, 40-49, 50+	
KP_PREV	KEY POPULATION TYPE	All partners delivering KP prevention
	Key population type: Female Sex Worker (FSW)	
OVC_SERV	AGE/SEX	All partners delivering OVC services
	Females: 10-14, 15-17, 18+	
PMTCT_STAT	POSITIVITY STATUS/AGE	All partners delivering PMTCT services
	<u>Females</u>	
	Known Positive at Entry: 10-14, 15-19, 20-24	
	Newly Tested Positive: 10-14, 15-19, 20-24	
	Known Negatives: 10-14, 15-19, 20-24	
PP_PREV	AGE/SEX	All partners delivering prevention
	<u>Females</u> : 10-14, 15-19, 20-24, 25-29, 30-34, 35-39, 40-49, 50+	services
PrEP_NEW	AGE/SEX	All partners delivering PrEP
	<u>Females:</u> 15-19, 20-24, 25-29	
PrEP_CURR	AGE/SEX	All partners delivering PrEP
TV NEW	<u>Females:</u> 15-19, 20-24, 25-29	All 1 1 1 1 1 1 1 1 1 1 1 1 1 1 1 1 1 1
TX_NEW	AGE/SEX	All partners providing treatment services
TV CUDD	<u>Males</u> : 15-19, 20-24, 25-29, 30-34, 35-39, 40-49, 50+	All portners providing treatment condess
TX_CURR	AGE/SEX Malos: 15 10 20 24 25 20 20 24 25 20 40 40 50	All partners providing treatment services
TV DVI C	<u>Males</u> : 15-19, 20-24, 25-29, 30-34, 35-39, 40-49, 50+	All partners providing treatment can deep
TX_PVLS	AGE/SEX Malos: 15 10 20 24 25 20 20 24 25 20 40 40 50	All partners providing treatment services
VMMC_CIRC	<u>Males</u> : 15-19, 20-24, 25-29, 30-34, 35-39, 40-49, 50+ AGE	All partners delivering male circumcision
VIVIIVIC_CIRC	Males: 15-19, 20-24, 25-29, 30-34, 35-39, 40-49, 50+	services
	<u>waies.</u> 15-17, 20-24, 25-27, 50-34, 50-37, 40-47, 50+	3CI VICC3

Narrative Requirements

Each DREAMS OU should submit one narrative response per country to the questions below based on input from all agencies and implementing partners. These narratives will be submitted in DATIM semi-annually (at Q2 and Q4). These questions refer to the DREAMS Program Completion and Saturation
Document.

- 1) Describe your process for determining the DREAMS program completion status of each DREAMS beneficiary. How many DREAMS beneficiaries have reached program completion (cumulatively and in the reporting period)? How often are AGYW monitored to record program completion progress?
- 2) Describe your process for determining saturation within each DREAMS SNU. What data sources are you using to estimate the DREAMS saturation denominator for each age group? What is the saturation status of each current DREAMS SNU?

FAITH AND COMMUNITY INITIATIVE

The aim of the PEPFAR Faith and Community Initiative is to address gaps toward achieving HIV epidemic control and ensuring justice for children, leveraging PEPFAR's partnership with faith-based organizations and communities. Through this partnership, PEPFAR will support innovative approaches to reaching young men, adolescent girls and young women, and HIV positive children with HIV prevention and treatment services. In fulfillment of quarterly, semi-annual, and annual reporting requirements, PEPFAR Faith and Community Initiative implementing partners are able to demonstrate how demand creation in churches and/or mosques impact HIV case-finding, linkage and continuity of HIV services among men and children within each country's priority SNUs. PEPFAR OUs and implementing partners are requested to monitor PEPFAR Faith and Community Initiative impact on HIV case finding, treatment linkage, continuity of treatment, and sexual violence mitigation among children for the target populations within priority SNUS and districts by periodically analyzing DATIM-reported prevention and clinical cascade MER indicators.

Reporting Requirements

Priority Data Needs	Indicators			
Priority #1 – Reaching Men and Children				
Activity #1: Demand creation in faith infrastructures and	Service delivery quality and partnerships (SIMS CEE AS-04-01, Public-Private-Partnership Advocacy, Q1 and Q2)			
communities	Semi-annual Reaching Men & Children narrative (OU and IP performance summaries narratives in DATIM)			
Activity #2: Expanding targeted prevention, HIV self-testing, index testing, linkage, continuity of treatment and viral load suppression	HTS_SELF HTS_TST (including HTS_TST_POS) TX_NEW TX_CURR TX_ML TX_RTT TX_PVLS VMMC_CIRC PrEP_NEW	 Disaggregations: Age/sex: Men (ages 15-19; 20-24; 25-29; 20-24; 25-29; 30-34, 35-39; 40-44, 45-49; 50+); Children (ages: 1-4, 5-9, 10-14) 		
	Semi-annual Reaching Men & Children summaries narratives in DATIM)	narrative (OU and IP performance		
Activity #3: Decreasing stigma and non-adherence	Service delivery quality and partnerships (SIMS CEE AS-04-01, Public-Private-Partnership Advocacy, Q1 and Q2)			
related to faith healing in congregations	Semi-annual Reaching Men & Children narrative (OU and IP performance summaries narratives in DATIM)			

Pric	Priority #2 – Strengthening Justice for Children (JfC)		
Activity #1: Education about sexual violence for faith, traditional, and other community leaders	Semi-annual JfC narratives referenced in DATIM		
Activity #2: Evidence-based interventions through faith and traditional structures to complement DREAMS and OVC activities	Semi-annual JfC narratives referenced in DATIM AGYW_PREV: Age/sex: Females 10-14, 15-19, 20-24, 25-29 Required Service Disaggregate: Violence Prevention		
Activity #3: Require child safeguarding policies for all implementing partners (primes/subs) receiving funding under this initiative	Semi-annual JfC narratives referenced in DATIM SIMS CEE #: S_01_04 Child Safeguarding		
Activity #4: Engagement of the justice sector	Semi-annual JfC narratives referenced in DATIM		

Narrative Requirements

Priority #1: Reaching Men and Children

Narratives for priority #1 should be completed by both OU and implementing partners.

- Each FCI OU should submit one narrative response per country to the questions below based on input from all agencies. These narratives will be submitted in DATIM semi-annually (at Q2 and Q4),
- Each FCI-supported implementing partner should submit one narrative response per partner to the questions below in DATIM, semi-annually (at Q2 and Q4).

ACTIVITY #1: DEMAND CREATION IN FAITH INFRASTRUCTURES AND COMMUNITIES

- Did the IP or IPs participate in meetings with other IPs/sub-awardees/Parent Bodies at least quarterly?
 - o Name the clearly defined action items that were the outcome of the partner meeting. Are there protocols in place for managing roles and responsibilities of the partners?
- What types of faith leaders/workers (pastors/imams, expert clients, CHWs, peer educators, nurses, clinicians, lay workers) received support (monetary or non-monetary) for disseminating the New Messages of Hope based on PEPFAR research insights, in faith communities?
- Describe the number and types of media that were used to disseminate *New Messages of Hope* by Parent Body or inter-faith structure (e.g., social media platforms, radio, or billboard spots)?
- Were there any challenges disseminating the 6 topics from New Messages of Hope using Parent Body (national to local) structures, or inter-faith (district) structures?
- In priority SNUs for case-finding, please document the type of congregation (by religious affiliation or denomination) and number of congregations that deployed/received New Messages of Hope during sermons, messages, or programs. How did performance compare with targets in the work-plan, for number of congregations reached with 3-6 topics from New Messages of Hope?

ACTIVITY #2: EXPANDING TARGETED PREVENTION, HIV SELF-TESTING, INDEX TESTING, LINKAGE, CONTINUITY OF TREATMENT AND VIRAL LOAD SUPPRESSION

What types of faith leaders/workers (pastors/imams, expert clients, CHWs, peer educators, nurses, clinicians, lay workers, etc.) received support (monetary or non-monetary) for HTS? This includes support for disseminating HIV self-tests and supporting linkage and continuity of treatment in faith communities?

- What number of HIV tests and/or of self-tests were distributed through faith community/FBO sources?
- What monitoring approaches were used for HTS, including those who used self-tests to track linkage to facility for confirmatory testing and ARV initiation, or for prevention?
- What number of persons with positive test results, including from self-tests from FBO sources, reported to a facility for confirmatory testing or verification?
- Please describe the number of congregations (by religious affiliation or denomination) that developed and deployed support for linkage and continuity of treatment. How did the number of persons receiving support for linkage/continuity of treatment compare with targets in the work plan?

ACTIVITY #3: DECREASING STIGMA AND NON-ADHERENCE RELATED TO FAITH HEALING IN CONGREGATIONS

- What type of faith structures (e.g., national, regional, district, and zonal offices; local church congregations; district interfaith councils, etc.) newly implemented evidence-informed interventions or educational programs?
- Which evidence-informed interventions or educational programs were used (by religious affiliation or denomination)?
- Were there any challenges to implementing these interventions or programs within faith structures? Were any religious groups resistant to these interventions? If yes, please describe.
- How did performance compare with targets in the work plan, for number of congregations reached with interventions or programming?

Priority #2: Strengthening Justice for Children (JfC)

Each FCI OU should submit one narrative response per country to the questions below based on input from all agencies and implementing partners. These narratives will be submitted in DATIM semiannually (at Q2 and Q4),

ACTIVITY #1: DEMAND CREATION IN FAITH INFRASTRUCTURES AND COMMUNITIES

- What types of leaders were educated (faith, traditional, school, civic, other)?
- Were there any challenges to implementing the educational module?

ACTIVITY #2: EVIDENCE-BASED INTERVENTIONS THROUGH FAITH AND TRADITIONAL STRUCTURES TO COMPLEMENT DREAMS AND OVC ACTIVITIES

- What types of organizations newly implemented evidence-based interventions (faith, traditional, both)?
 Which interventions?
- Were there any challenges to implementing these evidence-based interventions within these types of organizations?

ACTIVITY #3: REQUIRE CHILD SAFEGUARDING POLICIES FOR ALL IMPLEMENTING PARTNERS (PRIMES/SUBS) RECEIVING FUNDING UNDER THIS INITIATIVE

- What type of faith structures newly implemented evidence-informed interventions or educational programs?
- Which evidence-informed interventions or educational programs were used (by religious affiliation or denomination)?
- Were there any challenges to implementing these interventions or programs within faith structures? Were any religious groups resistant to these interventions? If yes, please describe.
- How did performance compare with targets in the work plan, for number of congregations reached with interventions or programming?
- What types of organizations implemented new or strengthened their existing child safeguarding policies (faith, traditional, school, other)?
- Were there any challenges to implementing or strengthening these policies?

ACTIVITY #4: ENGAGEMENT OF THE JUSTICE SECTOR

- What are the main barriers to responding to cases of sexual violence against children within the criminal justice chain of action (i.e., reporting, registering cases, gathering evidence, arrests, court cases, prosecution, sentencing, etc.)? What is being done to address barriers through this initiative?
- What professional training was conducted to improve the criminal justice response to sexual violence against children? Who was trained (e.g., law enforcement, probation officers, judicial officers, etc.)?
 What were they trained on (mandatory reporting, child interviews, collection of evidence, etc.)?
- What systems-level changes have been made to improve the handling of cases of sexual violence against children (e.g., child friendly courts, eliminating reporting fees, operationalizing laws)? What administrative data are you tracking to determine the impact of system changes (e.g., increased number of cases reported, decreased time to move case through system, etc.)?

MENSTAR

In July 2018, PEPFAR launched the MenStar Coalition, bringing together seven founding partners to expand the diagnosis and treatment of HIV infections and reduce new infections in men across PEPFAR bilateral countries. Through MenStar, PEPFAR plans to reach an additional 1 million men ages 24-35 years with HIV treatment, and support over 90% of men in this age group to be virally suppressed to effectively interrupt HIV transmission.

Reporting Requirements

To measure impact under the MenStar Coalition, PEPFAR country teams are expected to report results under the standing MER indicators, collected quarterly or semi-annually. Indicators of particular interest to track progress of the MenStar Coalition include the following: HTS_TST, HTS_TST_POS, HTS_SELF, TX_NEW, TX_NET_NEW, TX_PVLS, and TX_CURR. Data should be disaggregated by the appropriate age band, sex, and testing modality as per the S/GAC issued MER guidance.

The analysis of these indicators for men ages 24-35 years will allow the initiative to:

- Track the progress of MenStar activities towards coverage goals
- Identify and prioritize MenStar geographies
- Identify opportunities for course-correction, as needed

Routine monitoring of quarterly performance (including trends) will be conducted by PSNU, implementing partner, and site. These analyses should be used to pinpoint sites and partners with high male testing coverage, yield, and linkage as well as identify areas where targets for reaching men are not being met, with a particular focus on sites/PSNUs where the proportion of adult men to women testing and diagnoses are particularly low. These analyses should be used to identify successful solutions on finding and reaching men that will subsequently be taken to scale.

Continuous analysis of performance on these indicators, disaggregated by age/sex is key to understanding progress towards MenStar's objectives. Country teams are encouraged to conduct the following types of analysis when analyzing achievements contributing to MenStar:

- Quarterly analysis of the treatment cascade, specifically for men 24-29 and 30-34 years old with an eye towards linkage and continuity of treatment proxies to better understand where the biggest gaps are
- Trend Analysis of HTS Positivity among Men 15+ years as well as specifically 24-29 and 30-34 years old
- Analysis of performance against targets along the clinical cascade, specifically for men 24-29 and 30-34 years old
- Analysis of testing modalities to identify those that are most successful in finding/reaching men 24-29 and 30-34 years old, with a particular focus on index testing and self-testing (where applicable)
- Analysis of the HVCT portfolio with an eye towards increasing volume of male diagnoses, yield of positivity, and linkage to treatment

Narrative Requirements

Each MenStar OU should submit one narrative response per country to the questions below based on input from all agencies and implementing partners. These narratives will be submitted in DATIM semi-annually (at Q2 and Q4),

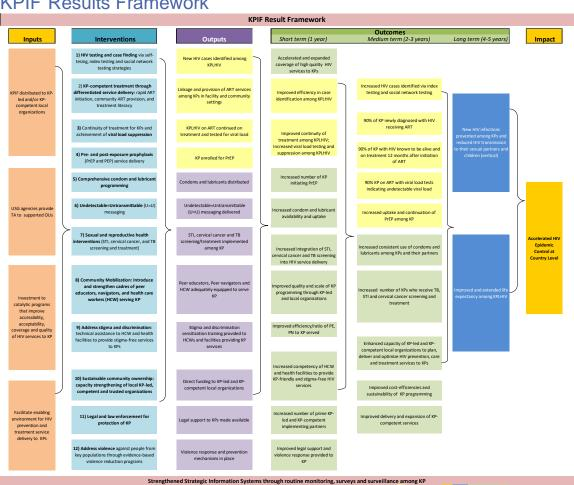
1) How are you adapting your program to be more client-centered and addressing the insights/research on barriers for why men are not accessing testing & treatment services as described in the COP guidance?

- Please provide an indication of what's working for increasing the number of men who are virally suppressed.
- 2) What changes are you making at the facility-level to ensure a better service delivery experience for men 24-35 years old (e.g., modifying clinic operations; empathy/compassion training for providers; extended clinic hours; shorter wait times; men's corners; male-friendly services; branded cues within the clinics including signage, uniforms, scripts, accreditation; patient education tools)? Please provide an indication of which of these changes are having the most impact on improving service delivery for men.
- 3) How are you ensuring continuity of treatment for male clients 24-35 years on treatment (e.g., adherence counseling and tools targeted at men; decongestion of clinics through external pick up points; community adherence and continuity of treatment groups)? Please provide an indication of which of these tactics are working for increasing continuity of treatment of male clients.
- 4) Are there any other solutions not referenced above that are successfully bringing more men in for testing and treatment services?
- Have any policy changes resulted in an increase of men 24-35 years accessing HIV testing & treatment services (e.g., transition to TLD; self-testing; optimized case-finding; annual viral load; MMS; DSD; extended clinic hours)?

KEY POPULATIONS INVESTMENT FUND (KPIF)

The Key Populations Investment Fund (KPIF) is a central initiative implemented by CDC and USAID beginning in late FY 2019. The aim of the KPIF is to accelerate existing KP programs by increasing KP access and uptake of HIV services across the prevention and treatment cascades. KPIF is being implemented in the following countries: Asia Region (Burma, Thailand), Côte d'Ivoire, Dominican Republic, Eswatini, Haiti, Kenya, Lesotho, Malawi, Mozambique, Namibia, Nigeria, South Africa, Uganda, Ukraine, Tanzania, West Africa Region, Western Hemisphere Region (Guatemala), Zambia, and Zimbabwe.

KPIF Results Framework



Reporting Requirements

Countries implementing KPIF will report on the following MER indicators (including their associated KP disaggregations), where applicable, depending on their specific programming: KP_PREV, KP_MAT, PrEP_NEW, PrEP_CURR, HTS_TST, HTS_TST_POS, HTS_INDEX, HTS_SELF, HTS_RECENT, TX_NEW, TX_CURR, TX_RTT, and TX_PVLS.

Narrative Requirements

Each KPIF OU should submit one narrative response per country to the questions below based on input from all agencies and implementing partners. These narratives will be submitted in DATIM semi-annually (at Q2 and Q4),

- 1) KPIF was conceptualized as an innovative and catalytic initiative to strengthen KP access and uptake of services across the cascade. What programmatic best practices have been identified through KPIF, what evidence is available to know they are successful, and what steps have been taken to disseminate and scale those programs within your OU or beyond?
- 2) What are best practices your OU and its partners have utilized to ensure strong case management systems, beyond initial linkage to treatment, to ensure KPs achieve viral suppression?
- 3) What processes are in place at the OU level to provide monitoring, review and oversight of that case management system? How do different USG agencies, partners, facilities or providers coordinate amongst each other to ensure reached KP achieve VL suppression? What is the accountability structure, for example: a lead partner or a lead agency?
- 4) Routine civil society engagement is a required component of KPIF. Describe how KP-led, KP-competent, or KP-trusted CSO organizations were involved in the initial planning of KPIF in your OU. Describe how CSO engagement for KPIF has been made routine, whether incorporated into quarterly engagement around the POART or some other mechanism? What feedback have KP CSOs provided to your OU and what have you done with that feedback?
- 5) What number of KPIF partners (primes and subs) in your OU could be considered KP-led and/or KP-competent? While there does not exist a universal definition of KP-led or KP-competent, the guiding ethos is that KP should be at the center of service delivery design, delivery and monitoring.
- 6) How has KPIF in your OU enhanced capacity of KP-led and KP-competent local organizations to plan, deliver and optimize HIV prevention, care and treatment services to KPs?
- 7) How have KPIF partners and sites increased their KP competency?
- 8) Please provide the details of any structural interventions supported by KPIF resources. If possible, please share any process indictors, outputs or short-term outcomes that may be associated with the introduction of the structural interventions.

CERVICAL CANCER SCREENING AND TREATMENT

Starting in FY18, PEPFAR refocused its support for the implementation of cervical cancer screening and treatment of precancerous cervical lesions in ART clinics among women with HIV on ART. All countries utilizing PEPFAR resources for cervical cancer services are expected to adhere to the <u>PEPFAR cervical cancer clinical guidance</u> and report on the following indicators: <u>CXCA_SCRN</u> and <u>CXCA_TX</u> and their associated indicator narratives.

22222222222

APPENDICES



APPENDIX A: KEY POPULATIONS CLASSIFICATION DOCUMENT

Key Population Classification (core)		6/14/2016		
This assessment was developed to be used in both community and facility health care settings for the purpose of helping providers identify the types of services needed by the client. The complete form should be offered to <u>all clients</u> , regardless of providers' assumptions about whether the client is a key population member or not. Note- all script in normal text should be read out loud to the client, italicized text is instruction to the provider.				
Health Care Provider script to Client: "I will be asking you about some swill help me/us provide you with better care. Your answers to these que Answering these questions is voluntary and you can refuse to answer an here for today."	stions will be kept in your co	onfidential clinic record.		
1. Do you consider yourself: male, female, transgender or other?	If TRANSGENDER (male t	-		
□ MALE	born a boy, but identifies	s as a woman		
FEMALE	15 TD 1 1 1 C C T 1 D T D 15 D 15 D 15 D 15 D 15 D 15 D			
☐ TRANSGENDER (male to) FEMALE	If TRANSGENDER (female	·		
□ TRANSGENDER (female to) MALE □OTHER	born a girl, but identifies	us u mun		
□ REFUSE TO ANSWER				
2. What was your sex at birth: male or female?		□ MALE		
		□ FEMALE		
		OTHER		
		□ REFUSE TO ANSWER		
3. Do you have sex with: men, women or both? □ MEN ONLY				
		□ WOMEN ONLY		
	□ BC	TH MEN AND WOMEN REFUSE TO ANSWER		
4. Is selling sex your <u>main source</u> of income?		□ YES		
		□ NO		
		□ REFUSE TO ANSWER		
5. In the last <u>6 months</u> , have you injected illicit or		□ YES		
illegal drugs? □ NC				
□ REFUSE TO ANSWER				
Key Population Classification				
If client answers Male to Q1 and answers Men Only or Men and Women	If client answers Male to Q1 and answers Men Only or Men and Women to Q3, then classify as MSM			
If client answers Transgender MTF or FTM to Q1, or if client identifies as a gender different from their birth sex, then classify as TG				
If client answers Yes to Q4, then categorize as SW				
If client answers Yes to Q5, then classify as PWID				
If client is currently incarcerated, then classify as Person in Prison				
Final Classification: (mark *ALL* that apply)				
*Some clients may belong to more than one category due to overlapping vulnerabilities and behavior				

Key Populations Team, HIV Prevention Branch, CDC-Atlanta (Version 3.1)

APPENDIX B: CALCULATED INDICATORS REFERENCE TABLE

Name	Description	FY 2020 Calculation
	Cross-Cutting Calculations	
ART Coverage	Percentage of PLHIV on ART	TX CURR SUBNAT PLHIV where TX_CURR_SUBNAT is the host- country reported TX_CURR at the relevant subnational level.
Yield	Within a testing program, the percentage of positives found out of those who were tested and received their test results. Yield can be used for general testing as well as targeted testing for PMTCT, TB, etc.	General testing yield: HTS TST POS (HTS_TST_POS + HTS_TST_NEG) PMTCT Yield: PMTCT STAT POS PMTCT_STAT
	AGYW_PREV	
AGYW_PREV Total Denominator	Number of active DREAMS beneficiaries that have started or completed any DREAMS service/intervention as of the end of the reporting period	Sum of the following age/sex/layering disaggregates: 1. Number of active DREAMS beneficiaries that have fully completed the DREAMS primary package of services/interventions but no additional services/interventions 2. Number of active DREAMS beneficiaries that have fully completed the DREAMS primary package of services/interventions AND at least one secondary service/intervention 3. Number of active DREAMS beneficiaries that have completed at least one DREAMS service/intervention but not the full primary package 4. Number of active DREAMS beneficiaries that have started a DREAMS service/intervention but have not yet completed it
AGYW_PREV Total Numerator	Number of active DREAMS beneficiaries that have completed at least the DREAMS primary package of services/interventions as of the end of the reporting period	Sum of the following age/sex/layering disaggregates: 1. Number of active DREAMS beneficiaries that have fully completed the DREAMS primary package of services/interventions but no additional services/interventions 2. Number of active DREAMS beneficiaries that have fully completed the DREAMS primary package of services/interventions AND at least one secondary service/intervention

CXCA_SCRN		
CXCA_SCRN	Number of HIV-positive women on ART	Sum of Screening Visit Type and Result by
Total Numerator	screened for cervical cancer	Age
CXCA_SCRN_POS	Number of HIV-positive women on ART	Sum of positive for cervical cancer
	screened for cervical cancer	disaggregates
		Example:
		CXCA_SCRN_POS = "1st time screened"
		Positive + "Rescreened after previous
		negative" Positive + "Post-treatment
		follow-up" Positive
CXCA_TX		
CXCA_TX	Number of HIV-positive women on ART at	Equal to CXCA_SCRN_POS
Total Denominator	PEPFAR supported sites who are eligible	
	for cryotherapy, thermocoagulation or LEEP	
CXCA_TX	Number of cervical cancer screen-positive	Sum of Age/Sex/HIVStatus/
Total Numerator	women who are HIV-positive and on ART	TreatmentType/ScreenVisitType
	eligible for cryotherapy,	disaggregates
	thermocoagulation or LEEP who received	
	cryotherapy, thermocoagulation or LEEP	
GEND_GBV		
GEND_GBV	Number of people receiving post-gender-	Sum of Violence Service Type by Age/Sex,
Total Numerator	based violence (GBV) clinical care based	all disaggregates
CEND CDV	on the minimum package	Sum of Violence Service Type by Age/Sey
GEND_GBV PhysicalEmotional	Number of people receiving post-gender- based violence (GBV) clinical care based	Sum of Violence Service Type by Age/Sex, Physical/Emotional Violence disaggregates
Violence	on the minimum package for physical	Thysical/Emotional violence disaggregates
	and/or emotional violence	
GEND_GBV	Number of people receiving post-gender-	Sum of Violence Service Type by Age/Sex,
SexualViolence	based violence (GBV) clinical care based	Sexual Violence disaggregates
	on the minimum package for sexual	
	violence	
HRH_PRE Number of new health workers who Sum of Cadre disaggregates		
Total Numerator	graduated from a pre-service training	Sum of Cadre disaggregates
Total Numerator	institution or program as a result of	
	PEPFAR-supported strengthening efforts,	
	within the reporting period, by select	
	cadre	
HTS_INDEX		
HTS_INDEX Total Numerator	The total number of contacts who were tested for HIV and received their results	Sum of facility and community results.
	(Step 4).	Example:
	(300) 4).	HTS_INDEX Total Numerator =
		HTS_INDEX (Community) Age/Sex/Result +
		HTS_INDEX (Facility) Age/Sex/Result
HTS_INDEX Numerator - Index	Step 1: This is the number of index clients	Sum of facility and community results.
Cases Offered	(newly diagnosed positive or previously	
	known positives who may or may not be	Example:
	on ART) who were offered (e.g., counseled on) index testing services (regardless of	HTS_INDEX Age/Sex/IndexCasesOffered = HTS_INDEX (Community)
	whether or not those services were	Age/Sex/IndexCasesOffered +
	accepted by the index client).	HTS_INDEX (Facility)
	, , ,	Age/Sex/IndexCasesOffered

HTS_INDEX Numerator - Index	Step 2: This is the number of index clients	Sum of facility and community results.
Cases Accepted	who accepted (e.g., agreed to) provision	,
•	of index testing services by a provider	Example:
	(including, counseling on index testing,	HTS_INDEX Age/Sex/IndexCasesAccepted
	elicitation of current or past sexual	=
	partners/partner notification etc.).	HTS_INDEX (Community)
		Age/Sex/IndexCasesAccepted +
		HTS_INDEX (Facility)
		Age/Sex/IndexCasesAccepted
HTS_INDEX Numerator -	Step 3: This is the number of contacts	Sum of facility and community results.
Contacts	provided by the index client as a result of	
	accepting index testing services. The index	Example:
	client provides the age (<15 or >15) and sex (male or female) of the contact(s).	HTS_INDEX AgeAggregated/Sex/Contacts
	sex (male of female) of the contact(s).	- HTS_INDEX (Community)
		AgeAggregated/Sex/Contacts +
		HTS_INDEX (Facility)
		AgeAggregated/Sex/Contacts
HTS_INDEX Numerator –	Step 4: This is the number of contacts who	Sum of facility and community results.
Contacts test results	were tested for HIV and received their	,
	results (positive and negative).	Example:
		HTS_INDEX Age/Sex/Result =
		HTS_INDEX (Community) Age/Sex/Result +
		HTS_INDEX (Facility) Age/Sex/Result
HTS_INDEX_KNOWNPOS	The total number of known positive	Sum of facility and community
Total Numerator	contacts reported under Step 4 (contacts	age/sex/result known positive
	tested for HIV and received their results).	disaggregates.
	Note that known positives should not be	
	retested.	Example:
		HTS_INDEX_KNOWNPOS = HTS_INDEX (Facility) Age/Sex/Result
		Known Positive +
		HTS_INDEX (Community) Age/Sex/Result
		KnownPositive
HTS_INDEX_NEWNEG	The total number of newly tested negative	Sum of facility and community
Total Numerator	contacts reported under Step 4 (contacts	age/sex/result newly identified negative
	tested for HIV and received their results).	disaggregates.
		Example:
		HTS_INDEX_NEWNEG =
		HTS_INDEX (Facility) Age/Sex/Result
		Newly Identified Negative +
		HTS_INDEX (Community) Age/Sex/Result Newly Identified Negative
HTS_INDEX_NEWPOS	The total number of newly tested positive	Sum of facility and community
Total Numerator	contacts reported under Step 4 (contacts	age/sex/result newly identified positive
. otal Namerator	tested for HIV and received their results).	disaggregates.
	The state of the s	20000. 000000
		Example:
		HTS_INDEX_NEWPOS =
		HTS_INDEX (Facility) Age/Sex/Result
		Newly Identified Positive +
		HTS_INDEX (Community) Age/Sex/Result
		Newly Identified Positive

HTS_RECENT				
HTS_RECENT Total Numerator	Number of newly diagnosed HIV-positive persons who received a test for recent infection with a documented result.	Sum of HTS_RECENT Age/Sex/RTRI Result/Modality disaggregates. Note: "RTRI Result" refers to a Rapid Test for Recent Infection result of Recent or Long Term		
HTS_RECENT Recent Infection	Number of newly diagnosed HIV-positive persons who received a test for recent infection with a result of "recent" during the reporting period.	Sum of HTS_RECENT Age/Sex/RTRI Result/Modality "Recent" disaggregates.		
HTS_RECENT Long-term Infection	Number of newly diagnosed HIV-positive persons who received a test for recent infection with a result of "long-term" during the reporting period.	Sum of HTS_RECENT Age/Sex/RTRI Result/Modality "Long-term" disaggregates.		
	HTS_SELF			
HTS_SELF Total Numerator	Number of individual HIV self-test kits distributed.	Sum of Age/Sex/HIVSelfTest disaggregates.		
	HTS_TST			
HTS_TST Total Numerator	Number of individuals who received HIV Testing Services (HTS) and received their test results	Sum of HTS Modality and Result by Age/Sex Note: This calculation includes both fine and coarse age data when both are reported. This calculation also includes both facility and community data at the above-site level.		
HTS_TST_POS	Number of individuals who received HIV Testing Services (HTS) and received a positive test result	Sum of HTS Modality and Result by Age/Sex, positive results Note: This calculation includes both fine and coarse age data when both are reported. This calculation also includes both facility and community data at the above-site level.		
HTS_TST_NEG	Number of individuals who received HIV Testing Services (HTS) and received a negative test result	Sum of HTS Modality and Result by Age/Sex, negative results Note: This calculation includes both fine and coarse age data when both are reported. This calculation also includes both facility and community data at the above-site level.		
HTS_TST Index & IndexMod testing modalities	Number of newly tested individuals who were identified and tested using Index testing services and received their results.	Copied from HTS_INDEX newly identified positive and newly identified negative. Facility index testing results are copied to the Index testing modality, while community index testing results are copied to the IndexMod testing modality. Example: HTS_TST Index Female 15-19 Positive = HTS_INDEX (Facility) Female 15-19 Newly identified positive HTS_TST IndexMod Female 15-19 Positive = HTS_INDEX (Community) Female 15-19 Newly identified positive		

HTS_TST PMTCT testing	The number of women attending ANC1	Copied from PMTCT_STAT newly identifed
modality	who were tested for HIV and received	positive and newly identifed negative
modunty	results	positive and newly lacitifed negative
	results	Example:
		HTS_TST PMTCT ANC1 Female 15-19
		Positive =
		PMTCT_STAT Female 15-19 Newly
		identified positive
HTS_TST TB testing modality	Number of new and relapsed TB cases	Copied from TB_STAT newly identifed
	who were tested for HIV and received	positive and newly identifed negative
	results, during the reporting period	
		Example:
		HTS_TST TB Clinics Female 15-19 Positive
		=
		TB_STAT Female 15-19 Newly identified
		positive
HTS_TST VMMC testing	The number of VMMC clients who were	Copied from VMMC_CIRC positive and
modality	tested for HIV at a VMMC sites and	negative clients
	received results	
		Example:
		HTS_TST VMMC Male 15-19 Positive =
		VMMC_CIRC Male 15-19 HIV positive
		clients
	KP_MAT	
KP_MAT	Number of people who inject drugs	Sum of sex disaggregates
Total Numerator	(PWID) on medication-assisted therapy	
	(MAT) for at least 6 months within the	
	reporting period	
	KP_PREV	
KP_PREV	Number of key populations reached with	Sum of Key Population disaggregates
Total Numerator	individual and/or small group-level HIV	
	prevention interventions designed for the	
	target population	
	PMTCT_FO	
PMTCT_FO	Number of HIV-exposed infants with a	Sum of Outcome Type disaggregates
Total Numerator	documented outcome by 18 months of	71 55 5
	age disaggregated by outcome type.	
	OVC HIVSTAT	
OVC_HIVSTAT	Number of orphans and vulnerable	Sum of OVC_SERV, OVC Comprehensive
Total Denominator	children reported under the OVC SERV	disaggregates <18
	"OVC Comprehensive" disaggregate (<18	4.5455. 554.65 140
	years old, active and graduated)	OVC_HIVSTAT (D) =
	years old, delive and graduated)	OVC SERV, OVC Comprehensive
		Active OVC <18
		+OVC SERV, OVC Comprehensive
		Graduated OVC <18
OVC HIVETAT	Number of embass and subscrable	
OVC_HIVSTAT	Number of orphans and vulnerable	Sum of Status Type disaggregates
Total Numerator	children (<18 years old) enrolled in the	OVC_HIVSTAT (N) = [Of those positive:
	OVC Comprehensive program with HIV	Currently receiving ART] + [Of those
	status reported	positive: Not Currently receiving ART or
		ART Status Unknown] + [Reported HIV
		Negative to IP] + [Test not required based
		on risk assessment] + [No HIV status
		reported to the IP (HIV Status Unknown)]

OVE HIVETAT DOS	N 1 C 1 1 1 1 1 1 1 1 1 1 1 1 1 1 1 1 1	C (C) T !:
OVC_HIVSTAT_POS	Number of orphans and vulnerable	Sum of Status Type disaggregates, positive
	children (<18 years old) enrolled in the	results
	OVC Comprehensive program with	OVC_HIVSTAT_POS (N) = [Of those
	positive HIV status reported	positive: Currently receiving ART] + [Of
		those positive: Not Currently receiving
		ART or ART Status Unknown]
OVC_HIVSTAT_NEG	Number of orphans and vulnerable	Sum of Status Type disaggregates,
	children (<18 years old) enrolled in the	negative result
	OVC Comprehensive program with	OVC_HIVSTAT_NEG (N) = [Reported HIV
	negative HIV status reported	Negative to IP]
	OVC_SERV	
OVC_SERV	Number of beneficiaries served by PEPFAR	The numerator is the sum of the following
Total Numerator	OVC programs for children and families	disaggregates:
(FY 2021)	affected by HIV	The numerator is the sum of the following
		Program Participation Status
		disaggregates:
		 OVC Comprehensive Active and
		Graduated beneficiaries (children and
		caregivers)
		DREAMS beneficiaries
		OVC Preventive beneficiaries
		Note: This calculation applies only to FY
		2021 and forward. Previous iterations of
		OVC_SERV are calculated differently.
OVC_SERV_ACTIVE	The number of children and caregivers	Sum of all OVC Comprehensive "Active"
	that received at least one service in each	disaggregates
	of the preceding two quarters OR received	
	at least one service in the preceding	
	quarter if registered during the reporting	
	period	
OVC_SERV_GRADUATED	At Q2: The number of children and	Sum of all OVC Comprehensive
	caregivers that graduated from the OVC	"Graduated" disaggregates
	program in previous two quarters.	
	At Q4: The number of children and	
	caregivers that graduated from the OVC	
	program in the past four quarters.	
OVC_SERV_OVER_18	Number of beneficiaries (active and	Sum of Age/Sex/ProgramStatus
	graduated) aged 18 or older	disaggregates 18+
OVC_SERV_UNDER_18	Number of beneficiaries (active and	Sum of Age/Sex/ProgramStatus
	graduated) under the age of 18	disaggregates >18
	PMTCT_ART	
PMTCT_ART Total Denominator	Number of pregnant women with known	The sum of PMTCT_STAT New Positives
	HIV positive status at first antenatal care	and Known at Entry Positives.
	visit (ANC1) (includes those who already	
	knew their HIV positive status prior to	
	ANC1). This is collected through the	
	positive disaggregations of PMTCT_STAT.	
PMTCT_ART	Number of HIV-positive pregnant women	Sum of "Maternal Regimen Type and Age"
Total Numerator	who received ART to reduce the risk of	disaggregates
	mother-to-child-transmission during	
	pregnancy	
PMTCT_ART Coverage	Percentage of HIV-positive pregnant	PMTCT ART numerator
	women who received ART to reduce the	PMTCT_ART denominator
	risk of mother-to-child-transmission	
	(MTCT) during pregnancy	

PMTCT_EID			
PMTCT_EID	The number of HIV-positive pregnant	Sum of Known and New positives from:	
Total Denominator	women identified in the reporting period,	PMTCT_STAT_POS:	
	which is used as a proxy measure for the	Age/Sex/KnownNewResult	
	number of HIV-exposed infants.	HTS_TST_POS: PMTCT PostANC/Age	
		Aggregated/Sex/Result, PMTCT	
		PostANC/Age/Sex/Result	
PMTCT_EID	Number of infants who had a first	Sum of age disaggregates	
Total Numerator	virologic HIV test (sample collected) by 12		
	months of age during the reporting period.		
DMTCT EID	Number of infants who had a first	Equals value reported for 0.2 months ago	
PMTCT_EID Less_Equal_Two_Months	virologic HIV test (sample collected)	Equals value reported for 0-2 months age band	
Less_Equal_1 wo_Months	between 0 and 2 months of age during the	Danu	
	reporting period.		
PMTCT_EID	Number of infants who had a first	Equals value reported for 2-12 months age	
Two_Twelve_Months	virologic HIV test (sample collected)	band	
	between 2 and 12 months of age during		
	the reporting period.		
PMTCT_EID Coverage	Percentage of infants born to HIV-positive	PMTCT_EID numerator	
	women who received a first virologic HIV	PMTCT_EID denominator	
	test (sample collected) by 12 months of		
	age		
	PMTCT_HEI_POS		
PMTCT_HEI_POS Total	Number of HIV-infected infants identified	Sum of Age disaggregates.	
Numerator	in the reporting period, whose diagnostic		
	sample was collected by 12 months of	Example:	
	age.	PMTCT_HEI_POS (N) = 0 to 2 months	
	DAATCT CTAT	positive + 2 to 12 months positive	
PMTCT_STAT Total	PMTCT_STAT Number of new ANC clients in reporting	Sum of age disaggregates	
Denominator	period	Sum of age disaggregates	
PMTCT_STAT Total Numerator	Number of pregnant women with known	Sum of age and status disaggregates	
	HIV status at first antenatal care visit		
	(ANC1) (includes those who already knew		
	their HIV status prior to ANC1)		
PMTCT_STAT	Number of pregnant women attending	Sum of Known at Entry Positive age	
KnownatEntry_POSITIVE	ANC for a new pregnancy who were	disaggregates	
	tested and confirmed HIV-positive at any		
	point prior to the current pregnancy		
	should be reported as known positive at		
DEATOT CTAT	entry.	Compact Name of Alamatica di Al	
PMTCT_STAT	The number of women attending ANC1	Sum of Newly Identified Negative age	
Newlyldentified_Negative	who were tested for HIV and received a	disaggregates	
PMTCT_STAT	negative result. The number of women attending ANC1	Sum of Newly Identified Positive age	
Newlyldentified_POSITIVE	who were tested for HIV and received a	disaggregates	
itewiyidentined_FO3111VE	positive result.	uisaggi egates	
PMTCT_STAT_POS	Number of pregnant women with known	The sum of PMTCT_STAT New Positives	
Total Numerator	HIV positive status at first antenatal care	and Known at Entry Positives.	
	visit (ANC1) (includes those who already	,	
	knew their HIV positive status prior to		
	ANC1)		

PP_PREV						
PP_PREV	Number of priority populations reached	Sum of age/sex disaggregates				
Total Numerator	with standardized HIV prevention					
	intervention(s) that are evidence-based					
	PrEP_CURR					
Total Numerator	Number of individuals that received oral	Sum of age/sex disaggregates				
	PrEP during the reporting period					
	PrEP_NEW					
Total Numerator	Number of individuals who were newly	Sum of age/sex disaggregates				
	enrolled on oral antiretroviral pre-					
	exposure prophylaxis (PrEP) to prevent					
	HIV infection in the reporting period					
	SC_ARVDISP					
SC_ARVDISP	The number of months of treatment	Total Months of Treatment =				
Month of Treatment Proxy	included in each ARV bottle dispensed.	(30-count bottles x 1)				
	30-count bottle = 1 month of treatment	+ (90-count bottles x 3)				
	60-count bottle = 3 months of treatment 180-count bottle = 6 months of treatment	+ (180-count bottles x 6)				
	180-count bottle = 6 months of treatment					
	Adult drug categories where the pill count					
	is not specified refer to 30-count bottles.					
	Pediatric drug categories and "Other" are					
	excluded from this calculation.					
	TB_ART					
TB_ART	Number of registered TB cases with	Equal to TB_STAT_POS				
Total Denominator	documented HIV-positive status during					
	the reporting period. (TB_STAT_POS)					
TB_ART	Number of TB cases with documented	Sum of ART Status by Age/Sex				
Total Numerator	HIV-positive status who start or continue	disaggregates				
	ART during the reporting period					
TB_ART Coverage	Proportion of HIV-positive new and	TB_ART numerator				
	relapsed TB cases on ART during TB	TB_ART denominator				
treatment						
TD DDEV	TB_PREV	Comp of ADT Short by Agg/Cay				
TB_PREV Total Denominator	Number of ART patients who were initiated on any course of TPT during the	Sum of ART Start by Age/Sex disaggregates.				
Total Denominator	previous reporting period	uisaggi egates.				
TB_PREV	Among those who started a course of TPT	Sum of ART Start by Age/Sex				
Total Numerator	in the previous reporting period, the	disaggregates.				
. o tar riamerator	number that completed a full course of	alsaggi egatesi.				
	therapy (for continuous IPT programs, this					
	includes the patients who have completed					
	the first 6 months of isoniazid preventive					
	therapy (IPT), or any other standard					
	course of TPT such as 3 months of weekly					
	isoniazid and rifapentine, or 3-HP).					
TB_PREV Coverage	Proportion of ART patients who started on	TB_PREV numerator				
(TPT Coverage)	a standard course of TB Preventive	TB_PREV denominator				
	Treatment (TPT) in the previous reporting					
	period who completed therapy					
	TB_STAT					
TB_STAT	Total number of new and relapsed TB	Sum of age/sex disaggregates				
Total Denominator	cases, during the reporting period					

TB_STAT Total Numerator	Number of new and relapsed TB cases with documented HIV status, during the	Sum of age/sex/status disaggregates
TB_STAT_NEG Newlyldentified_Negative	reporting period Number of new and relapsed TB cases with documented HIV negative status,	Sum of age/sex/status disaggregates, negative
TB_STAT_POS	during the reporting period Number of new and relapsed TB cases with any documented HIV positive status (both new and known at entry), during the	Sum of age/sex/status disaggregates, known at entry positive and newly identified positive
TB_STAT_POS KnownAtEntry_Positive	reporting period Number of new and relapsed TB cases with documented HIV positive status that was known prior to entry, during the reporting period	Sum of age/sex/status disaggregates, known at entry positive
TB_STAT_POS Newlyldentified_Positive	Number of new and relapsed TB cases with documented HIV positive status due to a new test, during the reporting period	Sum of age/sex/status disaggregates, newly identified positive
	TX_CURR	
TX_CURR Total Numerator	Number of adults and children currently receiving antiretroviral therapy (ART)	Sum of age/sex disaggregates
Patients receiving MMD	Patients that pick up 3 or more months of anti-retroviral drugs at one visit (i.e., multi-month dispensation or MMD)	Sum of MMD by age/sex disaggregates, 3-5 months and 6 or more months
TX_NET_NEW	The quarterly net increase or decrease in ART patients.	TX_CURR current quarter - TX_CURR previous quarter by age/sex group. Note: TX_NET_NEW calculations across time periods where age bands have changed (such as between FY18 Q4 and FY19 Q1) may need to be calculated manually.
Net New Needed	The total number of net new on treatment needed per year to reach 90% by 2020	[(PLHIV*.90) - TX CURR SUBNAT] # of years until goal where TX_CURR_SUBNAT is the host- country reported TX_CURR at the relevant subnational level.
Continuity of Treatment Proxy	A measure of the overall gain or loss in patients compared to the expected number of patients of treatment. The expected number of patients on treatment assumes 100% continuity of treatment for both newly enrolled (TX_NEW) and previously enrolled (TX_CURR) patients.	1 + (TX NET NEW*4) - (TX NEW)*4 [TX_CURR - TX_NET_NEW + (TX_NEW*4)] This can be translated to: 1 + Overall loss or gain Expected TX_CURR where expected TX_CURR assumes 100% continuity of treatment for both newly enrolled (TX_NEW) and previously enrolled (TX_CURR) patients.
	TX_ML	
Total Numerator	Number of ART patients (currently on ART or newly initiating ART) with no clinical contact or ARV pick-up for greater than 28 days since their last expected clinical contact or ARV pick-up	Sum of Outcome by Age/Sex disaggregates.

TX_NEW			
Total Numerator	Number of adults and children newly	Sum of Age/Sex and Age Aggregated/Sex	
	enrolled on antiretroviral therapy (ART)	disaggregates	
Linkage Proxy	Estimate of the percentage of people who	TX NEW	
	test HIV positive and are linked to	HTS_TST_POS	
	treatment. This metric is not calculated at		
	the individual level.		
	TX_PVLS		
Total Denominator	Number of ART patients with a VL result	Sum of Age/Sex/Indication and Age	
	documented in the medical or laboratory	Aggregated/Sex/Indication disaggregates.	
	records/LIS within the past 12 months.		
Total Numerator	Number of ART patients with suppressed	Sum of Age/Sex/Indication/HIVStatus and	
	VL results (<1,000 copies/ml) documented	Age Aggregated/Sex/Indication/HIVStatus	
	in the medical or laboratory records/LIS	disaggregates.	
	within the past 12 months		
Viral Load Suppression	Percentage of ART patients with a	TX_PVLS numerator	
Coverage	suppressed viral load (VL) result (<1000	TX_PVLS denominator	
	copies/ml) documented in the medical or		
	laboratory records/laboratory information		
	systems (LIS) within the past 12 months		
Viral Load Test Coverage	Percentage of patients eligible for viral	TX_PVLS denominator	
	load testing who have received a viral load	(TX_CURR from 2 quarters prior)	
	test. Length of time on treatment may		
	vary by ART regiment and/or national		
	guidelines.		
	TX_RTT		
TX_RTT	Number of ART patients who experienced	Sum of age/sex disaggregates	
Total Numerator	IIT during any previous reporting period,		
	who successfully restarted ARVs within		
	the reporting period and remained on		
	treatment until the end of the reporting		
period.			
TV TD	TX_TB	Course of Chart of ADT has Course as Describ has	
TX_TB	Number of ART patients who were	Sum of Start of ART by Screen Result by	
Total Denominator	screened for TB at least once during the	Age/Sex	
TV TD	semiannual reporting period.	Sum of Current/Now on ADT by Age/Say	
TX_TB Total Numerator	Number of ART patients who were started on TB treatment during the semiannual	Sum of Current/New on ART by Age/Sex	
iotal Numerator	reporting period.		
	VMMC_CIRC		
Total Numerator	Number of males circumcised	Sum of Age disaggregates	
VMMC_CIRC	Number of males who received a	Sum of FollowUp/Surgical, within 14 days	
Follow-up Total	circumcision and reported a follow-up	+ FollowUp/Surgical, not within 14 days +	
ronow-up rotai	status	FollowUp/DeviceBased, within 14 days +	
	Status	FollowUp/DeviceBased, not within 14 days	
VMMC_CIRC	FollowUp/Surgical: Number of males who	Sum of FollowUp/Surgical, within 14 days	
Follow-up Surgical	received a surgical circumcision and	+ FollowUp/Surgical, not within 14 days	
Tollow-up Surgical	reported a follow-up status	(Note: "Within 14 days" is abbreviated as	
	reported a follow-up status	"Yes" while "Not within 14 days" is	
		abbreviated as "No".)	
VMMC_CIRC	FollowUp/DeviceBased: Number of males	Sum of FollowUp/DeviceBased, within 14	
Follow-up Device Based	who received a device-based circumcision	days + FollowUp/DeviceBased, not within	
	I WITH TECEIVER A REVICE-DASER CITCUITICISION	i days + i dildwdp/ Devicebaseu, ildt Withill	
rollow-up Device Baseu		14 days (Note: "Within 14 days" is	
rollow-up Device Baseu	and reported a follow-up status	14 days (Note: "Within 14 days" is	
Pollow-up Device Baseu		14 days (Note: "Within 14 days" is abbreviated as "Yes" while "Not within 14 days" is abbreviated as "No".)	

APPENDIX C: DQA OF NATIONAL AND PARTNER HIV TREATMENT AND PATIENT MONITORING SYSTEMS

The following appendix is an excerpt from the "Data Quality Assessment of National and Partner HIV Treatment and Patient Monitoring Systems" implementation tool. This tool was developed in collaboration with WHO, UNAIDS, the Global Fund, and PEPFAR to ensure that there is one agreed upon methodology for conducting data quality assessments of treatment numbers. For more information, tools, and examples: please visit the following link: https://www.who.int/hiv/pub/toolkits/hiv-data-quality-assessment/en/

The objectives of DQA are:

- 1) to assess the quality of reported data by using standard indicator definitions to recreate the reported numbers for selected indicators and compare with the numbers reported by the national data collection system, such as DHIS2 (District Health Information Software), and by partners;
- 2) to verify the quality of and to improve the reported HIV patient monitoring data and systems at the facility level;
- 3) to cross-validate a sample of patient records and manually count patient records and describe any systematic data quality challenges with applied indicator definitions and data recording and to recommend actions to improve data quality;
- 4) to determine the percentage of people receiving ART nationally over- or undercounted (and subnationally when feasible or the country needs this) and use this to reset the numbers at both the site level and within the national data collection system in addition to ensuring accurate reporting in any reporting systems moving forward; and
- 5) to update national reporting data and national epidemiological estimates for improved planning.

The DQA requires six steps:

- 1) Setting up a country-based implementation team of stakeholders to agree on the scope and methods and to support the implementation and dissemination of the results of the DQA;
- 2) To agree on the sampling required and the indicators to include in the assessment and to finalize the site-level instruments:
- 3) Assessing at the site level to collect data, including assessing the HIV patient monitoring system and recreating the numbers of people receiving and initiating ART;
- 4) Conducting a desk review to identify challenges in national reporting (can take place simultaneously with step 3);
- 5) Analyzing the results and resetting the site-level and national numbers of people receiving and initiating ART; and
- 6) Developing a communication strategy and disseminating the updated values.

A two-stage phased approach for implementing a DQA is recommended to assist countries in giving priority to scaling up DQA activities over time and to prepare countries to implement larger-scale DQA when significant data quality issues are identified or when the country needs or wants to review and adjust treatment data at the subnational level.

The scope of the two phases is as follows.

- Phase 1: in the initial phase, the DQA will be implemented within a nationally representative number of ART sites in which the six steps indicated above will be implemented with a view to validate the number of people on ART and if necessary reset the national ART number as needed, as well as strengthen the overall HIV patient monitoring system.
- Phase 2: implementation of the second phase DQA is in response to identified DQA challenges in the phase 1 DQA which warrant further investigation and review of HIV treatment data in a larger number of ART sites or within the context of implementing a DQA strategy in which DQA activities are scaled up over time. Countries completing the first phase of DQA and finding a verification factor (recreated/reported times 100) of less than 90% or greater than 110% within the sample should transition to the second phase in which the exercise is expanded to additional ART sites for an overall representation of 80% of the people currently receiving ART for the reporting period being reviewed.

This should be done for a more in-depth review of data quality and to reset ART numbers at these sites and the site-level systems as needed following the same steps identified above. This second phase can be conducted by the Ministry of Health and implementing partners with site staff.

In addition, with larger site sample sizes, countries can also consider analyzing and adjusting subnational ART data based on country need and interest in this phase.

DQA Step 1: Set up a multi-stakeholder implementation team

Institutionalizing routine assessment and monitoring of the quality of reported data is an integral part of an effective HIV program. Data quality is especially important given the use of this data to plan for program implementation, the use of global resources and to affirm progress towards epidemic control. As such it is critical there is full ownership and support for DQA from Ministries of Health and partners. Within this context, the specific roles and responsibilities of country stakeholders are detailed below.

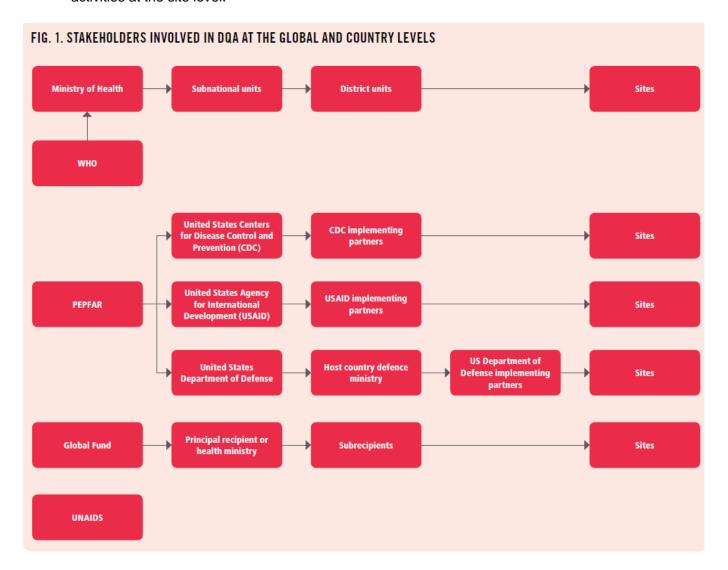
Before starting any data collection or review processes, the Ministry of Health and the country team will inform other national and local authorities, such as the district health office, of this assessment and engage them, seeking their involvement in the data validation activities and other subsequent activities to improve data quality.

Roles and responsibilities

- Ministries of Health: Ministries of Health are responsible for leading the implementation and overall coordination of the DQA in collaboration with partners, including PEPFAR, the Global Fund, WHO and UNAIDS.
- WHO: WHO will coordinate changes to the guidance on DQA to ensure consistency in implementation across all partners. In addition, WHO will provide technical support to Ministries of Health for implementation and convene stakeholders to support the Ministry of Health on using the results and data and improving the system as necessary.
- <u>PEPFAR:</u> PEPFAR headquarters staff will provide technical assistance to interagency country teams for the development of their specific DQA protocols. In addition, some in-person technical support will be provided from PEPFAR headquarters staff.
 - PEPFAR field staff from each of the PEPFAR-supported agencies (such as the United States Centers for Disease Control and Prevention, United States Agency for International Development and Department of Defense) are required to participate in planning and implementation of the DQA. PEPFAR field teams should work within the interagency country team to select sites from all ART sites in the country and draft the DQA schedule, draft notification letters to relevant stakeholders and notify implementing partners and site staff before DQA visits. PEPFAR field staff should also participate in developing the final DQA report and remediation plan and should ensure that implementing partners and sites receive additional technical assistance and remediation, as necessary. Lastly, PEPFAR field staff should coordinate with Ministries of Health to ensure that divergent numbers identified in PEPFAR-supported sites are corrected in the health ministry reporting system and are reported correctly at the next PEPFAR quarterly reporting cycle.
- Global Fund: The Technical Advice and Partnerships Department of the Global Fund Secretariat will work closely with the country teams for respective countries to support the implementation of DQA and the use of the findings for programs.
 The Global Fund will also provide funding and technical assistance for implementing DQA by mobilizing technical resources in the monitoring and evaluation technical assistance pool, local Global Fund agents and quality assurance providers for health facility assessments and data quality reviews. The Global Fund country teams will coordinate with national AIDS programs and in-country partners to ensure that the correct national numbers are used for quantifying ARV drugs, laboratory reagents and key performance indicators.
- <u>UNAIDS</u>: UNAIDS will support its national counterparts responsible for ART reporting to ensure partner buy-in and alignment with the adjustments. In addition, UNAIDS will support country estimates

teams to adjust their current and historical numbers of people receiving ART used in their Spectrum models to reflect the DQA results and produce accurate epidemiological estimates.

- <u>Interorganizational country team:</u> The interagency country team includes the Ministry of Health, UNAIDS, WHO, PEPFAR, the Global Fund and other representatives or stakeholders based in the country that will work collaboratively to carry out the DQA. Within this group, one or more individuals should be chosen as the team leads to oversee the assessment teams and take a leadership role in the site selection, assessment and remediation.
- Providers of ART (referred to as implementing partners by the United States Government):
 Implementing partners will work alongside the country team to support implementation of the DQA at sites they are supporting, including facilitating communication regarding the assessment and DQA activities at the site level.



DQA Step 2: Decide on the sampling frame and indicators and finalize the instruments

A key aim is to implement a sampling frame that is practical and implements objectives 1 and 2 and provides results for objectives 4 and 5 of DQA, to provide coordinated national and partner-specific assessment. The primary sampling framework will therefore implement initial stratification by three domains:

 National representation: to validate and correct as required the national numbers of people receiving and initiating ART

- PEPFAR-supported sites: to validate PEPFAR-supported sites, including specific implementers as required; and
- Potentially Global Fund–supported districts if relevant: to assess districts supported by the Global Fund (if these are not distinct, the national strata can be used).

Within these domains, and given the needs of the government and the availability of funds and timing, additional strata can be sampled if required, including:

- By facility type or facilities with paper versus electronic patient monitoring records;
- Of particular programmatic importance: for example, two or three districts might be oversampled to meet the particular needs of a partner or meets the concerns of the Ministry of Health; and
- To measure the reporting adjustments at the subnational level (recommended for the second phase of DQA).

This should be balanced against the sample size implications of increasing the number of strata. In implementing the sampling approach, the following steps are followed.

- I. Create a sampling frame: a list of all ART sites nationally. In the second phase of DQA, countries may consider disaggregating this list by subnational unit (such as region or district). The sample frame should include the following information:
 - a. Site name and location, such as province, district, etc.;
 - b. The number of people currently receiving ART in the past calendar year to validate the primary indicator of currently receiving ART;
 - c. The number of new ART initiators in the most recent reporting time frame (such as quarter or year) to validate the indicator of new ART initiators;
 - d. Domains (such as PEPFAR support, Global Fund support, etc.); and
 - e. Any additional strata of interest (such as facility type, paper versus electronic, etc.).
- II. Decide on the number of ART sites to be sampled nationally and by strata in phase 1. This is a country decision usually based on the objectives of the DQA, feasibility, cost and whether the objective is to develop a correction factor, achieving an acceptable relative margin of error at the national and subnational levels and within specific strata of interest. The interorganizational country team should determine the appropriate sample size based on country priorities for the specific objectives of the DQA and precision of the desired estimates, available resources, feasibility and time considerations. Countries may assess data quality in a limited sample of sites to obtain understanding of data quality issues to determine whether a correction factor is needed or sites with 80% of the people receiving ART should have their numbers of people receiving ART reset. However, a relative margin of error of 10% for a 90% confidence interval is recommended as a minimum level of acceptable precision for the national correction factor for the number of people receiving ART (see subsection 3.5).
- III. ART sites should be selected for the assessment by probability sampling, such as simple random sampling, stratified random sampling, systematic random sampling or probability proportional to size sampling, in which size would be based on the number of people facilities reported to be receiving treatment. To obtain a national correction factor, a qualified statistician should perform the sampling of sites and the country team should archive all the programs and/or tools used to select the sites, specifically the sampling frame, site selection probabilities and relevant design information, since certain designs require the use of sampling weights during the analysis phase.
- IV. Some countries may have sites that are very small (such as fewer than 100 people receiving ART) or may be difficult to access because of geographical remoteness or political instability. In these cases, the interorganizational country team may consider excluding some or all of these sites from the evaluation because of logistical considerations. In general, if these sites represent less than 10% of the population receiving ART in the country, countries may choose to exclude these clinics from the sampling frame. In this case, the exclusion from the sampling frame needs to occur before site selection. The final report should include a list of all excluded facilities and reasons for their exclusion. The reported number of people receiving ART from these sites should not be adjusted using the ratio method, since these sites would not be part of the sampling frame and target population. These sites can be included in the second phase of DQA.

DQA Step 3. Site-level assessment

Site-assessment: For this activity in both phases 1 and 2, the interorganizational country team uses standardized processes to review existing information on people receiving ART that is routinely collected through facility- or community-based patient monitoring systems and site assessment tools. DQA activities use a set of standardized tools and data collection instruments (see the <u>annexes</u>) developed specifically for the treatment indicators, although these may be adapted to fit local contexts or to accommodate additional indicators. Data quality should be assessed at the sites for both treatment indicators (number of people currently receiving ART and number of people initiating ART) disaggregated by age and sex.

Selected facilities will be contacted to identify a date and time for the DQA visit. Countries may use their own template for notifying the sites of the visit and should include the following information: the purpose of the visit, proposed visit dates and a request for key staff to be present for the visit.

The site-level assessment visit will consist, at minimum, of the following activities:

- Introductory discussions with key staff of the site and implementing partners;
- Review and completion of informed consent;
- Review and completion of the patient monitoring system checklist;
- Site walk-through and assessment of record systems to determine patient and data flow from the point of initial data capture (patient files) to data aggregation and reporting (registers and monthly aggregate tools) and to identify gaps and opportunities to improve data quality;
- Recount of reported numbers for selected indicators disaggregated by age and sex and comparison against the numbers reported to the Ministry of Health routinely as well as PEPFAR, for example in DHIS2 and DATIM (Data for Accountability, Transparency and Impact Monitoring), which may include reviewing paper charts, registers, EMR systems, pharmacy records or other record systems;
- Cross-validation of a sample of paper charts, registers, EMR systems, pharmacy records or other record systems; depending on the result, a physical count using patient charts should be conducted if needed; and
- Outbrief with key site and implementing partner staff to summarize key findings from the visit.

Past experience with implementing DQA in countries indicates that one site per day on average is feasible for completing these activities. In terms of human resource, cost and time requirements, this varies significantly according to the number of facilities sampled and patient files reviewed as well as the geographical distribution of facilities and country context. As broad guidance, however, a recent exercise implemented in 84 facilities required a team of 31 data collectors and supervisors over 25 days and 24 data entry clerks over 20 days.

II. **Data collection and analysis:** To assure the quality of collected data for review interorganizational country teams are expected to apply standard data quality assurance practices during data collection. This includes double data entry when possible or having two teams enter a sample of the data to check the quality. At the least, data capture will be conducted in pairs with one partner monitoring the data entry of the other. This will ensure that the data collection team is not introducing any error during the review process. The process for each activity is outlined below.

Primary activity (required):

Recreating selected indicators and validating the report:

- a. Site staff members first describe the site's data systems, reporting process and methods for calculating each indicator during the discussions.
- b. The assessment team calculates the selected indicators according to the current definitions, attempting to replicate the procedures used by each site to aggregate and report quarterly totals. If sites report the indicator using a definition that differs from the standard definition, this alternative definition will be known as the site definition and will be documented using the site questionnaire. The reporting and site method for the indicator should be used when recreating the reported number. However, if time and other constraints are present, recreating the standard definition is the priority activity.

- c. The recreation of the selected indicators should use the same data source the sites use to report the indicator. For instance, if the sites use the ART register to report the number of people currently receiving ART, the recreation should also use the ART register. Some sites may use the patient charts or other data sources, such as ARV drug pick-up records to report on the number of people currently receiving ART. If this is the case, the recreation should be based on the tools used by the site for reporting.
- d. This recreation may include computing patient tallies and confirming results from facility registers, patient databases, pharmacy logs and laboratory records and should review the most recently reported data.
 - i. When recreating indicators in facilities with an electronic database, and where indicators were calculated by the site using that electronic system, ask the site staff or database manager for the software report or query used to run the calculations, and validate the consistency of that query with partner and/or Ministry of Health definitions for the respective indicator, when possible. Reports are often routine and so definitions and queries used at sites will often be the same across sites using the same electronic systems.
 - ii. A random sample of inactive patient charts (such as 10 charts) should be selected and reviewed to assess misclassification and determine how many may actually still be active. If this review identifies issues with the classification of inactive patient charts, physically counting patient charts should be considered (as described in the section on other data validation activities).
- e. The assessment team then compares the calculated results from the reported and site (if this exists) method recreation with the reported value and discuss differences (if any). The measure for comparison will be the verification factor (recreated/reported times 100) and confidence interval, which explains how much of the reported data can be verified. A verification factor within 90% to 110% is within acceptable levels but should still be recorded, reported and reviewed by the Ministry of Health and country team to adjust national ART data.
- f. Discrepancies between the reported and recreated values (percentage difference) are computed, described and discussed with each site. To the extent possible, the reasons for possible differences between the values computed during the site visit and the values reported by that site are further investigated and described (see other data validation activities for the details of methods that can be used). If immediate remediation is needed, action plans should be developed with the sites and options for correcting the data should be discussed.

To support the primary data validation activity and implement the final step of assessing the discrepancies between reported and recalculated ART numbers, at least one of the data validation activities below should be conducted alongside the DQA. These activities will inform the DQA by providing additional information on the completeness and accuracy of the data sources and reporting tools.

Other data validation activities:

- <u>Site-level cross-validation</u>: the process of checking the completeness and accuracy of site level source documents by cross-referencing identified data elements in routine reporting source documents (typically patient charts) with other reporting documents, such as the ART register, pharmacy records or EMR system.
 - a. The assessment team randomly samples a number of patient charts from the ART register beginning with the start of the time period being reviewed. Assessment teams should define the number of charts to be selected and the specific sampling method (such as every fifth person) during the planning stages of the assessment.
 - b. The following are options for selecting the number of charts.
 - i. Select 10% of the charts from active patients receiving treatment. If at least 10% of the charts reviewed are inconsistent with the register, an additional 10% of patient charts are reviewed to better understand the consistency. For example, if 1000 people are active, then 10% (100/1000) of the charts should be reviewed. If 10 or more charts are inconsistent with the register, then the number of charts reviewed is increased by 100.

- ii. A random sample of charts may be selected to estimate the completeness and accuracy with a high degree of statistical precision (narrow confidence interval). This often requires a larger sample size and can be calculated using a sample size calculator. For instance, the HIVQUAL sampling method could be used.
- c. Selected data elements such as the last ARV drug pick-up date and last clinic visit will be compared between data sources (such as ART register, EMRs, pharmacy records etc.) using a data verification tool, which will be adapted to the country data systems. The number and types of data elements to be reviewed will be determined by the country team.
- d. The data collected will be used to calculate the percentage of discordance between the source document (patient charts) and other data from reporting tools such as the pharmacy system, EMRs and/or ART register.
- e. For this activity, teams have access to patient records and charts or personally identifying health information, and the teams therefore apply a standardized practice to data extraction, making sure to cover the name, age, address and phone number of each patient. The patient identifiers such as name, date of birth and sex are used to identify the records for this activity, confirming the same patient across different data sources. These identifiers are not removed from the facility and are not part of the data collected. The identifiers are destroyed before leaving the health facility. Only aggregated data are captured. All data abstraction occurs in a private area, away from patients, and covered (such as closing the folder) if patients are present.
- f. This activity seeks to determine agreement (and the percentage difference) among reporting tools at the same site, to describe reasons for the discrepancies observed and to make recommendations, if possible, for improvement.
- 2. Physical count using patient charts: in instances where the validity of the indicators produced from site-level reporting tools or from cross-validation are of significant concern, the patient files can be checked and physically counted to confirm the "actual" total of people actively receiving ART. Examples of when a physical count might be beneficial include: when source documents used for reporting appear to be significantly incomplete or when there are larger data quality concerns, such as issues with appropriately accounting for people experiencing interruption in treatment (IIT) and/or deaths.
 - g. The assessment team should identify patient charts that fall into the following categories and review the charts to confirm the patient status and count the patients whose charts or medical records fall into each category (the definition of these categories may vary from country to country).
 - i. Active: people actively receiving ART: currently have enough medication that will last until their next scheduled visit.
 - ii. Missed appointment: missed their last appointment but are within seven days of their missed appointment.
 - iii. Defaulters: missed their appointments but do not qualify as IIT within the threemonth window following their missed appointment.
 - iv. Interruption in treatment: missed appointments and are outside the three-month window following their missed appointment.
 - v. Transfer out: initiated care and treatment at the current facility.
 - vi. Deceased: died.
 - ii. Transfer in: initiated care and treatment services at another health facility.
 - h. People who are deceased, transferred out or experienced interruption in treatment are not considered actively receiving ART. All other people are considered active.
 - i. People may also be actively visiting the facility during the physical recount, so their charts may not be in the file room or charts may be kept in other locations within the health facility such as tuberculosis, maternal and child health clinics etc. The assessment team should ensure that a comprehensive chart count and review is performed.
 - j. The count of people actively receiving ART should be compared with the number reported by the clinic.

- k. The number of people actively receiving ART reported may differ from the physical recount. However, this number should be within acceptable error bounds because of flow in and out of the facility.
- 3. <u>Interruption in treatment (IIT) assessment</u>: in facilities that utilize electronic systems for patient monitoring and tracking, queries on recent interruptions in treatment can generate a list of patients meeting the IIT criteria. Verification of IIT status in the patient chart can provide an additional opportunity for validating the accuracy of the electronic system.
 - I. The assessment team works with site staff to query the electronic system to generate a list of people that have been marked as IIT based on standard definitions.
 - m. The assessment team pulls each person's chart from the list generated and confirms whether the person is still actively receiving treatment based on chart documentation. In some cases, the pharmacy system might need to be queried as well, since people might bypass clinical visits but still pick up medication from the pharmacy.
 - n. People misidentified as IIT will be totaled and used to calculate a percentage of variance.

Assessing and correcting errors in the reported data that result in incorrect counts of people receiving treatment at sites because of interruptions in treatment, transfer out and death using one of the latter two data validation activities above is a critical step for adjusting the national ART data.

The assessment teams use standardized data collection sheets to collect qualitative and quantitative data from each site. All quantitative information is consolidated using tables (spreadsheets) and shared among participating staff. Implementing partners are asked to maintain the results of all DQAs in a centralized database to demonstrate routine monitoring of data quality and quality improvement over time.

The assessment team works with site-level staff to summarize the results and identify the potential root causes of poor data quality at that site. The results will be used to develop site-specific action plans for improving the quality of data and correcting the problems discovered in the activity. The lessons learned will be summarized across all sites and shared during quarterly meetings with the Ministry of Health and partners.

DQA Step 4. Desk review of ART data submitted to the national level

A desk review of the quality of existing ART data reported to the national level should be undertaken to evaluate the dimension of data quality. At a minimum, aggregated ART data at the national level should be checked for the completeness and timeliness of ART reports, and this should be quantified. Monthly or quarterly reports on the number of people receiving ART reported by ART sites to the national level should be reviewed in addition to the number of submitted reports and the number of ART sites expected to report for the reporting period covered. Reports from previous years can also be reviewed for a longer-term view of reporting trends.

The desk review is intended to assess errors in reporting and aggregation caused by missing or delayed reports and, when feasible, duplicate reports. For the latter, if possible, EMRs should be used to estimate the number of duplicate reports because of silent patient transfer across ART sites and assess interruption in treatment at the national level.

DQA Step 5. Analyze the results and reset the numbers or people receiving ART for the site and nationally

Data management: The data collected and analyzed as part of this assessment will be shared by all partners and the Ministry of Health. These data may be collected using a combination of paper and electronic forms. Data that are collected on paper forms will be kept in the possession of the field team leads throughout the field exercise. Upon completion of fieldwork, team leads will be responsible for destroying all personal identifying data forms and transporting all aggregated data back to the main

office. All aggregated data will be entered into an electronic format such as Microsoft Access, Excel or similar software. The database used will be password protected and will be available on computers that are only accessible to the project team.

The data taken from the site will not include any patient identifiers. Patient identifiers may be used at the sites to identify charts. However, this information will be destroyed before leaving the site.

The data collected will be backed up on password protected and, where available, encrypted computers at the country office or the Ministry of Health. The results of the DQA will be shared with partners for activity monitoring purposes. However, the raw data files will not be distributed beyond the country team. The data collected on paper forms may be kept for up to five years and then destroyed.

II. Correction factor to apply to the national numbers of people receiving ART: A key output from the DQA is a quantitative understanding of the likely level of under- or overreporting of the number of people receiving treatment nationally during the assessment period. Misreporting of this number can arise from the following.

Incorrect reporting from the facility and aggregation at the national level. Aggregation of facility level reports to count the number of people receiving treatment at any given time can be subject to error if facility reports are delayed or missing and not adjusted for or if reports for the facility are entered in duplicate. This type of error can result in either over- or undercounting the actual number of people receiving treatment. The numbers of people receiving treatment should be corrected to account for missing facility reports or reports that have been mistakenly entered in duplicate. The desk review in step 4 assesses this.

Incorrect counting of people receiving treatment at the facility level. In addition to simple errors in aggregation of data between patient records and reporting forms, incorrect counts of the number of people receiving treatment may arise from a failure to properly define "currently receiving ART", from failure to remove people who have died or disengaged from care or who have transferred facilities or from incomplete or backlogged patient records, registers, charts or files. Errors of this type can result in either over- or undercounting the actual number of people receiving treatment at a facility. The correct number can be determined by recreating the reported number using patient records and registries (see subsection 3.3, Step 3: site-level assessment for details).

People who simultaneously seek care at more than one facility. The number of people receiving treatment can be incorrectly counted if people are simultaneously registered at and considered to be receiving treatment by two facilities.

This error will always result in over-counting the number of people receiving treatment. The correct number can be determined by comparing electronic records, where available, across facilities, reviewing possible matches to determine whether they are the same person and then assigning a single location for counting purposes. When this comparison can be done with only a subset of the people receiving treatment, a correction factor could be calculated and applied in addition to the correction factor from step i below, if there is agreement that the same level of duplication is occurring in facilities not included in the comparison. If insufficient information is available to determine the unique identity of individuals, this correction factor should not be used.

To the extent possible, all sources of errors should be considered when reporting on the number of people receiving treatment for the current and historical reporting periods.

The following steps are used to calculate that national reset value in the year in which the DQA was done.

Step i. Estimate the ratio of the number of people verified to be receiving treatment from the DQA to the number of people facilities reported to be receiving treatment and confidence interval using the method.

Step ii. Multiply the total number of people reported to be receiving treatment from the sites included in the sampling frame by the above ratio and by the upper and lower bound ratio estimates. This will yield adjusted national estimates along with an upper and lower bound estimate.

Step iii. Correct for duplication across facilities if possible (where comparison across facilities has been done using EMRs), by applying the cross-facility duplication adjustment to all sites. If duplicates are resolved at the time of the validation, the cross-facility duplication correction should only be applied to the numbers of people receiving treatment in sites without EMRs.

Step iv. If applicable, apply additional correction factors to the adjusted estimate.

The following steps are used to calculate the historical value in years before the DQA.

One approach to adjusting the previous year's data (assuming that errors in reporting are directly linked to patient load) is to identify the year since 2010 with the largest percentage increase in the numbers of people reported to be receiving treatment and then calculate an interpolated adjustment factor (either linear or exponential) for each year until the year before the DQA was done.

Other approaches could be considered based on whether the country believes that miscounting is likely to be associated with different partner-level support in clinics, the type of reporting system (paper versus electronic) or patient load at the clinic. These approaches would require historical understanding of how these facilities attribute changes over time.

DQA Step 6. Disseminating, notifying and reporting results

A primary aim of the work will be to adjust the number of people receiving ART at the facility level and further correct any strategic information used for planning and reporting. Clear documentation of the assessment, the results and the decision about the correction factor will be critical for explaining changes to ministry officials and development partners. The country report will therefore inform the process of updating estimates rapidly after the report is provided.

Once a nationally representative adjustment factor has been calculated, it needs to be reviewed and agreed by stakeholders. Clear and transparent messaging about the change in the values should be agreed by the interorganizational team and disseminated widely. The corrected treatment values for the year in which the review was done should be submitted through the UNAIDS Global AIDS Monitoring online tool for the year of the assessment.

The adjusted ART data also need to be corrected in the national (or subnational) Spectrum estimates file. This will require correcting the historical years as well as the current year. See the section above on national correction factors to determine how this is done.

Based on the findings from the above methods, the interorganizational country team will produce a brief report summarizing any systematic problems with defining indicators and data recording, reporting and aggregation from the facility to the national level (where relevant), data quality challenges and recommendations to improve the quality of aggregate data reporting and the system that generates the data in the future. This report should be shared with all stakeholders in the interorganizational country team, including implementing partners and Ministries of Health.

For more examples and templates to support your DQA, please visit: https://www.who.int/hiv/pub/toolkits/hiv-data-quality-assessment/en/

APPENDIX D: SITE AND SNU ATTRIBUTES AND EPIDEMIOLOGIC ESTIMATES

Overview: PEPFAR collects administrative, epidemiologic, and service-related data about facilities and subnational units (SNUs) that helps to better illuminate where services should be provided, where services are actually provided, who is delivering these services, and what is the service capacity. Some of these attributes are routinely collected in form of MER indicators (e.g., EMR_SITE), others are collected at the time a facility is added to a master facility list and subsequently DATIM (e.g., facility name, geographic coordinates), and others are collected during the annual PEPFAR planning cycle.

Through the collection of these data, PEPFAR strives to have more complete information available on service provision and facility infrastructure. Use of these data facilitates improved decision-making when country programs are determining what services should be targeted by geographic locations to the populations in greatest need of these services.

NEW: collected beginning in COP 2020

NEW: collected beginning with the FY 2020 MOH-Data Alignment Activity

Signature Domain Attributes: Signature domain data elements are those elements that can be used to identify and locate a site or SNU and are those data elements that should not change significantly over time. Much like a person's signature can ensure his or her identity; the signature domain attributes would ensure a health facility's identity.

Attribute	Definition	Points of Collection	Response Options
Unique Facility ID	Auto-generated, unique code that distinguishes one facility from another	Facility	Variable
Facility Name	Official, registered name of the facility	Facility	Variable
Geographic Coordinates	Physical location of the facility; represented as latitude and longitude	Facility	Variable
Administrative Areas	District, province, or other administrative levels	Country-Specific	Variable
Type of Facility	Classification of each facility by type	Facility	-Hospital -Primary Health Center -Health Post -Dispensary/Pharmacy -Standalone Laboratory -Mobile Health Clinic -Temporary Facility -Other Facility
Ownership or Managing Authority Multiple response options can be selected and analyzed for this attribute	Entity that owns (has exclusive legal rights to the facility) or manages (coordinates its service delivery) the heath facility	Facility	-Government: MOH -Government: Other -University -NGO or Non-Profit -Private -Faith-Based

Service Domain Attributes: Service domain data elements describe the basic services, infrastructure, and human resources at a facility; therefore, service domain data are critical for planning and resource allocation. Compared with signature domain data, these data tend to change more frequently, so greater effort is required to keep information current.

Attribute	Definition	Points of Collection	Response Options
SNU-Level Planning Prioritization	COP planning prioritization definitions as described in the COP guidance	PEPFAR Priority SNU-level (e.g., district)	-Attained -Scale-Up Saturation -Scale-Up Aggressive -Sustained -Centrally Supported -Sustained: Commodities -Not PEPFAR-Supported
Do the staff at this facility provide services such as HIV	Understanding community service provision conducted by facility-based staff	Facility	-Yes -No

testing, HIV treatment, and PrEP in the community?			
Clinic Hours	Hours that the clinic is open to provide HIV-testing and/or treatment services	Facility	-Standard shift (Standard workday as described by government) -Extended hours to accommodate evolving population health needs (e.g., men, adolescents) -24-hour
Special Interventions Site Tag #1 Include text entry field for name (e.g., HTS surge) and brief description of intervention	Tag to identify which sites are receiving intensified interventions or monitoring	Facility	Yes (selected only for those sites that are implementing special intervention, surge, etc.)
Special Interventions Site Tag #2 Include text entry field for name (e.g., HTS surge) and brief description of intervention	Tag to identify which sites are receiving intensified interventions or monitoring	Facility	Yes (selected only for those sites that are implementing special intervention, surge, etc.)
Special Interventions Site Tag #3 Include text entry field for name (e.g., HTS surge) and brief description of intervention	Tag to identify which sites are receiving intensified interventions or monitoring	Facility	Yes (selected only for those sites that are implementing special intervention, surge, etc.)
EMR_SITE	See EMR_SITE	Facility by Service Delivery Area	-Yes -No -N/A
FPINT_SITE	See FPINT_SITE	Facility by Service Delivery Area	Number of SDP by service delivery area
HRH Inventory	See Appendix G	Facility Community Above-Site	Variable by data collection level
HRH_STAFF_NAT	See HRH STAFF NAT	Facility	Number by Cadre: Clinical, Pharmacy, Laboratory, Management, Social service, Lay, Other HCWs

Epidemiologic Estimates:

Attribute	Definition	Points of Collection	Response Options
Population Estimates	Number of people living in a country or geographic area as determined via Census or other method of civil registration	National PEPFAR Priority SNU-level (e.g., district)	Total population estimate disaggregated by: Fine Age/Sex Coarse Age/Sex
PLHIV Estimates	Estimated number of people living with HIV infection as determined by using a survey or some other globally consistent estimation method	National PEPFAR Priority SNU-level (e.g., district)	Total number of adults and children living with HIV disaggregated by: • Fine Age/Sex Coarse Age/Sex
HIV Prevalence Estimates	Estimated proportion of the adult population living with HIV infection	National PEPFAR Priority SNU-level (e.g., district)	The prevalence of HIV in the adult population disaggregated by: Coarse Age/Sex Sex
KP Estimates	Estimated number of key populations living with HIV infection as determined by using a survey or some other globally consistent estimation method	National PEPFAR Priority SNU-level (e.g., district)	Number of people engaging in defined behaviors or belonging to defined groups, associated with increased risk of HIV infection disaggregate by: MSM FSW PWID Transgender people People in prisons or other closed settings

APPENDIX E: ILLUSTRATIVE ELIGIBLE SERVICES FOR ACTIVE OVC BENEFICIARIES (CHILDREN AND CAREGIVERS)

Overview: The table describes illustrative services for active OVC beneficiaries, both children and caregivers, organized by domain (HEALTHY, SAFE, SCHOOLED, and STABLE) and beneficiary segment eligible for the service. The "all children" column indicates that any child or adolescent may be counted if they receive the service and meet the other requirements for active status (i.e., a current case plan and at least quarterly monitoring). The "caregiver and child" column indicates the activity completed by the caregiver may be counted toward both the child and caregiver as it provides direct benefit to the child. Services with a mark in both one of the child columns and the caregiver columns indicate the activity may be provided to and directly benefit a child and/or a caregiver; if a caregiver receives such a service, it may only be counted towards the caregiver and not both the caregiver and the child (in contrast to activities checked in the "caregiver and child column"). This list while comprehensive is not exhaustive. For services that are not captured in the list, local USG funding agency approval must be received in order to count these services towards active OVC status and must be noted in the OVC_SERV narrative.

obt con	neficiary received directly from project, was facilitated to ain (e.g., transport subsidy, accompaniment), or has a impleted referral, for at least one of the following services each of the preceding two quarters:	All children	Infants and young children	Adolescents	Caregivers	Caregiver and child ¹		
	HEALTHY							
1.	Individual health insurance coverage or health access card	✓						
2.	Family health insurance coverage or health access card					✓		
3.	Insecticide Treated Mosquito net (ITN)	✓						
4.	Age-appropriate HIV treatment literacy (for CLHIV)	✓						
5.	Age-appropriate counseling and HIV disclosure support ²	✓			✓			
6.	HIV adherence support	✓			✓			
7.	Completed a referral for or was facilitated to obtain HIV-related testing (HTS, EID, TB, CD4 VL)	√			✓			
8.	Completed a referral for or was facilitated to obtain HIV (or related opportunistic infection) treatment and care	✓			✓			
9.	Completed a referral for or was facilitated to obtain STI treatment	✓			✓			
10.	Completed a referral for or was facilitated to obtain routine healthcare	✓						
11.	Completed a referral for or was facilitated to obtain emergency health care	✓			√			
12.	Structured PLHA support group	✓			✓			
13.	Completed a referral for or was facilitated to obtain Early Infant Diagnosis (EID)		√					
14.	Supplementary or therapeutic foods based on moderate or severe acute malnutrition status (per assessment, e.g., MUAC)		√					
15.	Completed a referral for or was facilitated to obtain immunization appropriate to age-based national protocol		✓					
16.	Regularly ³ tracked developmental milestones in HIV affected, HEU and infected infants and young children		√					
17.	Completed referrals for developmental support for HEU and HIV infected children		✓					
18.	Completed a referral for or was facilitated to obtain age-appropriate HIV prevention support, including PrEP, condoms and/or VMMC			√	✓			
19.	Completed a referral for or was facilitated to obtain age-appropriate women's health counseling and/or products, including condoms			√	√			

 $^{^1 \, \}text{Activity completed by the caregiver may be counted toward both the child and caregiver as it provides direct benefit to the child.} \\$

² Activity may be provided to and directly benefit a child and/or a caregiver. If a caregiver receives such a service, it may only be counted towards the caregiver and not both the caregiver and the child (in contrast to activities checked in the "caregiver and child column")

³ Regular participation should be defined based on the specific intervention and the level of participation required to derive the full intended benefit. Because some interventions can take more than a year to complete, the intervention does not have to be fully completed in the quarter to be counted.

Beneficiary received directly from project, was facilitated to obtain (e.g., transport subsidy, accompaniment), or has a completed referral, for at least one of the following services in each of the preceding two quarters:			Infants and young children	Adolescents	Caregivers	Caregiver and child ¹
20.	Completed a referral for or was facilitated to obtain substance abuse support by a trained provider			√	√	
21.	Completed a referral for or was facilitated to obtain perinatal care including PMTCT				✓	
22.	Household hygiene counseling and WASH messaging					√
	SAFE					
23.	Safety plan	√				
24.	Structured family group conferencing to prevent occurrence/ reoccurrence of child abuse, exploitation or neglect	√				
25.	Structured psycho-social support related to family conflict mitigation and family relationships					√
26.	Post-violence trauma-informed counseling from a trained provider	√			✓	
27.	Completed a referral for or was facilitated to obtain post-violence medical care	√			√	
28.	Project-filed report of suspected abuse to child protection office, police or other local authority	√				
29.	Emergency shelter/care facility or kinship care placement and monitoring for children	√				
30.	Emergency shelter/care facility					✓
31.	Legal assistance (e.g., attorney fees, transport, etc.) related to cases of maltreatment, GBV, trafficking, exploitation	√			√	
32.	Participated in structured safe spaces intervention			✓		
33.	Participated in evidenced-based intervention on preventing HIV and sexual violence			√		
34.	Caregiver participated in a structured, HIV-sensitive, evidence-based early childhood intervention with a trained provider					✓
35.	Caregiver participated in an evidence-based parenting intervention to prevent and reduce violence and/or sexual risk of their children					√
	SCHOOLED					
36.	Received regular assistance/ support with homework (e.g., homework club participation)	√				
37.	Received school uniform, books, or other materials	✓				
38.	Received bursary, tuition, school fees or fee exemption	√				
39.	Received assistance for re-enrollment (i.e., for drop-outs or teen mothers)	✓				
	STABLE					
40.	Legal & other administrative fees related to guardianship, civil registration, or inheritance					√
41.	Succession plan					✓
42.	Cash transfer or another social grant					✓
43.	Short-term emergency cash support					✓
44.	Evidenced-based food security intervention					✓
45.	Caregiver or adolescent regularly participated in a market-linked economic strengthening activity such as: a. financial literacy training b. business skills training c. entrepreneurship training and support d. agribusiness training e. women's economic empowerment f. savings groups			√		√

obtain (e.g., t completed re	eceived directly from project, was facilitated to ransport subsidy, accompaniment), or has a ferral, for at least one of the following services preceding two quarters:	All children	Infants and young children	Adolescents	Caregivers	Caregiver and child¹
g.	linkages to formal financial institutions (banks, credit unions, MFIS, etc.)					
h.	numeracy training					
i.	soft skills training (job readiness, borrower training, career planning, etc.)					
j.	small business support (business planning, market linkages, etc.)					
46. Safe shelter	r-related repair or construction					✓

APPENDIX F: GLOBAL OVC GRADUATION BENCHMARKS MATRIX

GLOBAL ORPHANS AND VULNERABLE CHILDREN GRADUATION BENCHMARKS MATRIX Updated 07-06-2018

This document provides information on the minimum global benchmarks for OVC graduation. Benchmarks are organized by domain (healthy, stable, safe, and schooled) and key objective.

"Graduation" occurs when a child and caregiver enrolled in a PEPFAR OVC program are deemed to have become more stable and no longer in need of OVC project-provided services. For caregivers and children 17 or under to be counted as graduated, all child and all caregiver beneficiaries in a household must meet ALL applicable (age and HIV status specific) graduation benchmarks established by PEPFAR for improving stability. Additional guidance and tools to facilitate implementation of these global minimum benchmarks is forthcoming.

1. DOMAIN - HEALTHY

1.1 KEY OBJECTIVE - INCREASE DIAGNOSIS OF HIV INFECTION

1.1.1. BENCHMARK: All children, adolescents, and caregivers in the household have known HIV status or a test is not required based on risk assessment

DATA SOURCES AND DEFINITIONS:

- Caregivers self-reported HIV positive or negative test results for children (0-9 years)/adolescents (10-17 years)
- For children without HIV status reported by caregivers, case manager has completed a PEPFAR approved HIV risk assessment for children/adolescent showing HIV test not indicated
- Caregivers self-reported HIV test results for HIV-Exposed Infants (HEI) at 18 months of age or at least one week after cessation of breastfeeding, whichever comes later
- Caregivers self-reported HIV positive or negative test results
- For caregivers without HIV status reported, the case manager has completed the PEPFAR HIV risk assessment showing HIV test not indicated

1.2. KEY OBJECTIVE - INCREASE HIV TREATMENT ADHERENCE, CONTINUITY OF TREATMENT AND VIRAL SUPPRESSION

1.2.1. (a) BENCHMARK: All HIV+ children, adolescents and caregivers in the household with a viral load result documented in the medical record and/or laboratory information systems (LIS) have been virally suppressed for the last 12 months.⁵

OR If viral load testing or viral load testing results are unavailable at clinic treating HIV+ beneficiaries, then:

1.2.1. (b) BENCHMARK: All HIV+ children, adolescents, and caregivers in the household have adhered to treatment for 12 months after initiation of antiretroviral therapy⁶

DATA SOURCES AND DEFINITIONS:

- ART clinicians confirmed that HIV+ caregivers/children/adolescents are virally suppressed or if viral load testing is unavailable, regularly attending appointments and picking up medications over the past 12 months; or
- HIV+ caregivers and caregivers of HIV children/adolescents self-report that they are regularly attending appointments and picking up medications over the past 12 months
- HIV+ caregivers and HIV+ adolescents 12 years and older self-reported that they have regularly taken medication without missing doses for the past 12 months.
- Caregivers for HIV+ children and adolescents younger than 12 years self-reported that children have regularly taken medication without missing doses for the past 12 months

1.3. KEY OBJECTIVE - REDUCE RISK OF HIV INFECTION

1.3.1. BENCHMARK: All adolescents 10-17 years of age in the household have key knowledge about preventing HIV infection

⁴ OVC may be aged 20 or under if they are completing secondary education or an approved economic intervention intended to secure the livelihood of an OVC aging out of the program

⁵ Beneficiaries whose earliest viral load test result was <12 months ago are ineligible to meet this benchmark.

⁶ Beneficiaries who initiated ART <12 months ago, and those with a break in adherence during the 12-month period, are ineligible to meet this benchmark.

DATA SOURCES AND DEFINITIONS:

- Adolescents aged 10-17 can describe at least two HIV infection risks in their local community, can provide at least one example of how they can protect themselves against HIV risk, and can correctly describe the location of at least one place where HIV prevention support is available.
- 1.4. KEY OBJECTIVE IMPROVE DEVELOPMENT FOR CHILDREN < 5 YEARS PARTICULARLY HIV EXPOSED AND INFECTED INFANTS/YOUNG CHILDREN
- **1.4.1. BENCHMARK:** No children < 5 years in the household are undernourished

DATA SOURCES AND DEFINITIONS:

- Case manager or health worker confirmed that children < 5 years had a mid-upper arm circumference measuring over 12.5cm and showed no sign of bipedal edema (e.g., pressure applied on top of both feet for three seconds and did not leave a pit or indentation in the foot)
- Clinician previously treating a child for malnutrition confirmed that child has a z score of > -2
- 2. DOMAIN STABLE
- 2.1. KEY OBJECTIVE INCREASE CAREGIVER'S ABILITY TO MEET IMPORTANT FAMILY NEEDS
- **2.1.1. BENCHMARK:** Caregivers are able to access money (without selling productive assets) to pay for school fees and medical costs for children 0-17

DATA SOURCES AND DEFINITIONS:

- Caregivers self-report that school fees for children and adolescents incurred over the past two terms were covered by caregivers using non-PEPFAR resources (e.g., Caregivers did not use PEPFAR-provided cash transfers or block grants or scholarships to pay school fees). Caregivers described where payment for the last two school terms for school-age children came from (e.g., household financial resources, government provided cash transfer, etc.), and the money to pay the expenses does not come from the selling of a productive household asset.
- Caregivers self-report that costs associated with medicines or transport to medical appointments for children, adolescents, and caregivers incurred over the past six months were covered by caregivers using non-PEPFAR resources (e.g., Caregivers did not use cash transfers provided by PEPFAR to pay medical costs). Caregivers described where payment for medical costs over the past six months came from (e.g., household financial resources), but the money to pay the expenses comes from a productive source and not from distress selling of household assets.
- 3. DOMAIN SAFE
- 3.1. KEY OBJECTIVE REDUCE RISK OF PHYSICAL, EMOTIONAL AND PSYCHOLOGICAL INJURY DUE TO EXPOSURE TO VIOLENCE
- **3.1.1. BENCHMARK:** No children, adolescents, and caregivers in the household report experiences of violence (including physical violence, emotional violence, sexual violence, gender-based violence, and neglect) in the last six months

DATA SOURCES AND DEFINITIONS:

- Children over 12 years, adolescents, and caregivers self-reported no experiences of abuse, neglect, or exploitation in the last six months
- Caregivers reported no experience of abuse, neglect or exploitation in the last six months for children under age 12 years in their care
- **3.1.2.** BENCHMARK: All children and adolescents in the household are under the care of a stable adult caregiver

DATA SOURCES AND DEFINITIONS:

- Caregivers identified by child/adolescents as their primary caregivers confirmed that they are adults (at least 18 years old), and have cared for and lived in the same home as the child/adolescent for at least the last 12 months
- 4. DOMAIN SCHOOLED
- 4.1. KEY OBJECTIVE INCREASE SCHOOL ATTENDANCE AND PROMOTION
- **4.1.1. BENCHMARK:** All school-age children and adolescents in the household regularly attended school and progressed during the last year

DATA SOURCES AND DEFINITIONS:

- School administrators confirmed that school-age children/adolescents are enrolled in school and have not missed more than 20% of school days per month during the last six months when school was in session
- School administrators confirmed that school-age children/adolescents progressed from one grade to the next grade or graduated in the last school year

APPENDIX G: HRH INVENTORY

HRH Inventory Description:

Every year PEPFAR invests well over one billion dollars to supplement the budgets of governments for human resources for health (HRH) and health worker staffing. The PEPFAR-supported health workforce is critical to PEPFAR's success and will remain so for countries as they seek to sustain epidemic control. Establishing and maintaining a deeper understanding of the PEPFAR-supported workforce, including where they are located, their roles and responsibilities, and related costs, is essential to using the health workforce effectively.

In FY21, PEPFAR will retire the MER indicator HRH_CURR and begin collecting HRH data via the HRH Inventory. The HRH Inventory is based upon HRH Inventories completed in more than 10 PEPFAR countries since 2017, which have been used for robust sector-wide performance monitoring and program planning. The HRH Inventory captures information at the individual PEPFAR-supported staff level, including a standardized job title, role, location, employment mechanism and compensation. Data collection through the HRH Inventory, along with more robust analysis and programmatic action, will allow PEPFAR to better capture the scope and nature of its staffing investments in order to optimize health worker utilization to advance epidemic control and inform sustainability planning once epidemic control is achieved.

Reporting Level: Facility, Community, Above-Site

Reporting Frequency: Annually

How to Use:

Many countries experience HRH shortages and/or imbalances by population density (e.g., HRH shortages in rural areas) that are not related to population health needs, including HIV epidemiology. Addressing density and distribution of HRH is important in increasing access to HIV services where they are needed. In many PEPFAR countries, there are overall shortages of HRH, particularly in rural and remote areas, leading to insufficient numbers of health workers according to internationally recommended levels (2.3 doctors, nurses, midwives/1,000 population). There are also countries where there is large overproduction of health workers, with medical unemployment in urban areas, and at the same time with shortages in rural areas. Furthermore, different types of health workers receive different types and amounts of support that may vary by geographic location, cadre, workload, and other factors. Understanding the ways in which different cadres are supported is important for mobilizing differential models of service delivery under different circumstances.

The HRH Inventory measures the number of PEPFAR-supported health workers who contribute to providing HIV services at facility and community sites. It allows us to track our level of support and continuously calibrate it based on impact. It also allows us, over time, to measure the transition from PEPFAR support to host country support. Data from the HRH Inventory can be analyzed in conjunction with other MER data to measure the alignment of staffing to targets in other programmatic areas. HRH Inventory data is also the basis for more advanced HRH analyses, including rationalization of health worker allocation using the Workforce Indicators of Staffing Need (WISN) and Prioritization and Optimization Analysis (POA).

How to Collect:

As with HRH_CURR, Data on the positions supported should be tracked by implementing partner's record-keeping systems, for example, personnel databases, human resources records, and financial records that show salary or stipend payments, including information on non- monetary support to volunteers. Leverage the same records and systems already in use to report dollar amounts for work plans and financial reporting, to identify PEPFAR support of HRH. For non-monetary supported personnel, partners should cross-reference expense reports and registers against the cadre types who received the corresponding non-monetary benefits. For example, receipts showing transportation allowances were provided to attend meetings could be cross-referenced with the attendance listed in the minutes for community lay workers.

Data Collection:

See the HRH Inventory Guidance for additional information on each field.

Section Name	Fields
Cover Sheet	Completion Date
	Operating Unit (OU)
	Funding Agency
	COP Year

(m	
	Fiscal Year
	Total Number of Positions
	Total Vacant Positions
	IP (Prime) Point of Contact
	Prime IP Contact Info
	Mechanism Name
	Mechanism ID
	MECH I: SubIP Org Name
	MECH I: Sub point of contact
	PEPFAR Support to Sites
	Site Management (Prime or Sub)
	Site Type
	Site Type
Individual HW Data	1 Domographics
individual HW Data	1. Demographics 1.1 Record Number
	1.2 Gender
	2. Employment
	2.1 Employment Title/Cadre
	2.2 Employed through IP or Sub
	2.3 Hiring Mechanism
	2.4 Implementing Mechanism ID
	2.5 Mechanism 1 LOE
	3. HRH Geography
	3.1 Sit at Site vs. Above Site
	3.2 HRH Reporting Level
	3.3 SNU1
	3.4 SNU2
	3.5 PSNU
	3.6 Facility or Community Site
	4. Roles and Responsibilities
	4.1 PEPFAR Program Area (primary)
	4.2 PEPFAR Program Area (secondary)
	4.3 Services to Beneficiaries
	4.4 Technical Assistance to Health Care Workers
	5. Compensation
	5.1 Amount of Annual Compensation (local currency)
	5.2 Fringe
	5.3 Annual Stipend, Allowance, Honorarium
	5.4 Non-monetary compensation from PEPFAR
	5.5 Any compensation from other than PEPFAR USG sources
	5.6 Any compensation from non-USG sources
	5.7 Total Reported Annual Compensation
	6. Comments
Site-Level Staffing Data	1. SNU5 Facility or Community
One Level Staining Data	2. Total Number of PEPFAR Vacancies at this site
	3. Total Number of Global Fund Staff
	4. Total Number of Government staff
	5. Number of Non- PEPFAR supported staff
	6. Number of clinical staff authorized to provide ART services
	7. Number of staff conducting HIV testing services
	8. Number of staff linking PLHIV to Care and Treatment
	Number of staff performing laboratory testing
	10. No. of staff distributing ART and other Medications
	11. No. of staff supporting continuity of treatment for patients in care
	12. Comments/Notes

APPENDIX H: MONITORING MORTALITY AMONG PLHIV

A robust civil registration system that provides high quality, directly measured HIV-related mortality data is the best way to monitor mortality. As recommended in the United Nations Statistics Division (UNSD), Principles and Recommendations for a Vital Statistics System for every death, civil registration systems should collect information such as date and cause of death (COD), age, sex and place of residence.

Any time activities to reach and reengage patients on treatment are conducted and it is concluded that an ART patient has died, the death should be reported into the formal civil registration system if it is established that this has not already been done. Where it has been done, in settings where death registration systems are active, it may be possible to link existing civil registration records of death and COD with ART patient records to ascertain those who have experienced an interruption in treatment (IIT).

PEPFAR teams should work collaboratively with their Ministries of Health in conjunction with civil registration authorities (often located within Ministries of Interior or Home Affairs) to enhance civil registration and vital statistics systems and to establish consistent procedures for collecting and linking mortality data (i.e., to ensure the same data elements are collected for matching purposes). WHO guidance is available to help countries establish or strengthen civil registration systems. CDC has a team dedicated to strengthening CRVS systems internationally, within the National Center for Health Statistics (NCHS), which is available to provide technical assistance.

Deaths among ART patients that occur in the health facility: Deaths occurring within the health facility should be immediately recorded in the ART register and/other relevant tracking register, which may or may not already include cause of death. The Medical Certificate of Death and Cause of Death (MCCD) should be filled to ascertain COD and is also a data source for obtaining mortality-related data for patients who died in the facility. If filled according to WHO/ICD guidelines, and coded correctly, the underlying cause of death (UCOD) will be identified. When filled correctly, the MCCD will also include a sequence of events leading to the immediate cause of death. It will also list conditions that are not in the causal chain but are related to the cause of death. If these are entered electronically (through the WHO DHIS mortality module or alternative electronic system), these fields (Part I, a-d, and Part II) can all be coded and/or searched.

MCCD forms are typically embedded in national death reporting forms, which include demographic information and other country-specific requirements for registration. Completed death reporting forms should be sent to the national registration authorities for legal registration. Even without COD, recording and reporting all deaths among HIV-infected patients, and the general population, as well as knowing mortality rates, etc., is valuable.

Deaths among ART patients that occur outside the health facility: Deaths that occur outside the facility should be confirmed by unambiguous report of family or close acquaintance (i.e., it should not be presumed). COD in community settings is commonly ascertained through verbal autopsy. Verbal autopsy is a method of gathering health-information about a patient that has died in order to determine their probable COD; it typically includes an interview with a caregiver to elicit known diagnoses, signs, and symptoms experienced by the deceased as well as an open narrative describing the circumstances of the death. Where a system for verbal autopsy is in place, PEPFAR teams should coordinate with local authorities to identify the best COD information available (e.g., reported conditions, open narrative, probable COD assigned). Where such a system is not in place, verbal autopsy could be introduced or, for purposes of this indicator, unvalidated family reporting can be accepted to determine cause of death. For more information on verbal autopsy, see the WHO verbal autopsy standards.

Caveats:

It is widely acknowledged that even where reporting is required, mortality data, especially cause of death, are often underreported or inaccurate. Where high quality MCCD is available, PEPFAR teams can expect to find UCOD according to the standard definitions provided. However, where systems are weak, teams may need to use whatever COD information is available for reference to best describe conditions co-existing at the time of death. For verbal autopsy, it should also be noted that since verbal autopsy results are generally considered valid only at the population level, teams are likely to be able to elicit information about conditions coexisting at the time of death rather than a specific UCOD. For reference, the National Center for Health Statistics at CDC

compiled a status table below, that describes the completeness of mortality and COD reporting in several PEPFAR countries.

Country	National death registration coverage rate, based on country	Source of National death registration coverage rate	National death registration with COD coverage rate (From either from MCCD or VA)	Source of National death registration with COD coverage rate	National death registration coverage rates, based on official UNSD Data	Year(s) for Official UNSD Data	Latest year that death registration data was submitted to UNSD from 2019 Population and Vital Statistics Report
Angola	-	-	-	-	-	-	-
Botswana	76.3%	http://www.statsbots.org. bw/sites/default/files/publications/Vital%20Statistic s%20%202015.pdf	-	-	75%	2014	2014
Burundi	=	-	-	-	-	-	-
Cameroon	=	-	-	-	-	-	-
Cote d'Ivoire	-	-	-	-	-	-	-
DRC	-	-	-	-	-	-	-
Eswatini	55%	Unofficial	40%		less than 75%	2010-2015	-
Ethiopia	-	-	-	-	-	-	-
Ghana	19% (2013)	http://www.statsghana.g ov.gh/docfiles/publication s/CRVS%20Assessment %20Report%20Final_%2 018.04.17.pdf	Limited	http://www.statsghana.g ov.gh/docfiles/publication s/CRVS%20Assessment %20Report%20Final_%2 018.04.17.pdf	25%	2014	2013
Kenya	41%	Report: Mortality Trends in Kenya 2012-2016: Cause of death, trends, and data quality (March 2018)	33.1% (with MCCD)	Report: Mortality Trends in Kenya 2012-2016: Cause of death, trends, and data quality (March 2018)	45.6%	2014	2016
Lesotho	-	-	-	-	less than 75%	2010-2015	2012
Malawi	<10%	Unofficial	<10%	Unofficial	less than 50%	2008	-
Mozambique	-	-	-	-	-	-	-
Namibia	88.5%	http://pubdocs.worldbank .org/en/18445146671115 4296/1617304-Namibia- ID4D-Web.pdf	-	-	70%	2008	
Nigeria	12.5%	Unofficial	-	=	-	-	=
Rwanda	30% (2014/2015)	NISR (2015), referenced in 2016 report: https://www.unicef.org/rw anda/RWA resources cr vscafinal.pdf	"practically no reliable CoD recorded"	https://www.unicef.org/rw anda/RWA resources cr vscafinal.pdf	less than 75%	2010-2015	2012
South Africa	96% (2011- 2016)	http://www.statssa.gov.z a/publications/P03093/P 030932016.pdf	92% (2015)	http://www.who.int/gho/m ortality burden disease/ registered deaths/en/	75-89%	2008	2014
Tanzania	~16% (2017)	Unofficial	8% (VS)	2018 article: http://www.vitalstrategies .org/vital- stories/tanzania-cause- 92-deaths-unknown- solution-better-data/	less than 75%	2010-2015	-
Uganda	<1% (2014)	https://www.globalfinanci ngfacility.org/sites/gff ne w/files/documents/Ugand a-Investment-Case.pdf	-	-	-	-	-
Zambia	20% (2016)	Country Presentation made in 2018, by DNRPC (Department of National Registration, Passport and Citizenship)	20%	All registered deaths require a COD, rate assumed	-	-	-
Zimbabwe	-	-			-	-	-

For additional information on the quality of mortality and cause of death data, please see the resources below.

- WHO Analyzing mortality levels and causes-of-death http://www.who.int/healthinfo/anacod/en/
- CRVS Knowledge Gateway Learning Centre: Modules 4 & 5https://crvsgateway.info/Learning-Centre~22

APPENDIX I: PROPOSED HIV-SPECIFIC SHORT CAUSE OF DEATH LIST

Proposed HIV-specific short Cause of Death list, with ICD-10 codes mapped accordingly for reference

1. HIV disease resulting in TB

a. B20.0 HIV disease resulting in mycobacterial infection – HIV disease resulting in tuberculosis

2. HIV disease resulting in cancer

- a. B21.0 HIV disease resulting in Kaposi's sarcoma
- b. B21.1 HIV disease resulting in Burkitt's lymphoma
- c. B21.2 HIV disease resulting in other types of non-Hodgkin lymphoma
- d. B21.3 HIV disease resulting in other malignant neoplasms of lymphoid, haematopoietic and related tissue
- e. B21.7 HIV disease resulting in multiple malignant neoplasms
- f. B21.8 HIV disease resulting in other malignant neoplasms
- g. B21.9 HIV disease resulting in unspecified malignant neoplasms

3. HIV disease resulting in other infectious and parasitic diseases (*if PEPFAR wants, they can narrow this list and push some of these to #4 below)

- a. B20.1 HIV disease resulting in other bacterial infections
- b. B20.2 HIV disease resulting in cytomegaloviral disease
- c. B20.3 HIV disease resulting in other viral infections
- d. B20.4 HIV disease resulting in candidiasis
- e. B20.5 HIV disease resulting in other mycoses
- f. B20.6 HIV disease resulting in Pneumocystis jirovecii pneumonia HIV disease resulting in Pneumocystis carinii pneumonia
- g. B20.7 HIV disease resulting in multiple infections
- h. B20.8 HIV disease resulting in other infectious and parasitic diseases
- i. B20.9 HIV disease resulting in unspecified infectious or parasitic disease HIV disease resulting in infection

4. Other HIV disease, resulting in other diseases or conditions leading to death

- a. B22 HIV disease resulting in other specified diseases (including: encephalopathy, lymphoid interstitial pneumonitis, wasting syndrome, and others)
- B23 HIV disease resulting in other conditions (including: acute HIV infection syndrome, (persistent) generalized lymphadenopathy, haematological and immunological abnormalities, and others)
- c. B24 Unspecified HIV disease

5. Other natural causes

a. Any patient who died from natural causes (including certain cancers and infections, etc.) that were not directly related to HIV disease

6. Non-natural causes

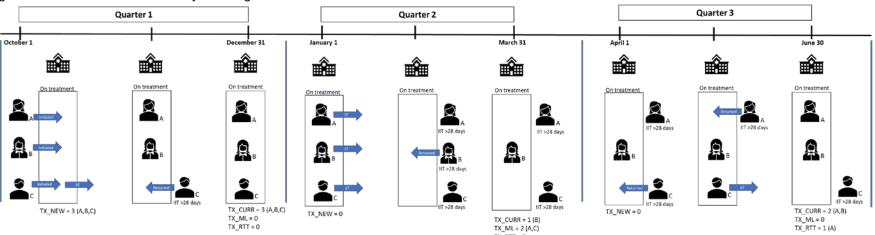
a. Any patient who died from non-natural causes (e.g., trauma, accident, suicide, war, etc.)

7. Unknown cause

a. Patients in whom cause of death was truly not known

APPENDIX J: VISUAL REPRESENTATION OF TX_CURR, TX_ML, TX_NEW, AND TX_RTT

The following visual represents hypothetical scenarios of patients A, B, and C moving in and out of treatment over the course of three quarters. Refer to the indicator reference sheets for TX_CURR, TX_NEW, and TX_RT for the full definition of each indicator and additional guidance. When considering scenarios like the ones below, programs should continuously review data to note patterns of patient initiation and interruption in treatment and adjust programs to meet the needs of newly initiating clients.



Quarter 1: Patient C was newly initiated on treatment. During the reporting period, Patient C did not attend an appointment and had no clinical contact for 28 days after that appointment. Patient C was then contacted and came in for an appointment. At the end of the reporting period, Patient C is on treatment.

- Patient C is counted in TX_CURR because they were on treatment at the end of the reporting period.
- Patient C is not counted in TX_ML because they restarted treatment after >28 days of being off treatment and are on treatment at the end of the reporting period.
- Patient C is not counted in TX_RTT because patients are excluded from TX_RTT in the quarter on which they initiated treatment. A patient cannot be included in TX_NEW and TX_RTT in the same reporting period.

Quarter 2: Patients A, B, and C started the reporting period on treatment, but all did not attend an appointment and had no clinical contact for 28 days after that appointment. Patient B was successfully contacted and came in for an appointment. At the end of the quarter. Patient B is on treatment.

- Patient B is counted in TX_CURR because they are on treatment at the end of the reporting period.
- Patient B is not counted in TX_ML because they are on treatment by the end of the reporting period.
- Patient B is not counted in TX_RTT because they were on treatment at the end of the **previous** reporting period.
- Patients A and C are counted in TX_ML because they started the reporting period on treatment but experienced an interruption in treatment and were not on treatment at the end of the reporting period. Patients A and C are eligible to be counted in TX_RTT in the **next** reporting period if they 1) are successfully re-engaged during the **next** reporting period and 2) are on treatment at the end of the **next** reporting period.

Quarter 3: Patients A and C started the reporting period not on treatment. Patient A was successfully contacted and came in for an appointment. Patient C was contacted and came in for an appointment but experienced an interruption in treatment again during the reporting period. By the end of the reporting period, Patients A and B are on treatment.

- Patients A and B are counted in TX_CURR because they are on treatment at the end of the reporting period.
- Patient A is counted in TX_RTT because they were not on treatment at the end of the previous reporting period, were returned to treatment during the reporting period, and were on treatment at the end of the reporting period.
- Patient C is not counted in TX_ML in this reporting period because Patient C did not start the reporting period on treatment.
 Patient C is not counted in TX_RTT because Patient C did not remain on treatment until the end of the reporting period.

